Physics 224 Spring 2008

Origin and Evolution of the Universe

CMB, Phase Transitions, and Cosmic Defects Lecture 15 - Friday Mar 7

Joel Primack
University of California, Santa Cruz

CMB, Phase Transitions, and Cosmic Defects

Lecture 15 - Friday Mar 7

Outline

Cosmic Microwave Background WMAP 5-year Data and Papers Released Grand Unification of Forces Phase Transitions in the Early Universe Topological Defects: Strings, Monopoles


THE COSMIC SYMPHONY

By Wayne Hu and Martin White


New observations of the cosmic microwave background radiation show that the early universe resounded with harmonious oscillations

Scientific American February 2004

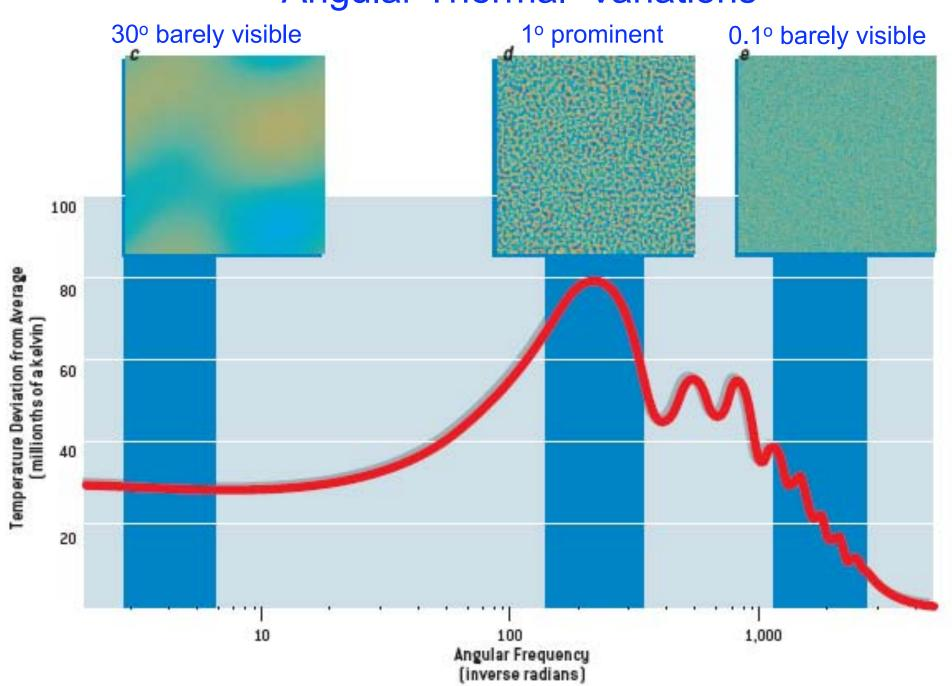
THE POWER SPECTRUM



OBSERVATIONS OF THE CMB provide a map of temperature variations across the whole sky (a). When researchers analyze portions of that map (b), they use band filters to show how the temperature of the radiation varies at different scales. The variations are barely noticeable at large scales corresponding to regions that stretch about 30 degrees across the sky (c) and at small scales corresponding to regions about a tenth of a degree across (e). But the temperature differences are quite distinct for regions about one degree across (d). This first peak in the power spectrum (graph at bottom) reveals the compressions and rarefactions caused by the fundamental wave of the early universe; the subsequent peaks show the effects of the overtones.



Angular Thermal Variations

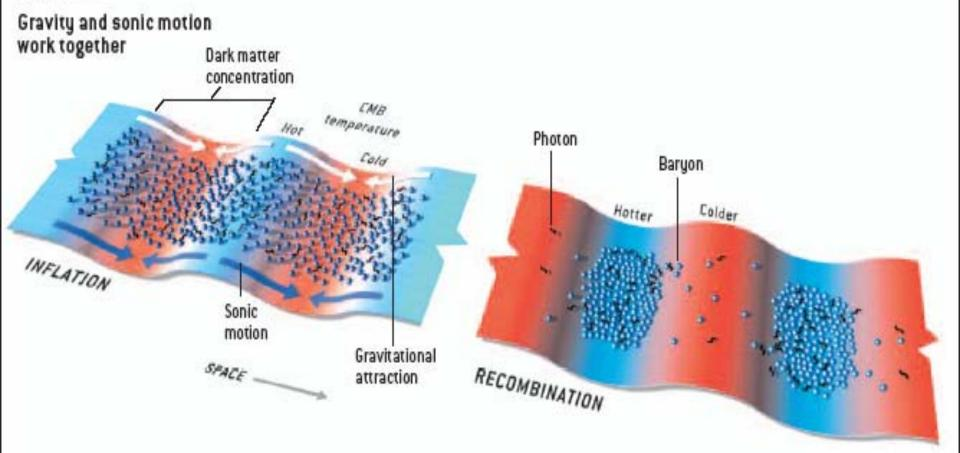


GRAVITATIONAL MODULATION

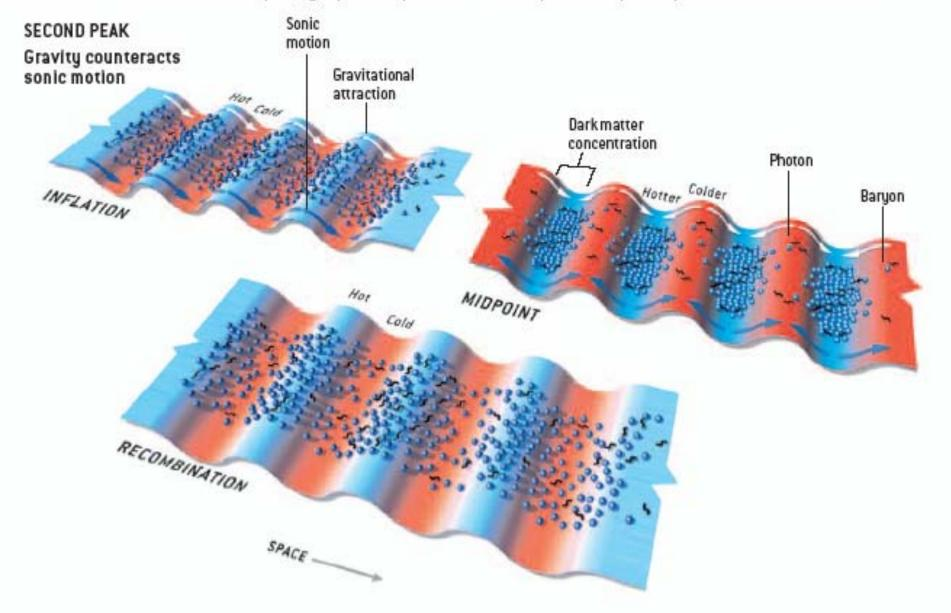
INFLUENCE OF DARK MATTER modulates the acoustic signals in the CMB. After inflation, denser regions of dark matter that have the same scale as the fundamental wave (represented as troughs in this potential-energy diagram) pull in baryons and photons by gravitational attraction. (The troughs are shown in

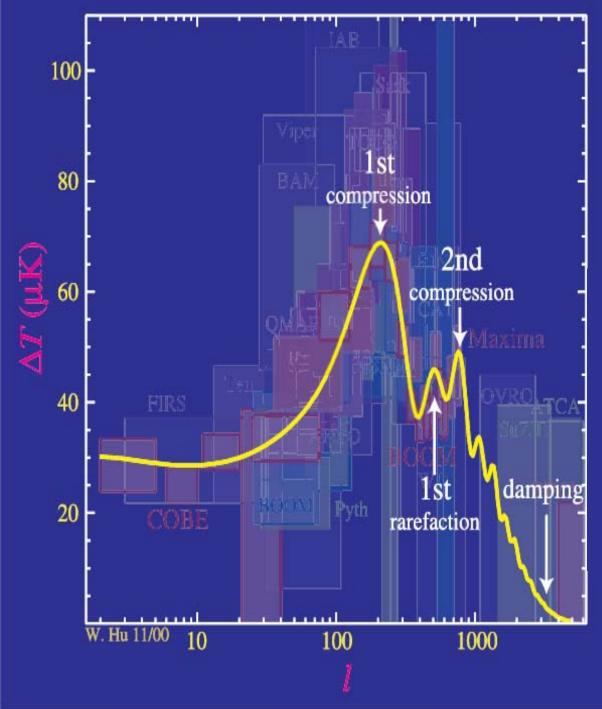
red because gravity also reduces the temperature of any escaping photons.) By the time of recombination, about 380,000 years later, gravity and sonic motion have worked together to raise the radiation temperature in the troughs (blue) and lower the temperature at the peaks (red).

FIRST PEAK



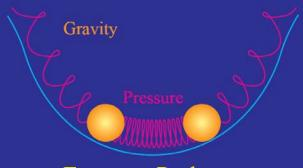
AT SMALLER SCALES, gravity and acoustic pressure sometimes end up at odds. Dark matter clumps corresponding to a secondpeak wave maximize radiation temperature in the troughs long before recombination. After this midpoint, gas pressure pushes baryons and photons out of the troughs (blue arrows) while gravity tries to pull them back in (white arrows). This tug-of-war decreases the temperature differences, which explains why the second peak in the power spectrum is lower than the first.





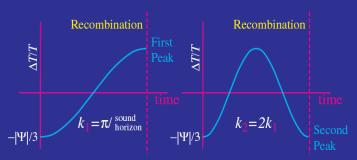
Gravitational Ringing

- Potential wells = inflationary seeds of structure
- Fluid falls into wells, pressure resists: acoustic oscillations



Extrema=Peaks

- First peak = mode that just compresses
- Second peak = mode that compresses then rarefies: twice the wavenumber
- Harmonic peaks: 1:2:3 in wavenumber

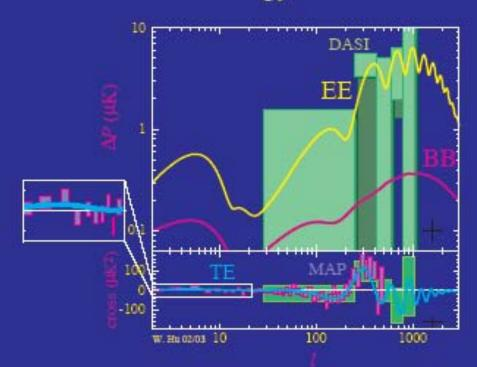


From Wayne Hu's Warner Prize Lecture, AAS meeting Jan 2001

http://background.uchicago.edu/ ~whu/Presentations/warnerprint.pdf

Predictive Power

- Model predicts the precise form of the damping of sound waves:
 observed
- Model predicts that associated with the damping, the CMB becomes polarized: observed
- Model predicts that temperature fluctuations correlated with local structure due to the dark energy: observed



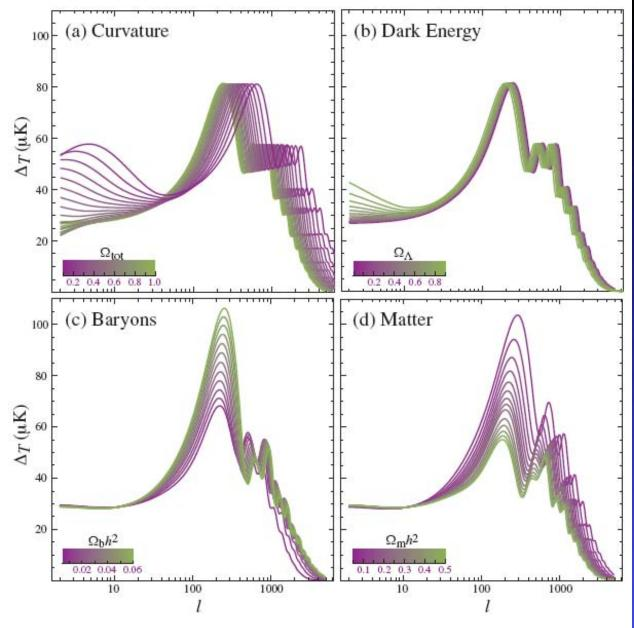


Plate 4: Sensitivity of the acoustic temperature spectrum to four fundamental cosmological parameters (a) the curvature as quantified by $\Omega_{\rm tot}$ (b) the dark energy as quantified by the cosmological constant Ω_{Λ} ($w_{\Lambda}=-1$) (c) the physical baryon density $\Omega_b h^2$ (d) the physical matter density $\Omega_m h^2$, all varied around a fiducial model of $\Omega_{\rm tot}=1$, $\Omega_{\Lambda}=0.65$, $\Omega_b h^2=0.02$, $\Omega_m h^2=0.147$, n=1, $z_{\rm ri}=0$, $E_i=0$.

Annu. Rev. Astron. and Astrophys. 2002
Cosmic Microwave Background
Anisotropies
by Wayne Hu and Scott
Dodelson

For animation of the effects of changes in cosmological parameters on the CMB angular power spectrum and the matter power spectrum, plus links to many CMB websites, see Max Tegmark's website

http://space.mit.edu/home/tegmark/

G. Hinshaw et al.

Five-Year Wilkinson Microwave Anisotropy Probe (WMAP¹) Observations: Data Processing, Sky Maps, & Basic Results

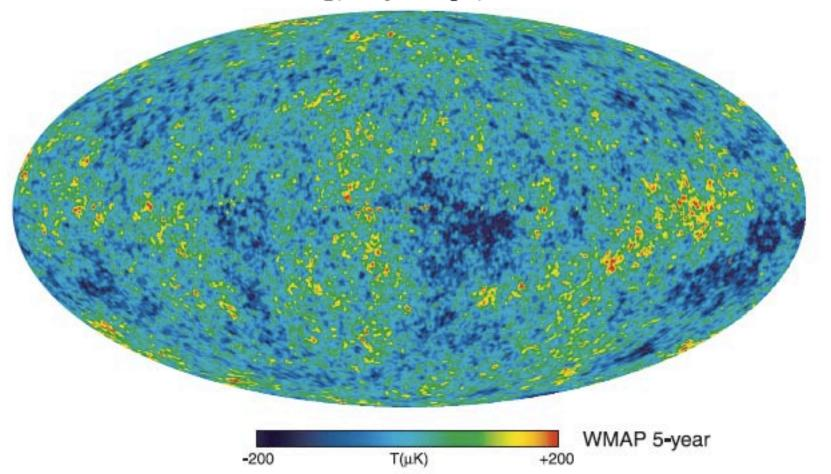
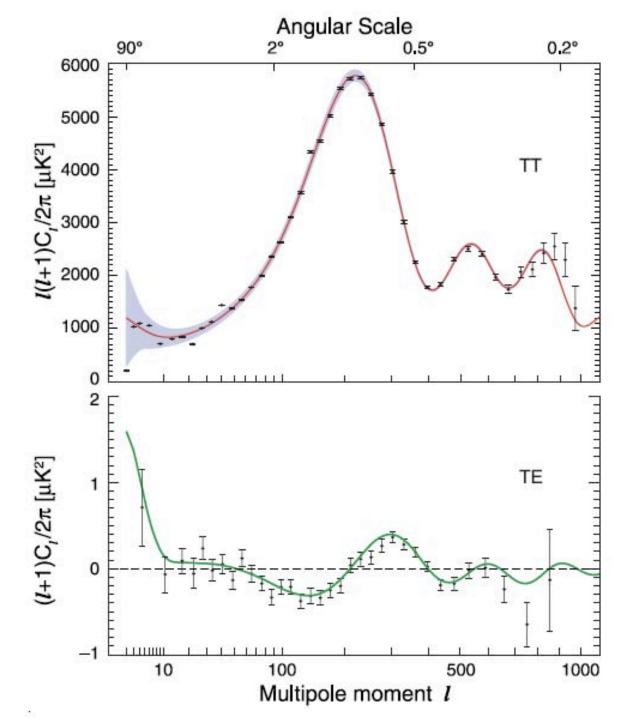


Fig. 12. The foreground-reduced Internal Linear Combination (ILC) map based on the 5 year WMAP data.

Fig. 13. The temperature (TT) and temperaturepolarization correlation (TE) power spectra based on the 5 year WMAP data. The addition of 2 years of data provide more sensitive measurements of the third peak in TT and the high-l TE spectrum, especially the second trough.



Five-Year Wilkinson Microwave Anisotropy Probe (WMAP¹) Observations: G. Hinshaw et al. Data Processing, Sky Maps, & Basic Results

The cosmological implications of the 5 year WMAP data are discussed in detail in Dunkley et al. (2008) and Komatsu et al. (2008). The now-standard cosmological model: a flat universe dominated by vacuum energy and dark matter, seeded by nearly scale-invariant, adiabatic, Gaussian random-phase fluctuations, continues to fit the 5 year data. WMAP has now determined the key parameters of this model to high precision; a summary of the 5 year parameter results is given in Table 6. The most notable improvements are the measurements of the dark matter density, $\Omega_c h^2$, and the amplitude of matter fluctuations today, σ_8 . The former is determined with 6% uncertainty using WMAP data only (Dunkley et al. 2008), and with 3% uncertainty when WMAP data is combined with BAO and SNe constraints (Komatsu et al. 2008). The latter is measured to 5% with WMAP data, and to 3% when combined with other data. The redshift of reionization is $z_{\text{reion}} = 11.0 \pm 1.4$, if the universe were reionized instantaneously. The 2 σ lower limit is $z_{\text{reion}} > 8.2$, and instantaneous reionization at $z_{\text{reion}} = 6$ is rejected at 3.5 σ . The WMAP data continues to favor models with a tilted primordial spectrum, $n_s = 0.963^{+0.014}_{-0.015}$. Dunkley et al. (2008) discuss how the Λ CDM model continues to fit a host of other astronomical data as well.

Moving beyond the standard Λ CDM model, when WMAP data is combined with BAO and SNe observations (Komatsu et al. 2008), we find no evidence for running in the spectral index of scalar fluctuations, $dn_s/d\ln k = -0.032^{+0.021}_{-0.020}$ (68% CL). The new limit on the tensor-to-scalar ratio is r < 0.20 (95% CL), and we obtain tight, simultaneous limits on the (constant) dark energy equation of state and the spatial curvature of the universe: -0.11 < 1 + w < 0.14 (95% CL) and $-0.0175 < \Omega_k < 0.0085$ (95% CL). The angular power spectrum now exhibits the signature of the cosmic neutrino background: the number of relativistic degrees of freedom, expressed in units of the effective number of neutrino species, is found to be $N_{\rm eff} = 4.4 \pm 1.5$ (68% CL), consistent with the standard value of 3.04. Models with $N_{\rm eff} = 0$ are disfavored at >99.5% confidence. A summary of the key cosmological parameter values is given in Table 6, where we provide estimates using WMAP data alone and WMAP data combined with BAO and SNe observations. A complete tabulation of all parameter values for each model and dataset combination we studied is available on LAMBDA.

Description	Symbol	WMAP-only	WMAP + BAO + SN				
Parameters for Standard ΛCDM Model ^a							
Age of universe	t_0	$13.69 \pm 0.13~\mathrm{Gyr}$	$13.73 \pm 0.12~\mathrm{Gyr}$				
Hubble constant	H_0	$71.9^{+2.6}_{-2.7} \text{ km/s/Mpc}$	$70.1 \pm 1.3~\mathrm{km/s/Mpc}$				
Baryon density	Ω_b	0.0441 ± 0.0030	0.0462 ± 0.0015				
Physical baryon density	$\Omega_b h^2$	0.02273 ± 0.00062	0.02265 ± 0.00059				
Dark matter density	Ω_c	0.214 ± 0.027	0.233 ± 0.013				
Physical dark matter density	$\Omega_c h^2$	0.1099 ± 0.0062	0.1143 ± 0.0034				
Dark energy density	Ω_{Λ}	0.742 ± 0.030	0.721 ± 0.015				
Curvature fluctuation amplitude, $k_0 = 0.002 \text{ Mpc}^{-1}$ b	$\Delta^2_{\mathcal{R}}$	$(2.41 \pm 0.11) \times 10^{-9}$	$(2.457^{+0.092}_{-0.093}) \times 10^{-9}$				
Fluctuation amplitude at $8h^{-1}$ Mpc	σ_8	0.796 ± 0.036	0.817 ± 0.026				
$l(l+1)C_{220}^{TT}/2\pi$	C_{220}	$5756 \pm 42~\mu\mathrm{K}^2$	$5748 \pm 41~\mu\mathrm{K}^2$				
Scalar spectral index	n_s	$0.963^{+0.014}_{-0.015}$	$0.960^{+0.014}_{-0.013}$				
Redshift of matter-radiation equality	$z_{ m eq}$	3176^{+151}_{-150}	3280^{+88}_{-89}				
Angular diameter distance to matter-radiation eq.c	$d_A(z_{ m eq})$	$14279^{+186}_{-189} \text{ Mpc}$	$14172^{+141}_{-139} \text{ Mpc}$				
Redshift of decoupling	z_*	1090.51 ± 0.95	$1091.00^{+0.72}_{-0.73}$				
Age at decoupling	t_*	$380081^{+5843}_{-5841} \text{ yr}$	$375938^{+3148}_{-3115} \text{ yr}$				
Angular diameter distance to decoupling c,d	$d_A(z_*)$	$14115^{+188}_{-191} \text{ Mpc}$	$14006^{+142}_{-141} \text{ Mpc}$				
Sound horizon at decoupling d	$r_s(z_*)$	$146.8 \pm 1.8~\mathrm{Mpc}$	$145.6\pm1.2~\mathrm{Mpc}$				
Acoustic scale at decoupling d	$l_A(z_*)$	$302.08^{+0.83}_{-0.84}$	$302.11^{+0.84}_{-0.82}$				
Reionization optical depth	τ	$\boldsymbol{0.087 \pm 0.017}$	0.084 ± 0.016				
Redshift of reionization	$z_{ m reion}$	11.0 ± 1.4	10.8 ± 1.4				
Age at reionization	$t_{ m reion}$	427^{+88}_{-65} Myr	432^{+90}_{-67} Myr				

Parameters for Extended Models ^e

Total density ^f	$\Omega_{ m tot}$	$1.099^{+0.100}_{-0.085}$	1.0052 ± 0.0064
Equation of state g	w	$-1.06^{+0.41}_{-0.42}$	$-0.972^{+0.061}_{-0.060}$
Tensor to scalar ratio, $k_0 = 0.002 \text{ Mpc}^{-1 \text{ b},h}$	r	$< 0.43~(95\%~{\rm CL})$	< 0.20 (95% CL)
Running of spectral index, $k_0 = 0.002 \text{ Mpc}^{-1 \text{ b},i}$	$dn_s/d\ln k$	-0.037 ± 0.028	$-0.032^{+0.021}_{-0.020}$
Neutrino density ^j	$\Omega_{\nu}h^2$	$<0.014~(95\%~{\rm CL})$	$<0.0065~(95\%~{\rm CL})$
Neutrino mass ^j	$\sum m_ u$	$<1.3~\mathrm{eV}~(95\%~\mathrm{CL})$	$< 0.61 \ eV \ (95\% \ CL)$
Number of light neutrino families ^k	$N_{ m eff}$	$> 2.3~(95\%~{\rm CL})$	4.4 ± 1.5

^aThe parameters reported in the first section assume the 6 parameter ΛCDM model, first using WMAP data only (Dunkley et al. 2008), then using WMAP+BAO+SN data (Komatsu et al. 2008).

$${}^{d}l_{A}(z_{*}) \equiv \pi d_{A}(z_{*}) r_{s}(z_{*})^{-1}.$$

^eThe parameters reported in the second section place limits on deviations from the ΛCDM model, first using WMAP data only (Dunkley et al. 2008), then using WMAP+BAO+SN data (Komatsu et al. 2008). A complete listing of all parameter values and uncertainties for each of the extended models studied is available on LAMBDA.

 $^{^{\}mathrm{b}}k = 0.002 \ \mathrm{Mpc^{-1}} \longleftrightarrow l_{\mathrm{eff}} \approx 30.$

^cComoving angular diameter distance.

^fAllows non-zero curvature, $\Omega_k \neq 0$.

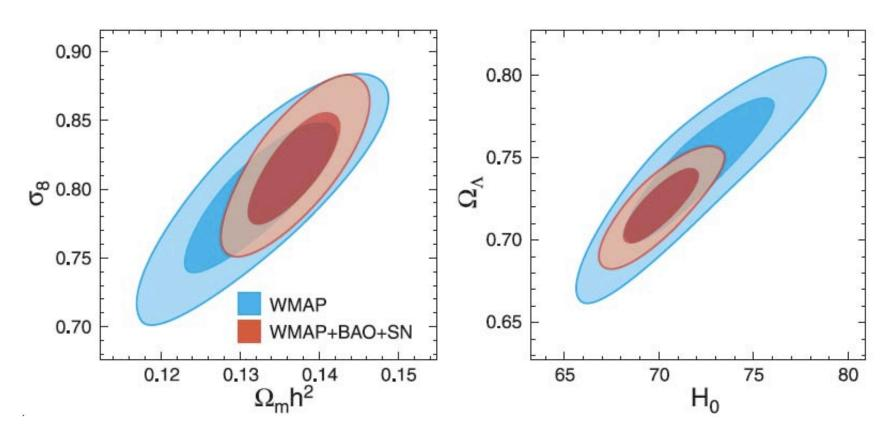
gAllows $w \neq -1$, but assumes w is constant.

^hAllows tensors modes but no running in scalar spectral index.

ⁱAllows running in scalar spectral index but no tensor modes.

^jAllows a massive neutrino component, $\Omega_{\nu} \neq 0$.

^kAllows N_{eff} number of relativistic species. The last column adds the HST prior to the other data sets.



7. CONCLUSION

With 5 years of integration, the WMAP temperature and polarization data have improved significantly. An improved determination of the third acoustic peak has enabled us to reduce the uncertainty in the amplitude of matter fluctuation, parametrized by σ_8 , by a factor of 1.4 from the WMAP 3-year result. The E-mode polarization is now detected at 5 standard deviations (c.f., 3.0 standard deviations for the 3-year data; Page et al. ACDM model (Dunkley et al. 2008). s reionization at serion — o at the 5.55 level. Sveran, the WMAP 5-year data continue to support the simplest, 6-parameter

WMAP 5-year Cosmological Interpretation Komatsu et al. 0.15 WMAP WMAP+BAO+SN -0.5 0.14 24^m 0.13 -1.0 WMAP WMAP+HST 0.12 -1,5 WMAP+BAO WMAP+SN WMAP+BAO+SN 0.11 -2.0 0.94 0.96 0.98 1.00 1.02 1.04 1.06 0.5 0.6 8.0 0.4 0.7 n_s Ω_{Λ} 0.04 BAO from 2dFGRS/ WMAP SDSS-main/SDSS-LRG 1.5 0.02 WMAP+BAO+SN -0.5 0 Σm_v [eV] -0.02 , 1.0 ≥ ₫ -0.04 -0.06 **-1.**5 0.5 WMAP+HST -0.08 WMAP+BAO **WMAP** -0.10 WMAP+SN WMAP+BAO+SN WMAP+BAO+SN -2.0 -0.12 0 60 65 70 75 80 50 55 -1.5 8.0 1.0 -2.0 -0.5 0.6 -1.0H₀ [km/s/Mpc] W σ_8

J. Dunkley, et.al. Five-Year Wilkinson Microwave Anisotropy Probe (WMAP) Observations: Likelihoods and Parameters from WMAP Data Final paragraph of Conclusions:

Considering a range of extended models, we continue to find that the standard Λ CDM model is consistently preferred by the data. The improved measurement of the third peak now requires the existence of light relativistic species, assumed to be neutrinos, at high confidence. The standard scenario has three neutrino species, but the three-year WMAP data could not rule out models with none. The CDM model also continues to succeed in fitting a substantial array of other observations. Certain tensions between other observations and those of WMAP, such as the amplitude of matter fluctuations measured by weak lensing surveys and using the Ly-a forest, and the primordial lithium abundance, have either been resolved with improved understanding of systematics, or show promise of being explained by recent observations. With further WMAP observations we will better probe both the universe at a range of epochs, measuring fluctuation characteristics to probe the initial inflationary process, or other noninflationary scenario, improving measurements of the composition of the universe at the recombination era, and characterizing the reionization process in the universe.

Outline

Cosmic Microwave Background WMAP 5-year Data and Papers Released Grand Unification of Forces Phase Transitions in the Early Universe Topological Defects: Strings, Monopoles

Note: I edited much of the material in the Topological Defects slides from the website http://www.damtp.cam.ac.uk/user/gr/public/cs_top.html

Grand Unification

The basic premise of grand unification is that the known symmetries of the elementary particles result from a larger (and so far unknown) symmetry group G. Whenever a phase transition occurs, part of this symmetry is lost, so the symmetry group changes. This can be represented mathematically as

$$G \rightarrow H \rightarrow ... \rightarrow SU(3) \times SU(2) \times U(1) \rightarrow SU(3) \times U(1)$$
.

Here, each arrow represents a symmetry breaking phase transition where matter changes form and the groups - G, H, SU(3), etc. - represent the different types of matter, specifically the symmetries that the matter exhibits and they are associated with the different fundamental forces of nature.

The liquid phase of water is rotationally symmetric, that is, it looks the same around each point regardless of the direction in which we look. We could represent this large three-dimensional symmetry by the group G (actually SO(3)). The solid form of frozen water, however, is not uniform in all directions; the ice crystal has preferential lattice directions along which the water molecules align. The group describing these different discrete directions H, say, will be smaller than G. Through the process of freezing, therefore, the original symmetry G is broken down to H.

Grand Unified Theory

GUT refers to a theory in physics that unifies the strong interaction and electroweak interaction. Several such theories have been proposed, but none is currently universally accepted. The (future) theory that will also include gravity is termed theory of everything. Some common GUT models are:

- Georgi-Glashow (1974) model -- SU(5)
- SO(10)
- Flipped SU(5) -- SU(5)×U(1)
- Pati-Salam model -- $SU(4) \times SU(2) \times SU(2)$
- E₆

GUT models generically predict the existence of topological defects such as monopoles, cosmic strings, domain walls, and others. None have been observed and their absence is known as the monopole problem in cosmology.

There is still no hard evidence nature is described by a GUT theory. In fact, since the Higgs particle hasn't been discovered yet, it's not even certain if the Standard Model is fully accurate.

Topological Defects

These arise when some n-component scalar field $\phi_i(\mathbf{x}) = 0$ because of topological trapping that occurs as a result of a phase transition in the early universe (as I will explain shortly).

If the ϕ field is complex then n=2, and $\phi_i(\mathbf{x}) = 0$ occurs along a linear locus of points, a **string**, in three dimensional space. This corresponds to a 2-dimensional world-sheet in the 3+1 dimensions of spacetime.

If the ϕ field has three components, then $\phi_i(\mathbf{x}) = 0$ occurs at a point in three dimensional space, a **monopole**. This corresponds to a 1-dimensional world-line in the 3+1 dimensions of spacetime.

If the ϕ field has four components, then $\phi_i(\mathbf{x}) = 0$ occurs at a point in space-time, an **instanton**. A related concept is **texture**.

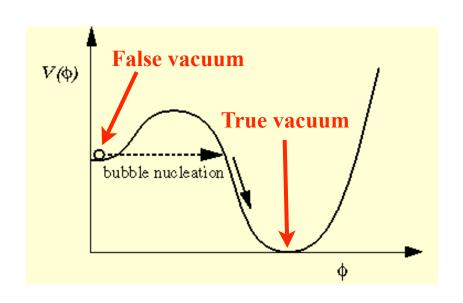
Phase transitions

The cosmological significance of symmetry breaking is due to the fact that symmetries are restored at high temperature (just as it is for liquid water when ice melts). For extremely high temperatures in the early universe, we will even achieve a grand unified state G. Viewed from the moment of creation forward, the universe will pass through a succession of phase transitions at which the strong nuclear force will become differentiated and then the weak nuclear force and electromagnetism.

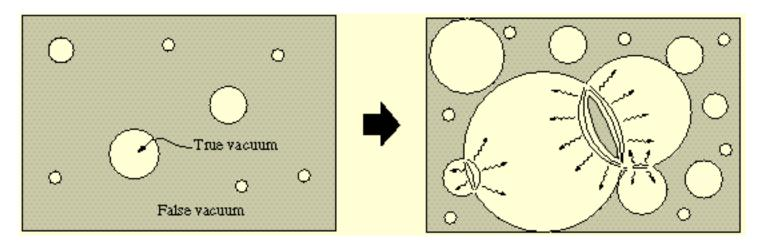
Phase transitions can have a wide variety of important implications including the formation of topological defects -cosmic strings, domain walls, monopoles and textures, or it may even trigger a period of exponential expansion (inflation).

Phase transitions can be either dramatic - first order - or smooth - second order.

During a first-order phase transition, the matter fields get trapped in a 'false vacuum' state from which they can only escape by nucleating bubbles of the new phase, that is, the 'true vacuum' state.



First-order phase transitions (illustrated below) occur through the formation of bubbles of the new phase in the middle of the old phase; these bubbles then expand and collide until the old phase disappears completely and the phase transition is complete.



First-order phase transitions proceed by bubble nucleation. A bubble of the new phase (the true vacuum) forms and then expands until the old phase (the false vacuum) disappears. A useful analogue is boiling water in which bubbles of steam form and expand as they rise to the surface.

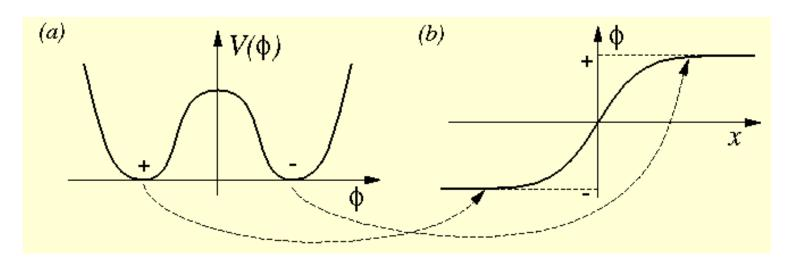
Second-order phase transitions, on the other hand, proceed smoothly. The old phase transforms itself into the new phase in a continuous manner. There is energy (specific heat of vaporization, for example) associated with a first order phase transition.

Either type of phase transition can produce stable configurations called "topological defects."

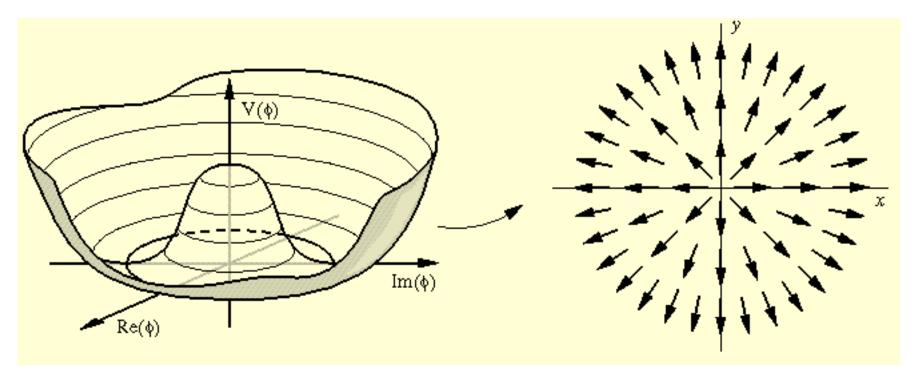
Cosmic Strings & Other Topological Defects

Topological defects are stable configurations that are in the original, symmetric or old phase, but nevertheless for topological reasons they persist after a phase transition to the asymmetric or new phase is completed - because to unwind them would require a great deal of energy. There are a number of possible types of defects, such as domain walls, cosmic strings, monopoles, and textures. The type of defect is determined by the symmetry properties of the matter and the nature of the phase transition.

Domain walls: These are two-dimensional objects that form when a discrete symmetry is broken at a phase transition. A network of domain walls effectively partitions the universe into various 'cells'. Domain walls have some rather peculiar properties. For example, the gravitational field of a domain wall is repulsive rather than attractive.

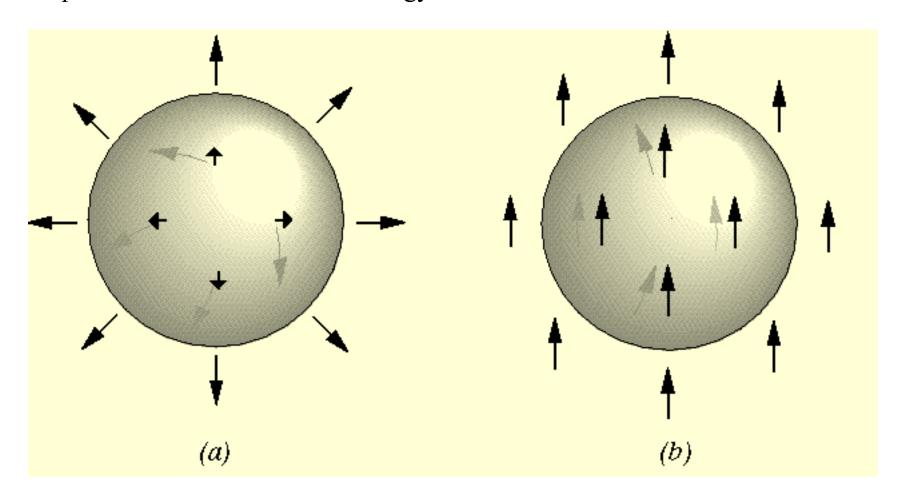


Cosmic strings: These are one-dimensional (that is, line-like) objects which form when an axial or cylindrical symmetry is broken. Strings can be associated with grand unified particle physics models, or they can form at the electroweak scale. They are very thin and may stretch across the visible universe. A typical GUT string has a thickness that is less then a trillion times smaller that the radius of a hydrogen atom, but a 10 km length of one such string would weigh as much as the earth itself!

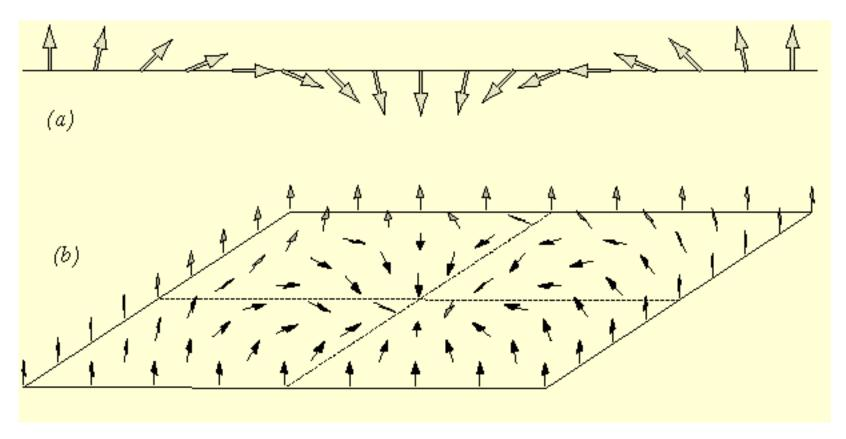


Cosmic strings are associated with models in which the set of minima are not simply-connected, that is, the vacuum manifold has 'holes' in it. The minimum energy states on the left form a circle and the string corresponds to a non-trivial winding around this.

Monopoles: These are zero-dimensional (point-like) objects which form when a spherical symmetry is broken. Monopoles are predicted to be supermassive and carry magnetic charge. The existence of monopoles is an inevitable prediction of grand unified theories (GUTs); why the universe isn't filled with them is one of the puzzles of the standard cosmology.



Textures: These form when larger, more complicated symmetry groups are completely broken. Textures are delocalized topological defects which are unstable to collapse. A speculation that the largest "cold spot" in the WMAP CMB data was caused by cosmic textures was published by Cruz et al. (2007, Science 318, 1612).



Examples of delocalized texture configurations in one and two dimensions.

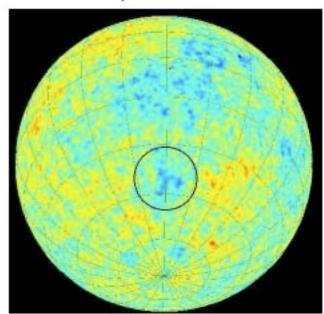
A Cosmic Microwave Background Feature Consistent with a Cosmic Texture

M. Cruz, 1,2 * N. Turok, P. Vielva, E. Martínez-González, M. Hobson SCIENCE VOL 318 7 DECEMBER 2007

The Cosmic Microwave Background provides our most ancient image of the universe and our best tool for studying its early evolution. Theories of high-energy physics predict the formation of various types of topological defects in the very early universe, including cosmic texture, which would generate hot and cold spots in the Cosmic Microwave Background. We show through a Bayesian statistical analysis that the most prominent 5°-radius cold spot observed in all-sky images, which is otherwise hard to explain, is compatible with having being caused by a texture. From this model, we constrain the fundamental symmetry-breaking energy scale to be $\phi_0 \approx 8.7 \times 10^{15}$ gigaelectron volts. If confirmed, this detection of a cosmic defect will probe physics at energies exceeding any conceivable terrestrial experiment.

"The mystery of the WMAP cold spot" by Naselsky et al. arXiv:0712.1118 investigates the cold spot further, and says in its conclusion:

Taking all these investigations together, we believe that the mystery of the WMAP CS directly reflects directly the peculiarities of the low-multipole tail of the CMB signal, rather than a single local (isolated) defect or a manifestation of a globally anisotropic model.



The zone of the CS has been placed at the center of the black circle.

Why do cosmic topological defects form?

If cosmic strings or other topological defects *can* form at a cosmological phase transition then they *will* form. This as first pointed out by Kibble and, in a cosmological context, the defect formation process is known as the **Kibble mechanism**.

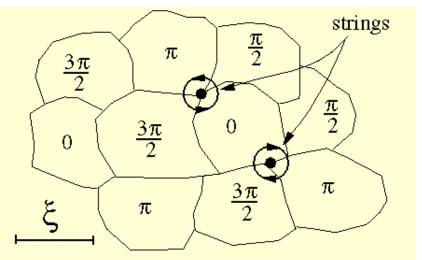
The simple fact is that causal effects in the early universe can only propagate (as at any time) as the speed of light c. This means that at a time t, regions of the universe separated by more than a distance d=ct can know nothing about each other. In a symmetry breaking phase transition, different regions of the universe will choose to fall into different minima in the set of possible states (this set is known to mathematicians as the vacuum manifold). Topological defects are precisely the "boundaries" between these regions with different choices of minima, and their formation is therefore an inevitable consequence of the fact that different regions cannot agree on their choices.

+

For example, in a theory with two minima, plus + and minus -, then neighbouring regions separated by more than ct will tend to fall randomly into the different states (as shown below). Interpolating between these different minima will be a **domain wall**.

Cosmic strings will arise in slightly more complicated theories in which the minimum energy states possess 'holes'. The strings will simply correspond to non-trivial 'windings' around these holes (as illustrated at right).

The Kibble mechanism for the formation of cosmic strings.



Topological defects can provide a unique link to the physics of the very early universe. Furthermore, they can crucially affect the evolution of the universe, so their study is an unavoidable part of any serious attempt to understand the early universe. The **cosmological consequences** very with the type of defect considered. Domain walls and monopoles are cosmologically catastrophic. Any cosmological model in which they form will evolve in a way that contradicts the basic observational facts that we know about the universe. Such models must therefore be ruled out! Cosmic inflation was invented to solve this problem.

Cosmic strings and textures are (possibly) much more benign. Among other things, the were until recently thought to be a possible source of the fluctuations that led to the formation of the large-scale structures we observe today, as well as the anisotropies in the Cosmic Microwave Background. However, the CMB anisotropies have turned out not to agree with the predictions of this theory.

Cosmic String Dynamics and Evolution

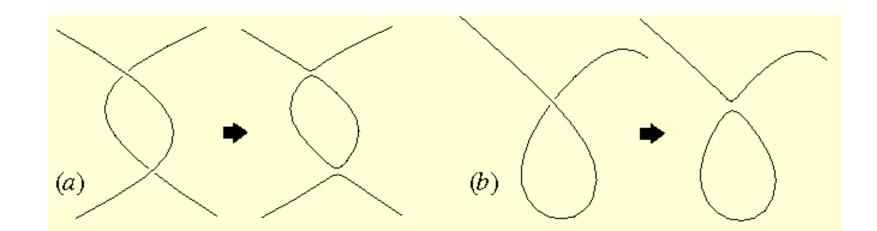
The evolution of cosmic string network is the relatively complicated result of only three rather simple and fundamental processes: cosmological expansion, intercommuting & loop production, and radiation.

Cosmological expansion

The overall expansion of the universe will 'stretch' the strings, just like any other object that is not gravitationally bound. You can easily undertand this through the well-known analogy of the expanding balloon. If you draw a line of the surface of the balloon and then blow it up, you will see that the length of your 'string' will grow at the same rate as the radius of the balloon.

Intercommuting & loop production


Whenever two long strings cross each other, they exchange ends, or 'intercommute' (case (a) in the figure below). In particular, a long string can intercommute with itself, in which case a loop will be produced (this is case (b) below).



Radiation from strings

Both long cosmic strings and small loops will emit radiation. In most cosmological scenarios this will be **gravitational radiation**, but electromagnetic radiation or axions can also be emitted in some cases (for some specific phase transitions).

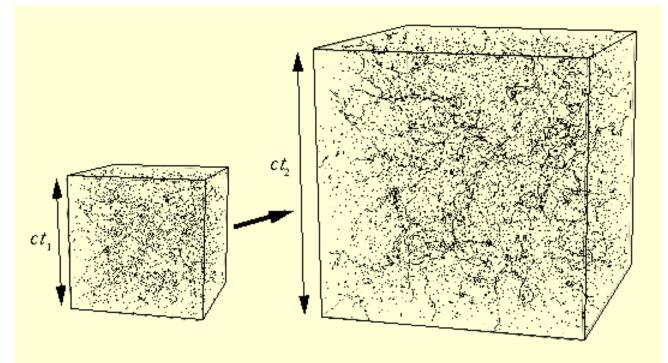
The effect of radiation is much more dramatic for loops, since they lose all their energy this way, and eventually disappear. Here you can see what happens in the case of two interlocked loops. This configuration is unlikely to happen in a cosmological setting, but it is nevertheless quite enlightening. Notice the succession of complicated dynamic processes before the loop finally disappears!



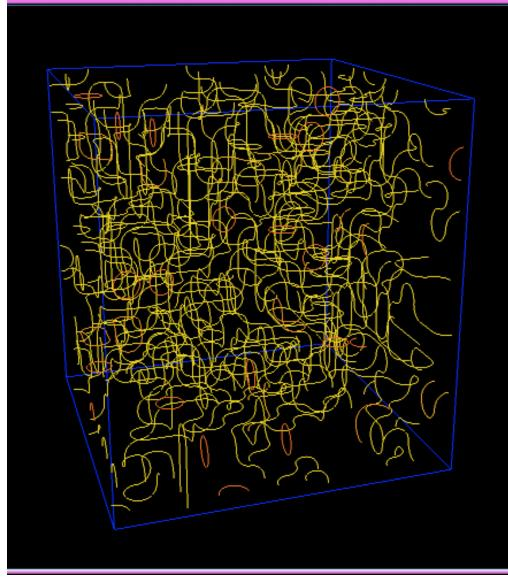
After formation, an initially high density string network begins to chop itself up by producing small loops. These loops oscillate rapidly (relativistically) and decay away into gravitational waves.

The net result is that the strings become more and more dilute with time as the universe expands. From an enormous density at formation, mathematical modelling suggests that today there would only be about 10 long strings stretching across the observed universe, together with about a thousand small loops!

In fact the network dynamics is such that the string density will eventually stabilize at an exactly constant level relative to the rest of the radiation and matter energy density in the universe. Thus the string evolution is described as 'scaling' or scale-invariant, that is, the properties of the network look the same at any particular time *t* if they are scaled (or multiplied) by the change in the time. This is schematically represented below:




Because strings are extremely complex non-linear objects, the only rigorous way to study their evolution and cosmological consequences is to simulate in on the computer. One of the aims of performing numerical simulations of the evolution of cosmic string networks is to subsequently use the resulting information as an input to build (relatively) simpler semianalytic models that reproduce (in an averaged sense) the crucial properties of these objects. One starts by generating an initial "box of stings" containing a configuration of strings such as one would expect to find after a phase transition in the early universe. Then one evolves this initial box, by using the laws of motion of the strings.




In this and all other pictures and movies below long strings are shown in yellow, while small loops have a color code going from yellow to red according to their size (red loops being the smallest).

Why do the two boxes below look different? Because the rate at which the universe is expanding is different.

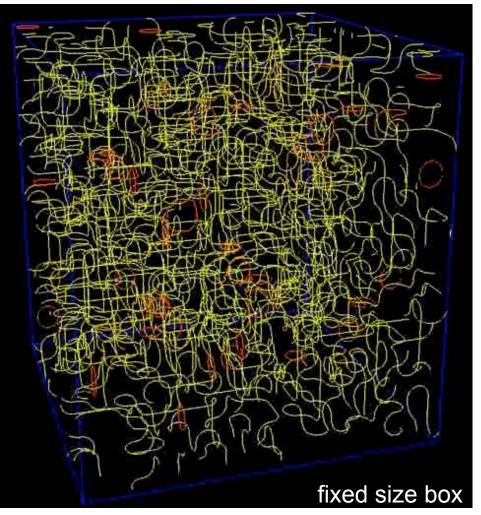



Snapshot of a string network in the radiation era. Note the high density of small loops and the 'wiggliness' of the long strings in the network. The box size is about 2ct. (B. Allen & E. P. Shellard)



Snapshot of a string network in the matter era. Compare with the radiation case at left. Notice the lower density of both long strings and loops, as well as the lower 'wiggliness' of the former. The box size is again about 2ct.

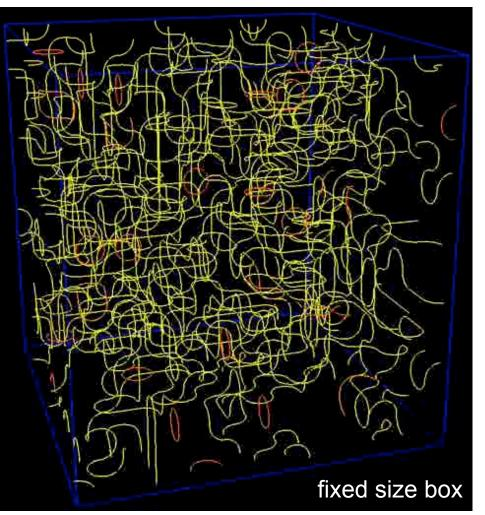
Two movies of the evolution of a cosmic string network in the radiation era. In the movie on the left the box has a fixed size (so you will see fewer and fewer strings as it evolves), while in the one on the right it grows as the comoving horizon. (C. Martins & E. P. Shellard)






Notice that the number of long strings in the box that grows with the horizon remains roughly constant, in agreement with the scaling hypothesis. This is because the additional length in strings is quickly converted into small loops.

Two movies of the evolution of a cosmic string network in the matter era. In the movie on the left the box has a fixed size (so you will see fewer and fewer strings as it evolves), while in the one on the right it grows as the comoving horizon. (C. Martins & E. P. Shellard)





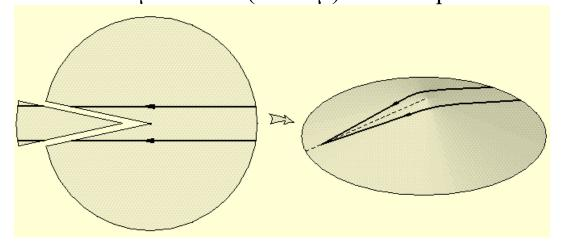
Notice that the number of long strings in the box that grows with the horizon again remains roughly constant, in agreement with the scaling hypothesis. This is because the additional length in strings is quickly converted into small loops.

When strings evolve, scaling from smaller scales to larger ones, they create perturbations in the matter energy density of the universe. Because of their tension, cosmic strings pull straight as they come inside the horizon. Although there is no gravitational force from a static string, such moving cosmic strings produce wakes toward which matter falls, thus serving as seeds for structure formation. For a static string along the z axis of mass μ per unit length, the energy momentum tensor is $T^{\mu\nu} = \mu \operatorname{diag}(1,0,0,-1)\delta(x)\delta(y)$

and the metric is
$$ds^2 = dt^2 - dz^2 - dR^2 - (1 - 4G\mu)^2 R^2 d\varphi^2$$

 $G\mu \approx (M_{GUT}/M_{Pl})^2 \approx 10^{-6}$ is just the magnitude needed for GUT string structure formation. There is an angular defect of $8\pi G\mu = 5.18$ " (10⁶ G μ). This implies

that the geodesic path of light is curved towards a string when light passes by it. Two copies of a galaxy near a cosmic string will appear to observers on the other side of the string.



A. Vilenkin, E. P. S. Shellard, Cosmic Strings and Other Topological Defects (Cambridge U P, 1994)

Cosmic Strings Summary

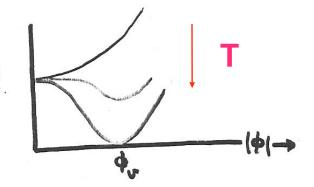
Cosmic strings arise in spontaneously broken (SB) gauge theories

as a consequence of causality in the expanding universe.


As the temperature T falls, a complex scalar field ϕ gets a nonzero expectation value

$$\phi(x) = \phi_v e^{i\theta(x)}$$

The phase θ will inevitably be different in regions separated by distances greater than the horizon size when the SB phase transition occurred.



If θ runs over $0 \rightarrow 2\pi$ as x goes around a loop in space, the loop encloses a string.



Fitting CMB data with cosmic strings and inflation, by Neil Bevis, Mark Hindmarsh, Martin Kunz, and Jon Urrestilla 2008 PRL100.021301

Introduction.— The inflationary paradigm is successful in providing a match to measurements of the cosmic microwave background (CMB) radiation, and it appears that any successful theory of high energy physics must be able to incorporate inflation. While ad hoc singlefield inflation can provide a match to the data, more theoretically motivated models commonly predict the existence of cosmic strings [1]. These strings are prevalent in supersymmetric D- and F-term hybrid inflation models (see eg. [2]) and occur frequently in grand-unified theories (GUTs) [3]. String theory can also yield strings of cosmic extent [4]. Hence the observational consequences of cosmic strings are important, including their sourcing of additional anisotropies in the CMB radiation. In this letter we present a multiparameter fit to CMB data for models incorporating cosmic strings. It is the first such analysis to use simulations of a fully dynamical network of local cosmic strings, and the first to incorporate their microphysics with a field theory [5, 6]. It yields conclusions which differ in significant detail from previous analyses based upon simplified models: we find that the CMB data [7] moderately favor a 10% contribution from strings to the temperature **power spectrum** measured at multipole $\ell = 10$ with a corresponding spectral index of primordial scalar perturbations $n_s \approx 1$. There are also important implications for models of inflation with blue power spectra ($n_s > 1$). These are disfavored by CMB data under the concordance model (power-law CDM which gives $n_s = 0.951 + 0.015 - 0.019$ [8]) and previous work seemed to show that this remains largely the case even if cosmic strings are allowed [9]). However with our more complete CMB calculations, we find that the CMB puts no pressure on such models if they produce cosmic strings. Our conclusions are slightly modified when additional non-CMB data are included, with the preference for strings then reduced.

GUT Monopoles

A simple SO(3) GUT illustrates how nonsingular monopoles arise. The Lagragian

is

$$\mathcal{L} = \frac{1}{2} D_{\mu} \Phi^{a} D^{\mu} \Phi^{a} - \frac{1}{4} F^{a}_{\mu\nu} F^{a\mu\nu} - \frac{1}{8} \lambda (\Phi^{a} \Phi^{a} - \sigma^{2})^{2},$$

$$F^{a}_{\mu\nu} = \partial_{\mu} A^{a}_{\nu} - \partial_{\nu} A^{a}_{\mu} - e \varepsilon_{abc} A^{b}_{\mu} A^{c}_{\nu},$$

$$D_{\mu} \Phi^{a} = \partial_{\mu} \Phi^{a} - e \varepsilon_{abc} A^{b}_{\mu} \Phi^{c}.$$

The masses of the resulting charged vector and Higgs bosons after spontaneous symmetry breaking are $M_V^2 = e^2 \sigma^2,$

 $M_S^2 = \lambda \sigma^2$.

If the Higgs field Φ^a happens to rotate about a sphere in SO(3) space as one moves around a sphere about any particular point in **x**-space, then it must vanish at the particular point. Remarkably, if we identify the massless vector field as the photon, this configuration corresponds to a nonsingular magnetic monopole, as was independently discovered by 'tHooft and Polyakov. The monopole has magnetic charge twice the minimum Dirac value, $g = 2\pi/e = (4\pi/e^2)(e/2) \approx 67.5$ e. The singular magnetic field is cut off at scale σ , and as a result the GUT monopole has mass $M_{\text{monopole}} \approx M_{\text{V}}/\alpha \approx M_{\text{GUT}}/\alpha \approx 10^{18} \text{ GeV}$.

GUT Monopole Problem

The Kibble mechanism produces ~ one GUT monopole per horizon volume when the GUT phase transition occurs. These GUT monopoles have a number density over entropy

$$n_{\rm M}/s \sim 10^2 (T_{\rm GUT}/M_{\rm Pl})^3 \sim 10^{-13}$$

(compared to $n_B/s \sim 10^{-9}$ for baryons) Their annihilation is inefficient since they are so massive, and as a result they are about as abundant as gold atoms but 10^{16} times more massive, so they "overclose" the universe. This catastrophe must be avoided! This was Alan Guth's initial motivation for inventing cosmic inflation.

Motivations for Inflation

DRODLEM COLVED

FROBLEM SOLVED	
Homogeneity, Isotropy, Uniform T	
Expansion and gravity balance	

"Dragons" Monopoles, doman walls,...banished

Horizon

Flatness/Age

Structure Small fluctuations to evolve into galaxies, clusters, voids

Cosmological constant $\Lambda > 0 \Rightarrow$ space repels space, so the more space the more repulsion, \Rightarrow de Sitter exponential expansion $a \propto e^{\sqrt{\Lambda}t}$.

Inflation is exponentially accelerating expansion caused by effective cosmological constant ("false vacuum" energy) associated with hypothetical scalar field ("inflaton").

		Forces of Nature	\mathbf{Spin}
Known	ſ	Gravity	2
	Strong, weak, and electromagnetic	1	
Goal of LHC	`	Mass (Higgs Boson)	0
Early universe		Inflation (Inflaton)	0

Inflation lasting only $\sim 10^{-32}$ s suffices to solve all the problems listed above. Universe must then convert to ordinary expansion through conversion of false to true vacuum ("re-"heating).