

Contents lists available at ScienceDirect

# **Annals of Physics**

journal homepage: www.elsevier.com/locate/aop



# Dielectric response of electrons with strong local correlations and long-ranged Coulomb interactions



B. Sriram Shastry\*, Michael Arciniaga

Physics Department, University of California, Santa Cruz, CA, 95064, United States of America

#### ARTICLE INFO

Article history: Received 15 January 2022 Accepted 10 May 2022 Available online 18 May 2022

Keywords: t-J model Strong correlations Dielectric constant Charge susceptibility

### ABSTRACT

Motivated by recent experiments, we append long ranged Coulomb interactions to dominant strong local correlations and study the resulting  $t-I-V_C$  model for the 2-dimensional cuprate materials. This model includes the effect of short ranged Hubbard-Gutzwiller-Kanamori type correlations and long ranged Coulomb interactions on tight binding electrons. We calculate the  $\{\vec{q}, \omega\}$  dependent charge density fluctuations in this model using the extremely correlated Fermi liquid theory characterized by quasiparticles with very small weight Z. We develop a novel set of formulae to represent the dynamical charge susceptibility and the dielectric function, using a version of the charge-current continuity equation for a band system, valid for arbitrary  $\vec{q}$ . Combining these ingredients, we present results for the irreducible dynamical charge susceptibility  $\widetilde{\chi}_{\rho\rho}(\vec{q},\omega)$ , (longitudinal) dielectric function  $\varepsilon(\vec{q}, \omega)$ , current susceptibility  $\widetilde{\chi}_{IJ}(\vec{q}, \omega)$ , conductivity  $\sigma(\vec{q},\omega)$ , and the plasma frequency for any  $\vec{q}$ . We also present calculations for the first moment of the structure function and discuss a characteristic energy scale  $\Omega_p(\vec{q})$  which locates a peak in Im  $\widetilde{\chi}_{\rho\rho}(\vec{q},\omega)$ .

© 2022 The Author(s). Published by Elsevier Inc. This is an open access article under the CC BY-NC-ND license (http://creativecommons.org/licenses/by-nc-nd/4.0/).

#### 1. Introduction

The role of strong local correlations and their interplay with long ranged Coulomb interactions, is an important problem in condensed matter physics. In the context of the metal insulator

E-mail address: sriram@physics.ucsc.edu (B.S. Shastry).

<sup>\*</sup> Corresponding author.

(Mott–Hubbard) transition of a Hubbard–Gutzwiller–Kanamori type model of strong correlations with added long ranged Coulomb interactions, early work [1–3] emphasized that this combination of the two types of interactions, quite generally leads to a metal with poor screening. These works noted that strong local correlations enhance the effective mass of electrons near a Mott transition, with  $m^*/m\sim 1/(1-U/U_c)$  at half filling n=1 with  $U\gg t$  [4] and  $U_c$  is the putative critical interaction strength discussed in [2]. Closer to the considerations of this paper, away from n=1 a reduction of the compressibility ( $\chi_{comp}=\frac{V}{N^2}\frac{dN}{d\mu}$  Eq. (E.5)) occurs for  $U\gg t$  in the Gutzwiller theory [2,3]. As emphasized by Vollhardt [3], an enhancement of effective mass  $m^*/m\sim\frac{1}{(1-n)}$ , is offset by an even greater enhancement of an appropriate Landau Fermi liquid parameter. These combine to give a net suppression of compressibility. In turn this suppresses the screening constant  $q_s$ , which is related to the compressibility by a sum-rule [5] (see Eqs. (E.3)–(E.5)):

$$q_s^2 = \frac{4\pi \, q_e^2}{a_o^3 N_s} \frac{dN}{d\mu} \to 0. \tag{1}$$

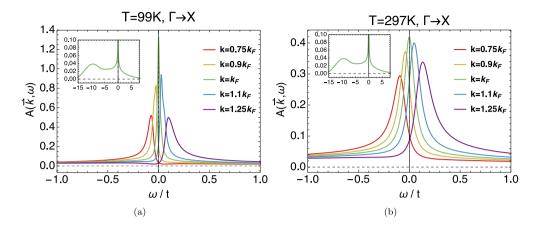
The screening length defined through  $\lambda_s = 2\pi/q_s$  increases, and hence the metal has progressively poorer screening properties as we move close to the insulator. More recent theoretical work [6,7] has focussed on the dynamical aspects of screening, within the program of unifying band structure methods with dynamically screened Coulomb interaction and short ranged correlations. The latter are usually treated within the dynamical mean field theory [6,7].

An immediate motivation for the present work comes from a set of experiments using the recently developed tool of momentum resolved electron energy loss spectroscopy (M-EELS) [8–11]. This technique gives a direct readout of the structure function  $S(\vec{q}, \omega)$  or equivalently the dielectric function  $\varepsilon(\vec{q}, \omega)$ , for a broad range of momentum transfer  $\vec{q}$  and energy transfer  $\omega$ . The initial application of this technique has provided high resolution data on the structure function for the archetypical strongly correlated cuprate superconducting material  $Bi_{2.5}Sr_{1.9}CaCu_2O_{8+x}$  (BSSCO), for two samples with  $T_c = 91$ K and  $T_c = 50$ K respectively. In the normal state, the data looks very different from what one might expect for a conventional weakly correlated Fermi liquid, e.g., one describable by the random-phase approximation (RPA). Sharp features arising from long lived quasiparticles in that theory are rounded off to broad peaks, and the spectrum has surprisingly long frequency tails. Understanding the data seems to require reducing the quasiparticle domination in charge response functions, as argued in Refs. [12,13].

In this work we extend the extremely correlated Fermi liquid theory (ECFL) [14], by adding the long ranged component of the Coulomb interaction. We thus calculate the charge dynamics of the t-J- $V_C$  model Eq. (2), which is a generalization of the t-J model obtained by adding to it a long-ranged Coulomb interaction  $V_C$ . For this model we calculate the  $\{\vec{q}, \omega\}$  dependent dielectric function  $\mathcal{E}\{\vec{q}, \omega\}$  and the charge and current susceptibilities.

The ECFL theory was developed to describe the very large U Hubbard model, or equivalently the short ranged t-J interaction [14]. It therefore deals with the propagation and interaction of Gutzwiller projected electrons, obeying non-canonical anticommutators Eq. (8), within a tight binding model. The ECFL theory is characterized by a small but non-zero quasiparticle weight  $Z \ll 1$  [14], and is therefore suitable for describing the above experiments. This generalized ECFL calculation provides a microscopic theory of charge fluctuations in a metal, with fragile quasiparticles. In Fig. 1 the resulting single electron spectral function from ECFL in two dimensions is displayed with typical values of the model parameters. The role of strong correlations in suppressing the quasiparticle weight from the free electron value, i.e.  $Z_{k_F} \ll 1$  is seen here. The closely related momentum distribution function in Fig. 2 illustrates this suppression, through the reduced (Migdal) discontinuity at  $k_F$ . The suppression of the compressibility in Refs. [2,3] mentioned above, is also obtained in the ECFL theory, as illustrated in Fig. 3. The ECFL theory gives a set of results for the wave vector dependent static susceptibility, the first frequency moment of the structure function, and the plasma dispersion Figs. 4–6.

The theory of the interacting 2-d electron system presented here differs significantly from established theories designed in the contexts of semiconductor inversion layers, surfaces of metals and more recently for graphene [16–19]. In the current study, the dominant interaction is the short ranged Coulomb repulsion on the scale of a single atom, i.e., the Gutzwiller-Hubbard correlation.



**Fig. 1.** The (single) electronic spectral functions for the ECFL Green's function at two temperatures: (a) T=99 K and (b) T=297 K at n=0.85, computed from system sizes  $N_\omega=2^{14}$ ,  $L_x\times L_y=64\times64$ . The insets show the spectral function at  $k_F$  against  $\omega/t$ , over a wide energy scale. The Fermi wave vector is  $k_Fa_0=1.36$ , and the quasiparticle weight at the Fermi wave vector  $Z_{k_F}$  (abbreviated as Z) is very small compared to unity: Z=0.06, 0.09 for Z=99 K and Z=297 K respectively. The reduced quasiparticle weight is also reflected in a small (Migdal) jump in the momentum distribution function Fig. 2. The insets show that the small area under the quasiparticle peak at  $\omega\sim0$ , (due to a tiny Z), is compensated by broad features at very high excitation energies Z=20 Tot. In evaluating the spectral functions, an implicit energy smearing of Z=200 (Z=200) (Z

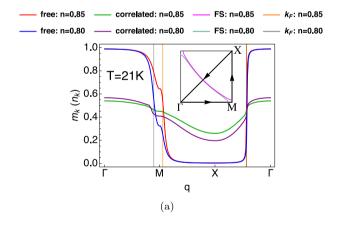


Fig. 2. The momentum distribution function  $m_k$  for correlated electrons  $m_k = \langle \widetilde{C}_k^{\dagger}, \widetilde{C}_{k\uparrow} \rangle$  found from Eq. (A.12) in purple (n=0.80) and green (n=0.85) over the Brillouin zone. For comparison the analogous function  $n_k$  for the uncorrelated Fermi gas in blue (n=0.80) and red (n=0.85). The Fermi momentum is indicated by the vertical dashed lines in orange (n=0.85) and grey (n=0.80). The inset shows the location of the noninteracting Fermi surface for the two densities. The system size used in the computation is  $N_{\omega} = 2^{14}$ ,  $L_x \times L_y = 64 \times 64$ . Here we used t=0.45, J=0.17 eV, t'=-0.2t and T=21K. The theory satisfies the Luttinger–Ward theorem and hence the Fermi surface (FS) is unshifted by interactions. The wave vector q traverses the octant of the Brillouin Zone, with corners  $\Gamma=(0,0)$ ,  $M=(\pi,0)$ , and  $X=(\pi,\pi)$  and the green lines locate the non-interacting Fermi surface. We note that the Fermi surface crossing of the interacting theory is missing in the  $\Gamma\to M$  direction, it is roughly visible in the  $M\to X$  direction and most clearly seen in the  $X\to \Gamma$  direction. A sharp reduction of the quasiparticle weight  $Z_{k_F}$ , which equals the discontinuity in  $m_{k_F}$  at T=0 by Migdal's theorem, is evident from the flattening of the correlated distribution  $m_k$  in this figure. (For interpretation of the references to color in this figure legend, the reader is referred to the web version of this article.)

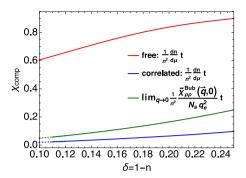
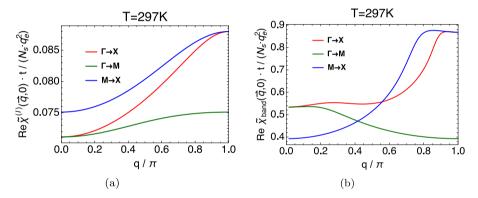


Fig. 3. The compressibility Eq. (E.5) at T=297K versus doping  $\delta=1-n$ , where blue curve is the correlated case and red curve is the uncorrelated case. In the correlated case  $\frac{dn}{d\mu}$  is found numerically from the computed  $\mu(n)$  for  $\delta \geq 0.11$ . Correlations are seen to suppress the compressibility as  $\delta$  decreases towards the insulating limit. The green curve is calculated numerically from the static uniform limit of the susceptibility  $\frac{1}{q_c^2N_c}\lim_{\eta \to 0}\widetilde{\chi}_{\rho\rho}^{Bub}(\bar{q},0)$  (Eq. (64)). If an exact calculation, going beyond the bubble approximation was possible, the corresponding green and blue curves would coincide. (For interpretation of the references to color in this figure legend, the reader is referred to the web version of this article.)



**Fig. 4.** (a) The wave vector dependence of (a) the ECFL static susceptibility  $\widetilde{\chi}^{(l)}(\vec{q},0)$  (Eq. (74)), for different paths in the BZ and (b) the (noninteracting) band structure case (Eq. (45)). The density n=0.85 and q is the relevant component of  $\vec{q}$  connecting the (high symmetry) points  $\Gamma=(0,0), X=(\pi,\pi), M=(\pi,0)$  in the 2-d square lattice BZ. Correlations are seen to suppress the magnitudes of the susceptibilities. The relative locations of the three curves for the correlated system undergoes a surprising reshuffle relative to the band susceptibilities.

If one starts from weakly-interacting electrons within a perturbative scheme, it is very difficult to build in the strong local correlations, since the perturbation parameter is the largest energy scale! We start instead with non-canonical Gutzwiller projected electrons  $\widetilde{C}_{i\sigma}$  Eqs. (2), (8), and then introduce long ranged Coulomb interactions, giving the t-J-V-C model. In this treatment the physics of the Mott–Hubbard insulator at half filling is obtained naturally, in view of the inbuilt Gutzwiller projection.

### 1.1. Highlights of new formulas

The calculations on this t-J-V-C model use the *extremely correlated Fermi liquid* (ECFL) theory [14] for the t-J model. The highly correlated single electron Green's function of this theory  $\mathcal{G}(\vec{k},\omega)$  is computed using a systematic expansion in a parameter  $\lambda \in [0, 1]$ , explained below in Section 2.1. We use the results reported in our recent work to  $\mathcal{O}(\lambda^2)$  [15,20,21], in 2-d.

This theory produces an electron liquid with a very small, but non-zero quasiparticle weight at the Fermi momentum  $Z_{k_F}$ - often abbreviated in this paper as Z. It therefore has a fair a-priori possibility of reproducing the broad backgrounds seen in experiments. We also note that the ECFL theory provides a quantitative set of results for resistivity of cuprates for the single layer compounds [22] in fair agreement with a large body of data. It also provides a set of results for the inelastic non-resonant Raman scattering in different channels for the t-J model from the fluctuations of the kinetic energy components [23], that give a fair account of Raman scattering experiments [24,25].

In order to calculate the fluctuations of the charge density, one needs information beyond that contained in  $\mathcal{G}(\vec{k},\omega)$ . We require the two particle response rather than the single particle Green's functions. Generalizing the ECFL calculations in that direction is a non-trivial task. Therefore we are obliged to make approximations using the correlated single particle Green's functions.

This work extends the general formalism in two important directions described in the next paragraph. These extensions enable the formulation of suitable approximations using the available Green's functions  $\mathcal{G}(\vec{k},\omega)$ . We describe these two extensions, and record their location in this paper. Some readers might find these extensions of potential use in problems other than the one considered here. Other readers interested in the concrete applications made here, can use this roadmap to skip certain sections and appendices.

The first formal result is Eqs. (51), (55). This formula is valid for any density response function that admits a high frequency moment expansion in powers of  $\omega^2$  Eqs. (F.4), (F.8). It expresses the  $\{\vec{q},\omega\}$  dependent irreducible susceptibility in terms of (i) its static limit, (ii) the leading high frequency moment and (iii) the complex self energy  $\Psi(\vec{q},\omega)$  for this object. This self energy  $\Psi(\vec{q},\omega)$  has not been discussed in literature, as far as we are aware. It is obtained following a Luttinger type analysis of the susceptibility [26], by reorganizing the moment expansion formulas.

The next formal result is the derivation of an important pair of alternate formulas Eqs. (33), (44) for the dielectric function valid for all  $\vec{q}$ ,  $\omega$ . While Eq. (33) is a familiar expression in terms of the density operator, Eq. (44) is new and involves the W operator, which is the divergence of the lattice current operator as seen in Eqs. (10), (11). These formulas are modeled after analogous formulas due to Nozières in Ref. [5], valid for the (continuum) homogeneous electron gas. In the latter context, Nozières uses diagrammatic perturbation theory and regroups terms so that the conservation of charge is reflected in the relationship between appropriate correlation functions — thus finally leading to his twin formulas.

The two alternate formulas Eqs. (30), (29) for the *inverse* dielectric constant are relatively more straightforward, and follow from the continuity equation. These involve the reducible correlation functions  $\chi_{\rho\rho}$ , and provide the starting point for obtaining the Nozières type formulas, which are analogous relations for the *irreducible* susceptibility  $\widetilde{\chi}_{\rho\rho}$ . The connection between the reducible i.e.  $\chi_{\rho\rho}$ , and irreducible i.e.  $\widetilde{\chi}_{\rho\rho}$  susceptibilities is straightforward when the electrons are canonical. The relationship is expressed using Feynman diagrams, which encode perturbation theory compactly and elegantly, as shown in text books [5,27]. However for the t-J-V<sub>C</sub> model, we are dealing with non-canonical electrons, and hence the identification and extraction of irreducible pieces needs to be accomplished without the use of vertex functions, or of manipulating sums of Feynman diagrams. The needed analysis is carried out in Section 4. The method employed by us decomposes the charge source, i.e. an auxiliary external potential used to generate the Greens functions into a part containing a Hartree type term from the remainder as described in Section 4 and Appendices C and D. As stated, this leads to the final formulas Eqs. (33), (44), with a central result being the identity Eq. (40), relating the (irreducible) charge and W-type correlations functions. The W-type response functions involve the W-type vertex Eqs. (11), (10), these contain the full set of hopping parameters in the tight binding model, and crucially for our purposes, enable us to address the  $\vec{q}$ ,  $\omega$  dependence of the charge response over the *entire* Brillouin zone (BZ). It is also evident that by taking the long wavelength limit  $\lim_{n\to 0}$ , we recover the homogeneous electron gas relations originally written by Nozières [5]

Combining the formal expressions Eqs. (51), (55) for the charge and W-type susceptibilities with the twin Nozières type relations Eqs. (33), (44) enables us to make useful approximations for the charge response. We use the ECFL single particle Green's functions  $\mathcal{G}$  to perform the explicit

calculations, and thereby obtain two independent bubble susceptibilities Eqs. (64), (65). These are the basic computations from ECFL. Using them in Eqs. (67), (68), we get two alternate estimates of the irreducible charge susceptibility  $\widetilde{\chi}_{\rho\rho}(\vec{q},\omega)$ , and there from the dielectric constant by using Eq. (33). If we were to use exact (instead of bubble) susceptibilities, these two results would coincide, by virtue of the exact result Eq. (40). Since the approximations for the bubble calculations are not exact, these two estimates differ from each other in general. In fact these provide two complementary approximations, valid in different regimes  $\omega \to 0$  and  $|\omega| \gg t$  (t is the hopping parameter). We then combine expressions Eqs. (51), (55), guided by considerations of validity at low and high  $\omega$  as summarized in Appendix F and Appendix E. We finally arrive at alternate approximations Eqs. (74), (75). These two approximations are overall similar in most features. They only differ at very small  $\vec{q}$ ,  $\omega$  where quasiparticle excitations that are missing in Eq. (74), but are present in Eq. (75), cause some differences. Another novel result presented here is the identification of an important characteristic energy scale  $\Omega_p(\vec{q})$ . This scale locates a peak in Im  $\widetilde{\chi}_{\rho\rho}(\vec{q},\omega)$  Eqs. (57), (61), and is also expressible as a specific moment of the Im  $\widetilde{\chi}_{\rho\rho}(\vec{q},\omega)$  in Eq. (86) and equation in [28]. We present results for this scale and show that it is quite low at small  $\vec{q}$ .

### 1.2. The plan of the paper

We define the t-J- $V_C$  model below in Section 2, and summarize the method used to calculate the charge response. The calculation uses the ECFL theory to calculate the electron Green's function  $\mathcal{G}$  to a certain approximation (termed as  $\mathcal{O}(\lambda^2)$ ), which has been described in detail in our recent publications [15,20,21]. To make this work self contained, we summarize the scheme and the equations used to compute  $\mathcal{G}$  in Appendix A.

In Appendix B we recall the formal definitions of the susceptibility and the structure function for describing the charge response. Section 3 summarizes the definitions of charge  $\chi_{\rho\rho}$  and "current-type" susceptibilities  $\chi_{WW}$ , and their cross susceptibilities  $\chi_{\rho W}$ ,  $\chi_{W\rho}$ , for electrons in a narrow band, and their mutual relationship from the conservation law of charge.

In Appendix C we define the electronic Green's function g, its equation of motion generated conveniently by external potentials, which include a charge and a current source, and express the susceptibilities in terms of variational derivatives of the Green's functions, with respect to the external potentials.

Instead we present the necessary formal results here, directly using the susceptibilities. The strategy used is to redefine the external potential by absorbing a Hartree type term into it, as described in Appendix D.

We define in Appendix D the irreducible susceptibilities  $\widetilde{\chi}_{\mu\nu}$  in terms of the reducible ones. The irreducible susceptibilities are calculated by taking functional derivatives of the Green's function  $\mathcal{G}$ . The details of the formalism are provided in Appendix D. The dielectric function satisfies a *linear* relationship Eq. (33) with it, in contrast to the non-linear relation with the reducible susceptibility Eq. (30). In Appendix D we show that the conservation laws connect the screened, or irreducible susceptibilities with results that parallel those for canonical electrons.

In Section 4 we express the susceptibilities in terms of their screened, or irreducible pieces  $\widetilde{\chi}_{\rho,\rho}$ ,  $\widetilde{\chi}_{\rho,W}$ ,  $\widetilde{\chi}_{W,\rho}$ ,  $\widetilde{\chi}_{W,W}$ . We find a useful and important pair of formulas Eqs. (33), (44). These relations, obtained for tight-binding non-canonical electrons, are completely analogous to the results of Ref. [5], who worked with canonical electrons in the continuum, i.e., for the homogeneous electron gas. In these exact formulas, the dielectric function at arbitrary  $(\vec{q},\omega)$  is expressed in alternate forms involving two different pairs of correlation functions. These alternate forms work better in complementary regions of  $\omega$  and allow us to make useful approximations, as explored in Appendix E.1 and in Appendix E.2.

The frequency sum-rules for the susceptibility play an important role in our theory and are summarized in Appendix F. The limiting values of the dielectric constant at low and high  $\omega$  are noted in Appendix E.

In Section 5 the formulae that approximates the dielectric function is presented and applications of the methodology to the computation of the dielectric function is described. In Section 7 we discuss the results and present some conclusions.

### 2. The $t-I-V_C$ model

The t-I-V<sub>C</sub> Hamiltonian studied here is

$$H = H_{\mathsf{t}} + H_{\mathsf{I}} + V_{\mathsf{C}} \tag{2}$$

$$H_{\mathsf{t}} = -\sum_{i\sigma} t_{ij} \widetilde{C}_{i\sigma}^{\dagger} \widetilde{C}_{j\sigma} - \mu \sum_{i} n_{i}$$
(3)

$$H_{J} = \frac{1}{2} \sum_{ij} J_{ij} (\vec{S}_{i} \cdot \vec{S}_{j} - \frac{n_{i} n_{j}}{4})$$
 (4)

$$V_C = \frac{1}{2} \sum_{i \neq j} V_{ij} n_i n_j, \quad V_{ij} = \frac{1}{\varepsilon_\infty} \frac{q_e^2}{|\vec{r}_i - \vec{r}_j|}$$

$$(5)$$

with the electronic charge  $q_e = -|e|$ , the density operator  $n_i = \sum_{\sigma} \widetilde{C}^{\dagger}_{i\sigma} \widetilde{C}_{i\sigma}$ , and spin density operator  $S^{\alpha}_i = \frac{1}{2} \sum_{\sigma \sigma'} \widetilde{C}^{\dagger}_{i\sigma} \tau^{\alpha}_{\sigma \sigma'} \widetilde{C}_{i\sigma'}$ ,  $\tau^{\alpha}$  is a Pauli matrix, and the Coulomb potential is denoted by  $V_{ij}$ . The hopping parameters  $-t_{ij} = \frac{1}{N_s} \sum_{ij} e^{i\vec{k}(\vec{r}_i - \vec{r}_j)} \varepsilon_k$  are Fourier components of the band energy  $\varepsilon_k$ ,  $N_s$  is the number of sites in the crystal. Here we have add the long ranged Coulomb term to the familiar t-J model. The well studied t-J model is obtained from the large U limit of the Hubbard model, by performing an expansion in t/U, followed by the neglect of certain short ranged three body terms of the order  $t^2/U$  arise in this transformation [29]. We will study both 3 and 2 dimensional (layered) strongly correlated electron systems, where the Fourier components of V are given in 3-d, assuming a simple cubic cell of side  $a_0$  by

$$V(\vec{q}) = \frac{1}{N_s a_0^3 \varepsilon_\infty} \frac{4\pi q_e^2}{|\vec{q}|^2}$$
 (3-d), (6)

and in 2-d by

$$V(\vec{q}) = \frac{1}{N_{\rm s} q_{\rm e}^2 \varepsilon_{\rm m}} \frac{2\pi q_{\rm e}^2}{|\vec{q}|} \text{ (2-d)}.$$
 (7)

To simplify notation we will set  $\hbar=1$  and the lattice constant  $a_0=1$  in most part below. Here  $\varepsilon_\infty$  is the static dielectric constant due to screening by mobile charges other than the ones described by  $H_t$ , if any are present. Here the correlated Fermi destruction operator  $\widetilde{C}_i$  is found from the plain (i.e. canonical or unprojected) operators  $c_i$ , by sandwiching it between two Gutzwiller projection operators  $\widetilde{C}_{i\sigma}=P_GC_{i\sigma}P_G$ . Let us note that these Fermions satisfy a non-canonical set of anticommutation relations

$$\{\widetilde{C}_{i\sigma_{i}}, \widetilde{C}_{j\sigma_{j}}^{\dagger}\} = \delta_{ij} \left( \delta_{\sigma_{i}\sigma_{j}} - \sigma_{i}\sigma_{j} \widetilde{C}_{i\bar{\sigma}_{i}}^{\dagger} \widetilde{C}_{i\bar{\sigma}_{j}} \right), \text{ and} 
\{\widetilde{C}_{i\sigma_{i}}, \widetilde{C}_{j\sigma_{i}}\} = 0.$$
(8)

The physical meaning of this sandwiching process is that the Fermi operators act within the subspace where projector  $P_G$  enforces single occupancy at each site. This model generalizes the well studied t-J model by adding the long ranged Coulomb interaction term, and we will study the effect of the added term in determining the fluctuations of the charge density, the dielectric function and related structure function. We initially keep the dimensionality of the electronic system general so that the results apply to 3-dimensions, and later consider the case of 2-dimensional stacking of the electronic system, for modeling cuprate superconductors.

The t-J-V-C model used here neglects multi-band aspects of the Coulomb interaction, and focusses on the extremely correlated single band containing the Fermi surface (FS). It throws out inter-band transition matrix elements of the Coulomb interaction and only retains intraband terms. A rough account of the other bands is taken, by rescaling the Coulomb interaction by an infinite frequency dielectric constant  $\varepsilon_{\infty}$  as in Eq. (5). This rescaling represents the cumulative effect of the "fast" (i.e. high energy) electrons on the "slow" (low energy) correlated electrons described by our

model. This type of reasoning suggests that as long as the excitation energies do not exceed the inter-band energies, the single band model employed here should be quite reliable.

In applying the results of these calculations to real systems, it must be kept in mind that the t-J-V-C model is only a 'low energy' abstraction of the narrow band containing the Fermi energy, which is further embedded in a continuum of bands extending to very high energies. Thus, in an experimental situation, curtailing the frequency integration in Eq. (F.4) up to a cutoff frequency  $\Omega \sim 1, 2$  eV is expected to capture the 'low energy' model, with strong correlations built into the results. On the other hand by extending the integral to higher energies, one gets rid of the correlations and the results should reveal the bare electron scales.

### 2.1. Comments on the novel features of our methodology

The solution presented here using the ECFL formalism has some unique features that need an introduction. The main innovation consists of introducing a parameter  $\lambda$ , lying between [0, 1] in the theory. One simple way is to generalize Eq. (8) to

$$\{\widetilde{C}_{i\sigma_{i}}, \widetilde{C}_{j\sigma_{j}}^{\dagger}\} = \delta_{ij} \left( \delta_{\sigma_{i}\sigma_{j}} - \lambda \sigma_{i}\sigma_{j} \widetilde{C}_{i\bar{\sigma}_{i}}^{\dagger} \widetilde{C}_{i\bar{\sigma}_{j}} \right), \text{ and} 
\{\widetilde{C}_{i\sigma_{i}}, \widetilde{C}_{i\sigma_{i}}\} = 0,$$
(9)

so that  $\lambda=0$  gives us standard Fermions, whereas  $\lambda=1$  gives us the non-canonical Fermions with Gutzwiller projection. As explained in [14] this procedure has a parallel in the expansion of spin algebra in terms of Bosons using the parameter  $\frac{1}{2S}$ , which plays a role similar to that of  $\lambda$ . Another and equivalent method of introducing  $\lambda$  is through the Schwinger-Tomonaga equations of motion [14]. Collecting terms of a given order in  $\lambda$  for the self energy type objects provides a systematic solution of the exact Schwinger-Tomonaga equations for the Greens functions of the t-J-V-C model. More physically we may consider  $\lambda$  as representing a fraction of double occupancy, with  $\lambda=1$  corresponding to their complete elimination.

The theory leads to a novel form of the Greens functions in terms of a pair of self energies, as given in Appendix A. For a more complete description the reader may consult [14].

### 3. Reducible susceptibilities and conservation laws

In this section we outline the relationship between two reducible (dynamical) susceptibilities  $\chi_{\rho\rho}$  and  $\chi_{WW}$  for interacting electrons on a lattice, which follows from the conservation of charge. The basic definition of the susceptibility  $\chi_{AB}$  for any pair of operators is given in Eqs. (B.1), (B.8), the local operators  $\rho_m = q_e \sum_{\sigma} \widetilde{C}_{m\sigma}^{\dagger} \widetilde{C}_{m\sigma}$  correspond to the charge density of electrons at site m and W to the divergence of the lattice current defined in Eqs. (10), (11). These susceptibilities and their easily derived relationship is valid at all  $(\vec{q}, \omega)$ , and is then generalized to an almost identical relationship between irreducible susceptibilities below. This generalization is technically non-trivial, and is one of the main formal results of this work. Since it is likely to be of interest to specialists, we have separated out the derivation to appendices, and keep the main text relatively free of these details.

The charge conservation laws follow from the basic observation that both  $H_I$  and  $V_C$  in the Hamiltonian commute with the local charge density  $\rho_m$ , thereby only  $H_t$  governs its equation of motion. We find the commutator of  $\rho_m$  can be expressed by an exact relation involving a Hermitian operator  $W_m$ 

$$[H, \rho_m] = -iW_m, \text{ where } W_m = iq_e \sum_{n\sigma} t_{mn} \left( \widetilde{C}_{m\sigma}^{\dagger} \widetilde{C}_{n\sigma} - \widetilde{C}_{n\sigma}^{\dagger} \widetilde{C}_{m\sigma} \right). \tag{10}$$

Defining its Fourier component  $W_q$  through

$$W_{m} = \frac{1}{N_{s}} \sum_{q} e^{i\vec{q}.\vec{r}_{m}} W_{\vec{q}},$$

$$W_{\vec{q}} = iq_{e} \sum_{k\sigma} \left(\varepsilon_{\vec{k}} - \varepsilon_{\vec{k}+\vec{q}}\right) \widetilde{C}_{k\sigma}^{\dagger} \widetilde{C}_{\vec{k}+\vec{q}\sigma}, \quad W_{\vec{q}}^{\dagger} = W_{-\vec{q}},$$
(11)

the conservation law for charge can be rewritten as

$$[H, \rho_{\bar{a}}] = -iW_{\bar{a}}. \tag{12}$$

We may think of the W-variable as the lattice counterpart of the divergence of the current  $\nabla \vec{J}$  from the following considerations. While Eq. (12) is valid for arbitrary q, in the long wavelength limit  $a \to 0$ , we note that

$$\lim_{q \to 0} W_q \to -i\vec{q}.\vec{J}_{\vec{q}},\tag{13}$$

where the electrical current operator  $\vec{J}_{\vec{q}} = q_e \sum_{k\sigma} (\vec{\nabla} \varepsilon_k) \widetilde{C}_{\vec{k}\sigma}^{\dagger} \widetilde{C}_{\vec{k}+\vec{q}\sigma}$ . Hence Eq. (12) becomes the familiar continuity equation

$$\left( [H, \rho_{\vec{q}}] + \vec{q} \vec{J}_{\vec{q}} \right) \Big|_{q \to 0} = 0 \tag{14}$$

With this remark it is clear that Eq. (12) can be taken as the condition for conservation of charge at arbitrary wavelengths.

This leads us to consider in addition to the charge susceptibility, the three W-susceptibilities

$$\chi_{WW}(\vec{q},\tau) \equiv \chi_{W_{\vec{q}}W_{-\vec{q}}}(\tau);$$

$$\chi_{\rho W}(\vec{q},\tau) \equiv \chi_{\rho_{\vec{q}}W_{-\vec{q}}}(\tau);$$

$$\chi_{W_{\rho}}(\vec{q},\tau) \equiv \chi_{W_{\vec{a}}\rho_{-\vec{a}}}(\tau).$$
(15)

Note here that the location of W in the subscript determines the sign of the attached wave vector. For completeness we note that the optical conductivity is written in terms of a current-susceptibility (see Eq. (E.15)). The unscreened current-current susceptibility can be written in the same fashion as Eq. (15)

$$\chi_{II}(\vec{q},\tau) \equiv \chi_{IaI-a}(\tau). \tag{16}$$

Using Eq. (13) we can relate this to  $\chi_{WW}$  for small  $\vec{q}$ 

For 
$$|\vec{q}|a_0 \ll 1$$
,  $\chi_{WW}(\vec{q}, \tau) \to |\vec{q}|^2 \chi_{II}(\vec{q}, \tau)$ . (17)

The screened current-current susceptibility satisfies an analogous relation discussed later in Eq. (E.14).

In Eq. (C.13) and related equations we use the same symbol to represent the real space versions of the susceptibilities. It should be straightforward to distinguish between the two usages from their contexts. Let us first note the relationships between these and the charge susceptibility. From Eq. (B.8) we note that  $\chi_{\rho\rho}(\vec{q},\tau) = \langle T_{\tau}\rho_{\vec{q}}(\tau)\rho_{-\vec{q}}(0)\rangle$  and therefore on taking successive  $\tau$ -derivatives we get

$$\frac{d}{d\tau}\chi_{\rho\rho}(\vec{q},\tau) = (-i)\chi_{W\rho}(\vec{q},\tau) \tag{18}$$

where we used the vanishing of the equal time commutator  $[\rho_q, \rho_{-q}]$ . Taking a further derivative we find

$$\frac{d}{d\tau}\chi_{W\rho}(\vec{q},\tau) = \delta(\tau)\langle [W_{\vec{q}},\rho_{-\vec{q}}]\rangle - \chi_{W[H,\rho]}(\vec{q},\tau)$$

$$= -iN_s\kappa(\vec{q})\delta(\tau) + i\chi_{WW}(\vec{q},\tau), \tag{19}$$

and taking  $\vec{q}$  along the x axis

$$\kappa(\vec{q}) = \frac{2q_e^2}{N_s} \sum_{k\sigma} \left( \varepsilon_{\vec{k}+\vec{q}} - \varepsilon_{\vec{k}} \right) \langle \widetilde{C}_{\vec{k}\sigma}^{\dagger} \widetilde{C}_{\vec{k}\sigma} \rangle. \tag{20}$$

For general non-parabolic bands

$$\lim_{q \to 0} \kappa(\vec{q}) = |\vec{q}|^2 \mathcal{T} \tag{21}$$

where the variable  $\mathcal{T}$  (equal to the stress tensor per site  $\frac{1}{N_c}\langle \tau^{xx} \rangle$  in [30]), is given by

$$\mathcal{T} = \frac{q_e^2}{N_s} \sum_{k\sigma} \left( \frac{d^2 \varepsilon_{\vec{k}}}{dk_x^2} \right) \langle \widetilde{C}_{\vec{k}\sigma}^{\dagger} \widetilde{C}_{\vec{k}\sigma} \rangle, \tag{22}$$

It can be seen that  $\mathcal{T}$  is related to the f-sumrule for the optical conductivity

$$\int_{-\infty}^{\infty} \frac{d\omega}{\pi} \operatorname{Re} \sigma(\omega) = \mathcal{T}. \tag{23}$$

When parabolic bands  $\varepsilon_{\vec{k}} = k^2/(2 \ m)$  are used, we find at all  $\vec{q}$  the simple result

$$\mathcal{T} = \left(\frac{nq_e^2}{m}\right),\tag{24}$$

where  $n = N/N_s$  is the electron density [31]. Combining Eqs. (18), (19), we find

$$\frac{d^2}{d\tau^2}\chi_{\rho\rho}(\vec{q},\tau) = -\delta(\tau)N_s\kappa(\vec{q}) + \chi_{WW}(\vec{q},\tau),\tag{25}$$

Multiplying both sides by  $e^{i\Omega_{\nu}\tau}$  and integrating over  $\tau$  as in Eq. (B.8) we find

$$\chi_{\rho\rho}(\vec{q}, i\Omega_{\nu}) = \frac{1}{\Omega_{\nu}^2} \left( N_s \kappa(\vec{q}) - \chi_{WW}(\vec{q}, i\Omega_{\nu}) \right). \tag{26}$$

The large  $\Omega$  behavior is determined by the first term, since  $\chi_{WW}$  vanishes there, and leads to the important plasma sum-rule discussed below in Eqs. (E.6), (E.8), (E.9), (E.11), (E.12).

Analogous relations can be derived for real frequencies using the definitions in Eq. (B.1). We write Eq. (18) and Eq. (19) directly in  $\omega$  space as

$$(\omega)\chi_{\rho\rho}(\vec{q},\omega) = i\chi_{W\rho}(\vec{q},\omega) = -i\chi_{\rho W}(\vec{q},\omega) \tag{27}$$

$$(\omega)\chi_{W\rho}(\vec{q},\omega) = iN_s\kappa(\vec{q}) - i\chi_{WW}(\vec{q},\omega)$$
(28)

where  $\kappa$  is defined in Eq. (20). It is clear that these relations in  $\omega$  can be obtained from Eq. (26) by analytically continuing the Matsubara frequency  $i\Omega_{\nu} \to \omega + i0^+$ . Combining these we get

$$\chi_{\rho\rho}(\vec{q},\omega) = -\frac{1}{\omega^2} \left( N_s \kappa(\vec{q}) - \chi_{WW}(\vec{q},\omega) \right). \tag{29}$$

which is analytically continued version of Eq. (26) for real frequencies.

We note the relationship between the reducible susceptibility  $\chi_{\rho\rho}$  and the dielectric function  $\varepsilon(\vec{q},\omega)$ 

$$\frac{1}{\varepsilon(\vec{q},\omega)} = 1 - \frac{V(\vec{q})}{q_z^2} \chi_{\rho\rho}(\vec{q},\omega). \tag{30}$$

This is easily established [5] from linear response theory. From Eq. (29) we note that we can compute  $\varepsilon(\vec{q},\omega)$  directly from  $\chi_{\rho\rho}(\vec{q},\omega)$ , or alternately from  $\chi_{WW}(\vec{q},\omega)$ . When done exactly, these alternate formulas must of course coincide, but they offer important possibilities for approximations that we shall pursue below.

### 4. Nozières type expressions for $\varepsilon(\vec{q},\omega)$ using two irreducible susceptibilities

We turn to the irreducible susceptibilities  $\widetilde{\chi}_{\rho\rho}$  and  $\widetilde{\chi}_{WW}$ , which are more convenient since they already contain to a large extent the effects of the long ranged part of the Coulomb interaction. In the electron gas problem these susceptibilities can be rigorously defined diagrammatically by using screened vertex functions [5]. We can easily generalize the treatment in Nozières to conventional electrons in a tight binding model. This corresponds to Eq. (2) without the  $H_J$  and with conventional electrons replacing the Gutzwiller projected electron operators  $\widetilde{C}_{j\sigma}$ . With Gutzwiller projection the entire calculation is non-trivial since the definition of vertex functions is beset with technical

difficulties described elsewhere [14,32]. In Appendix D we present a workaround, avoiding the use of vertex functions entirely and instead using the relationship between correlation functions directly. The final relationships between the two sets of susceptibilities, valid for a tight binding band of non-canonical electrons at arbitrary  $\vec{q}$ ,  $\omega$ , are exactly the same as that for conventional electrons.

We denote the pair of subscripts  $\{\rho, W\}$  by a symbol  $\mu$  (or  $\nu$ ), and introduce the irreducible susceptibilities  $\tilde{\chi}_{\mu\nu}(\vec{q},\omega)$ . Rules for calculating the reducible and irreducible susceptibilities from taking functional derivatives of the Green's functions are provided in the Appendix C and Appendix D. The relationships between the irreducible and the reducible susceptibilities are compactly given by (see Eq. (D.9))

$$\chi_{\mu\nu}(q) = \widetilde{\chi}_{\mu\nu}(q) - \frac{1}{q_{\perp}^2} V(\vec{q}) \widetilde{\chi}_{\mu\rho}(q) \chi_{\rho\nu}(q). \tag{31}$$

This can be solved for all the components and displays the screened nature of the resulting susceptibilities. The density-density response  $\chi_{\rho\rho}$  is simplest since all terms on the right have the same subscripts. Gathering terms  $\chi_{\mu\nu}(q)$  on the left, we find

$$\chi_{\rho\rho}(q) = \frac{\widetilde{\chi}_{\rho\rho}(q)}{1 + \frac{1}{q_{\rho}^2}V(\vec{q})\widetilde{\chi}_{\rho\rho}(\vec{q},\omega)}.$$
(32)

Using Eq. (30), dielectric function is given in terms of the irreducible susceptibility by

$$\varepsilon(q) \equiv \varepsilon(\vec{q}, \omega) = 1 + \frac{1}{q_z^2} V(\vec{q}) \widetilde{\chi}_{\rho\rho}(\vec{q}, \omega), \tag{33}$$

with the Coulomb potential given by Eqs. (6), (7). Proceeding similarly we find the other three susceptibilities in terms of their screened counterparts. With  $q = (\vec{q}, \omega)$  the relationships between the four susceptibilities are given by

$$\chi_{\rho\rho}(q) = \frac{\widetilde{\chi}_{\rho\rho}(q)}{\varepsilon(q)} \tag{34}$$

$$\chi_{\rho\rho}(q) = \frac{\widetilde{\chi}_{\rho\rho}(q)}{\varepsilon(q)} 
\chi_{\rho W}(q) = \frac{\widetilde{\chi}_{\rho W}(q)}{\varepsilon(q)},$$
(34)

$$\chi_{W\rho}(q) = \frac{\widetilde{\chi}_{W\rho}(q)}{\varepsilon(q)},\tag{36}$$

$$\chi_{WW}(q) = \widetilde{\chi}_{WW}(q) - \frac{V(\vec{q})}{q_{\sigma}^{2} \varepsilon(q)} \widetilde{\chi}_{W\rho}(q) \ \widetilde{\chi}_{\rho W}(q). \tag{37}$$

It is worth noting the connection between these results and the equations presented by Nozières [5] for the homogeneous electron gas — denoted by a prefix "N". The vertex W (see Eq. (10)) replaces the (longitudinal) current vertex  $(-i)\frac{\vec{q}.\vec{k}}{m}$  in Ref. [5], who chooses  $\vec{q}$  along the z (or 3) axis and denotes  $\frac{k_z}{m}$  by "3". Our pair of operators map as  $\{\rho \to 4, W \to 3\}$  to those of Nozières. Our susceptibilities  $\chi_{\mu,\nu}$  are  $\frac{i}{2\pi\Omega} \times S_{\alpha,\beta}$  of Nozières. Our dielectric function in Eq. (33) corresponds to his Eq. (N-6.170), our Eqs. (32), (35), (36), (37) correspond to Eq. (N-6.168).

We next study the charge conservation laws for the screened susceptibilities  $\widetilde{\chi}_{\mu 
u}$ , combining the conservation relations Eqs. (27), (28) for the unscreened susceptibilities and the relations (Eqs. (32), (35), (36), (37)). Now using  $\tilde{\chi}_{\rho\rho} = \chi_{\rho\rho} \times \varepsilon$  and Eq. (35) we write

$$(\omega)\widetilde{\chi}_{\rho\rho}(\vec{q},\omega) = i\widetilde{\chi}_{W\rho}(\vec{q},\omega) = -i\widetilde{\chi}_{\rho W}(\vec{q},\omega). \tag{38}$$

For the next step we rearrange Eq. (29) as

$$N_s \kappa(\vec{q}) = \chi_{WW}(\vec{q}, \omega) - (\omega^2) \chi_{\rho\rho}(\vec{q}, \omega),$$

and substitute the screening equations Eq. (31), Eq. (35), and Eq. (36) for the right hand side. This vields

$$N_s \kappa(\vec{q}) = \widetilde{\chi}_{WW}(\vec{q}, \omega) - (\omega^2) \widetilde{\chi}_{\rho\rho}(\vec{q}, \omega)$$

$$+\frac{V(\vec{q})}{q_{\alpha}^{2}}\left((\omega)^{2}\chi_{\rho\rho}(\vec{q},\omega)\widetilde{\chi}_{\rho\rho}(\vec{q},\omega)-\widetilde{\chi}_{W\rho}(\vec{q},\omega)\chi_{\rho W}(\vec{q},\omega)\right). \tag{39}$$

We now use the conservation laws Eq. (27)  $(\omega)\chi_{\rho\rho}=-i\chi_{\rho W}$ , and Eq. (38)  $(\omega)\widetilde{\chi}_{\rho\rho}=i\widetilde{\chi}_{W\rho}$ . This shows that the second term in Eq. (39) vanishes identically! We thus find the exact result

$$\widetilde{\chi}_{\rho\rho}(\vec{q},\omega) = \frac{1}{\omega^2} \left( \widetilde{\chi}_{WW}(\vec{q},\omega) - N_s \kappa(\vec{q}) \right), \tag{40}$$

as the screened version of Eq. (29). At large  $|\omega| \gg t$ , since  $\widetilde{\chi}_{WW}(\vec{q}, \omega) \to 0$ , we find the important asymptotic behavior for the real part

$$\lim_{\omega \gg t} \widetilde{\chi}_{\rho\rho}(\vec{q},\omega) = -\frac{N_s \kappa(\vec{q})}{\omega^2}.$$
(41)

For any generic  $\vec{q}$  we must obtain a finite static limit of  $\widetilde{\chi}_{\rho\rho}$ , which requires an exact cancellation between the two terms in the bracket, i.e.

$$\widetilde{\chi}_{WW}(\vec{q},0) = N_{\rm S}\kappa(\vec{q}),$$
 (42)

and therefore can alternately write

$$\widetilde{\chi}_{\rho\rho}(\vec{q},\omega) = \frac{N_s \kappa(\vec{q})}{\omega^2} \left( \widetilde{\chi}_{WW}(\vec{q},\omega) / \widetilde{\chi}_{WW}(\vec{q},0) - 1 \right), \tag{43}$$

Combining Eq. (40) we get an expression for  $\varepsilon(\vec{q}, \omega)$ , alternate to Eq. (33)

$$\varepsilon(\vec{q},\omega) = 1 + \frac{1}{q_e^2 \omega^2} V(\vec{q}) \left( \widetilde{\chi}_{WW}(\vec{q},\omega) - N_s \kappa(\vec{q}) \right). \tag{44}$$

The expressions Eqs. (33), (44) are the twin Nozières formulas referred to in the introduction. The formal derivation shows that if the two expressions are evaluated exactly, then they must coincide. Approximations are not guaranteed to retain their equivalence. In certain classes of approximate calculations they do agree. For example the standard random phase approximation (RPA) uses the non-interacting Green's functions  $G_0$ , and the vertex is the bare one. The two susceptibilities are found from the bubble diagrams [5]

$$\widetilde{\chi}_{\rho\rho}^{(0)}(\vec{q},i\Omega_{\nu}) = -q_e^2 \sum_{k\sigma} G_0(k) G_0(k+q) = 2q_e^2 \sum_{\vec{k}} \frac{f_{\vec{k}} - f_{\vec{k}+\vec{q}}}{\varepsilon_{\vec{k}+\vec{q}} - \varepsilon_{\vec{k}} - i\Omega_{\nu}},\tag{45}$$

$$\widetilde{\chi}^{(0)}_{WW}(\vec{q},i\Omega_{\nu}) = -q_e^2 \sum_k G_0(k) G_0(k+q) (\varepsilon_{\vec{k}} - \varepsilon_{\vec{k}+\vec{q}})^2$$

$$=2q_e^2\sum_{\vec{k}}\frac{f_{\vec{k}}-f_{\vec{k}+\vec{q}}}{\varepsilon_{\vec{k}+\vec{q}}-\varepsilon_{\vec{k}}-i\Omega_{\nu}}(\varepsilon_{\vec{k}}-\varepsilon_{\vec{k}+\vec{q}})^2$$
(46)

In this case the validity of Eq. (43) can be shown by multiplying Eq. (45) by  $(i\Omega_{\nu})^2$ , followed by the use partial fractions. This process reduces it to Eq. (46) plus a term equivalent to  $N_s q_e^2 \tau(q)$ .

In the case of canonical electrons, we can define vertex functions suitably, and make approximations for the vertex as well as the Green's functions in a consistent way [5,33] so that the Ward–Takahashi identities are satisfied. Such approximations guarantee the equivalence of the approximate versions of Eqs. (33), (44). The RPA described above is an example of such an approximation, this scheme trivially satisfies the Ward–Takahashi identities.

#### 5. Formulas for the approximate dielectric function

The main problem of interest in this work is the t-J-VC model. Here the short ranged Coulomb interactions lead to a Mott–Hubbard type insulating state at half filling, and doping such a state with holes leads to a metallic state of a very unusual nature, characterized with a small quasiparticle weight. Adding long ranged Coulomb interactions to this state poses a considerable difficulty.

While we are able to obtain a fairly sophisticated single electron Green's function  $\mathcal G$  from the ECFL theory [14], the two particle response functions are currently unreliable. This is a difficult task even for the simpler case of canonical electrons, and has led to a variety of beyond-RPA type approximations [34]. For Gutzwiller projected electrons, it is indeed a formidable task. In this situation, the availability of the two alternate formulas Eqs. (33), (44) is very helpful. We can compute the susceptibilities  $\widetilde{\chi}_{\rho\rho}(\vec{q},\omega)$  and  $\widetilde{\chi}_{WW}(\vec{q},\omega)$  at all  $\{\vec{q},\omega\}$ , using only the above  $\mathcal G$  within a bubble scheme  $\mathcal G\mathcal G$  as described below in Eqs. (64), (65). Being approximate, these two estimates differ in general, but provide complementary perspective on the dielectric response at various  $\vec{q},\omega$ . By comparing these estimates with known (exact) limiting behavior of the susceptibility detailed in Appendix E, we can ascertain their respective regimes of validity. This provides us with the possibility of combining the two formulas, to obtain an approximate answer whose broad characteristics are known beforehand.

### 5.1. Formula for irreducible susceptibility in terms of a self-energy $\Psi(\vec{q},\omega)$

We begin with a novel representation for the susceptibility using the freedom to define suitable generalized self-energies of Green's functions, as discussed in [35–37]. We start from the high frequency moment expansion Eq. (F.8), in inverse powers of  $\omega^2$  as discussed in Appendix F.2. This series can be formally rewritten in a continued fraction representation following Mori [36,37] as

$$\frac{1}{q_e^2 N_s} \widetilde{\chi}_{\rho\rho}(\vec{q}, \omega) = \frac{\beta_1(\vec{q})}{\omega^2 - \alpha_1(\vec{q}) - \Sigma_{\chi}^{(0)}(\vec{q}, \omega)}$$

$$(47)$$

$$\Sigma_{\chi}^{(0)}(\vec{q},\omega) = \frac{\beta_2(\vec{q})}{\omega^2 - \alpha_2(\vec{q}) - \Sigma_{\chi}^{(1)}(\vec{q},\omega)}$$
(48)

:

where  $\beta_1=-\widetilde{\omega}_{\vec{q}}^{(1)}$  is the negative of the first moment of frequency Eqs. (F.10), (F.14), and  $\Sigma_{\chi}^{(m)}(\vec{q},\omega)$  with  $m=0,1,\ldots$  represent the successive "self-energies". They are characterized by the property that for  $\omega\gg t$  they behave as  $\Sigma_{\chi}^{(m)}(\vec{q},\omega)\sim\frac{\beta_{m+2}}{\omega^2}$ , and thus vanish. The coefficients  $\alpha_m,\beta_m$  are functions of  $\vec{q}$  and can be found in principle, in terms of the frequency moments. It is more convenient for our purpose to rewrite Eq. (47) in by eliminating  $\alpha_1$  in favor of the static limit of  $\Sigma_{\chi}^{(0)}$ , and using  $\beta_1=-\widetilde{\omega}_{\vec{q}}^{(1)}$ . This leads to

$$\frac{1}{q_e^2 N_s} \widetilde{\chi}_{\rho\rho}(\vec{q}, \omega) = \left( \frac{q_e^2 N_s}{\widetilde{\chi}_{\rho\rho}(\vec{q}, 0)} - \frac{\omega^2}{\widetilde{\omega}^{(1)}(\vec{q})} + \frac{1}{\widetilde{\omega}^{(1)}(\vec{q})} \left( \Sigma_{\chi}^{(0)}(\vec{q}, \omega) - \Sigma_{\chi}^{(0)}(\vec{q}, 0) \right) \right)^{-1}. \tag{49}$$

We can simplify the notation by defining a new self-energy type function

$$\Psi(\vec{q},\omega) = \frac{1}{\widetilde{\omega}^{(1)}(\vec{q})} \left( \Sigma_{\chi}^{(0)}(\vec{q},0) - \Sigma_{\chi}^{(0)}(\vec{q},\omega) \right), \tag{50}$$

with  $\widetilde{\omega}^{(1)}(\vec{q})$  detailed in Eqs. (F.10), (F.12). The irreducible susceptibility is now given by

$$\frac{1}{q_e^2 N_s} \widetilde{\chi}_{\rho\rho}(\vec{q}, \omega) = \left( \frac{q_e^2 N_s}{\widetilde{\chi}_{\rho\rho}(\vec{q}, 0)} - \frac{\omega^2}{\widetilde{\omega}^{(1)}(\vec{q})} - \Psi(\vec{q}, \omega) \right)^{-1}. \tag{51}$$

This self-energy  $\Psi$  can be found from  $\widetilde{\chi}_{\rho\rho}(\vec{q},\omega)$ , if the latter is known, by inversion of Eq. (51), and can be expressed formally in terms of the higher moments  $\widetilde{\omega}^{(2j+1)}(\vec{q})$  using Eq. (F.8) [35–37]. The self energy vanishes in the static limit by construction

$$\Psi(\vec{q},\omega)|_{\omega\to 0} = 0,\tag{52}$$

and has a finite high frequency limit (from the first term in Eq. (50)).

We note that from the Lehmann representation of  $\widetilde{\chi}_{\rho\rho}(\vec{q},\omega)$  that the  $\Sigma^{(m)}$  in complex  $\omega$  are analytic everywhere except the real axis. This implies that all singularities are located on the real

axis, and hence these can be further represented in the form

$$\Sigma_{\chi}^{(0)}(\vec{q},\omega) = -\frac{1}{\pi} \int_{-\infty}^{\infty} d\nu \, \frac{\operatorname{Im} \, \Sigma_{\chi}^{(0)}(\vec{q},\nu)}{\omega - \nu + i\eta} \tag{53}$$

where  $\eta=0^+$ . Using the fact that  $\Sigma_{\gamma}^{(0)}(\vec{q},0)$  and  $\widetilde{\chi}_{\rho\rho}(\vec{q},0)$  are real, it follows from Eq. (51) that

$$\operatorname{Im}\Psi(\vec{q},\omega) = -q_e^2 N_s \operatorname{Im}\widetilde{\chi}_{\rho\rho}^{-1}(\vec{q},\omega). \tag{54}$$

Using the analyticity of  $\Psi$  in the upper half complex  $\omega$  plane, together with Eq. (52), we obtain an expression for  $\Psi$  in terms of the imaginary part of the inverse susceptibility

$$\Psi(\vec{q},\omega) = (q_e^2 N_s) \left( \frac{1}{\pi} \int_{-\infty}^{\infty} d\nu \, \frac{\operatorname{Im} \, \widetilde{\chi}_{\rho\rho}^{-1}(\vec{q},\nu)}{\omega - \nu + i\eta} + \frac{1}{\pi} \int_{-\infty}^{\infty} d\nu \, \frac{\operatorname{Im} \, \widetilde{\chi}_{\rho\rho}^{-1}(\vec{q},\nu)}{\nu} \right). \tag{55}$$

Here the second term is expected to be finite due to the odd-ness in frequency of Im  $\widetilde{\chi}_{\rho\rho}^{-1}(\vec{q},\nu)$ . It

follows from Eq. (54) that  $\operatorname{Im} \Psi(\vec{q}, \omega)$  is odd in  $\omega$  while Eq. (55) says that  $\operatorname{Re} \Psi(\vec{q}, \omega)$  is even in  $\omega$ . In summary the susceptibility  $\widetilde{\chi}_{\rho\rho}(\vec{q}, \nu)$  is determined in Eq. (51) by the self energy  $\Psi(\vec{q}, \omega)$ satisfying Eq. (52) and Eq. (55), together with two functions of  $\vec{q}$  only: (a) the static susceptibility  $\chi_{\rho\rho}(\vec{q},0)$  and (b) the moment  $\widetilde{\omega}^{(1)}(\vec{q})$  (with dimensions of frequency). The latter is calculable for all  $\vec{q}$  in terms of equal time correlations from Eq. (F.12).

Separating  $\Psi = \Psi' + i\Psi''$ , we can write the complex susceptibility Eq. (51) conveniently as

$$\frac{1}{q_e^2 N_s} \widetilde{\chi}_{\rho\rho}(\vec{q}, \omega) = \left(\frac{1}{\widetilde{\omega}^{(1)}(\vec{q})} \{\Omega^2(\vec{q}, \omega) - \omega^2\} - i\Psi''(\vec{q}, \omega)\right)^{-1},\tag{56}$$

and hence

$$\frac{1}{q_e^2 N_s} \operatorname{Im} \widetilde{\chi}_{\rho\rho}(\vec{q}, \omega) = \frac{[\widetilde{\omega}^{(1)}(\vec{q})]^2 \Psi''(\vec{q}, \omega)}{[\widetilde{\omega}^{(1)}(\vec{q}) \Psi''(\vec{q}, \omega)]^2 + \{\Omega^2(\vec{q}, \omega) - \omega^2\}^2}.$$
(57)

In these expressions the characteristic energy scale  $\Omega$  is given by

$$\Omega^{2}(\vec{q},\omega) = \widetilde{\omega}^{(1)}(\vec{q}) \left( \frac{d\mu}{dn} \gamma(\vec{q}) - \Psi'(\vec{q},\omega) \right)$$
 (58)

$$\gamma(\vec{q}) = \frac{\widetilde{\chi}_{\rho\rho}(0,0)}{\widetilde{\chi}_{\rho\rho}(\vec{q},0)}, \quad \gamma(0) = 1, \tag{59}$$

and we made use of the exact result Eq. (E.1) to express the static limit of the susceptibility in terms of the thermodynamic variable  $\frac{d\mu}{dn}$ . Recall that the compressibility  $\chi_{comp} = \frac{1}{2n(0)} \frac{dn}{d\mu} \chi_{comp}^{(non)}$ , where n(0) is the density of states per site per spin, and hence this representation also satisfies the compressibility sum-rule Eq. (E.1).

From Eq. (57) we see that Im  $\widetilde{\chi}_{\rho\rho}(\vec{q},\omega)$  is expected to have peaks. The peak frequency is termed as  $\Omega_p(\vec{q})$ , and identified with  $\omega_0$ , the positive root of

$$\omega_0^2 = \Omega^2(\vec{q}, \omega_0), \quad \text{i.e.} \quad \Omega_p(\vec{q}) = \omega_0. \tag{60}$$

The root is approximately located at the energy scale  $\Omega(\vec{q}, 0)$ , i.e.

$$\Omega_p(\vec{q}) \sim \Omega(\vec{q}, 0) = \sqrt{\widetilde{\omega}^{(1)}(\vec{q}) \frac{d\mu}{dn} \gamma(\vec{q})}.$$
(61)

We display alternate versions of this expression in Eqs. (83), (86). The width of the peak is given by

$$\Gamma_p(\vec{q}) = \sqrt{\widetilde{\omega}^{(1)}(\vec{q})\Psi''(\vec{q},\Omega_p(\vec{q}))}.$$
(62)

As we explicitly see later, the approximation Eq. (61) for  $\Omega_p(\vec{q})$  at low  $\vec{q}$ , is larger than the exact peak frequency  $\omega_0$  in Eq. (60) by a factor of  $\sim$ 2, the discrepancy arising from the substantial breadth

of the peak,  $\Gamma_p \gtrsim \Omega_p$ . In terms of these variable we can approximately write

$$\frac{1}{q_e^2 N_s} \operatorname{Im} \widetilde{\chi}_{\rho\rho}(\vec{q}, \omega) \sim \frac{\widetilde{\omega}^{(1)}(\vec{q}) \Gamma_p^2(\vec{q})}{\Gamma_p^4(\vec{q}) + \{\Omega_p^2(\vec{q}) - \omega^2\}^2}.$$
(63)

The representation Eq. (51) also exactly satisfies the known high  $\omega$  behavior Eq. (F.8), and therefore reproduces the correct plasma frequency Eq. (E.7). It should also be clear that with obvious changes to the variables, the above formulas Eqs. (51), (56) can be useful for other physical situations such as the homogeneous electron gas etc.

# 5.2. Approximate formulas for the irreducible susceptibility $\widetilde{\chi}_{\rho\rho}(\vec{q},\nu)$

It is very convenient to calculate the susceptibility starting from formulas Eq. (51). The input variables in Eqs. (51), (56) are found from the ECFL theory, using suitable approximations described next. We make extensive use of the *bubble approximation*, where in taking the derivative with respect to the external potential in Eq. (D.7), the  $\mathcal{G}$  is assumed to depend on this potential *only* through the explicit terms as in Eq. (D.5), and the implicit dependence via the other factors are thrown out. For  $\widetilde{\chi}_{\rho\rho}$  we find an approximate expression from this bubble approximation

$$\widetilde{\chi}_{\rho\rho}^{\text{Bub}}(\vec{q},\omega) = -q_e^2 \sum_{k\sigma} \mathcal{G}(k)\mathcal{G}(k+q), \tag{64}$$

and evaluating  $\widetilde{\chi}_{WW}$  within the bubble approximation

$$\widetilde{\chi}_{WW}^{\text{Bub}}(\vec{q},\omega) = -q_e^2 \sum_{k\sigma} \mathcal{G}(k)\mathcal{G}(k+q)(\varepsilon_k - \varepsilon_{k+q})^2.$$
 (65)

Using the spectral representation Eq. (A.13) for G the latter reduces to

$$\widetilde{\chi}_{WW}^{\text{Bub}}(\vec{q},\omega) = 2q_e^2 \sum_{k} (\varepsilon_k - \varepsilon_{k+q})^2 \times \int_{\nu_1\nu_2} \frac{f(\nu_1) - f(\nu_2)}{\nu_2 - \nu_1 - \omega - i0^+} A(k,\nu_1) A(k+q,\nu_2), \tag{66}$$

where  $\int_{\nu} = \int_{-\infty}^{\infty} d\nu$ . The density response  $\widetilde{\chi}_{\rho\rho}^{\rm Bub}(\vec{q},\omega)$  is found by dropping the factor  $(\varepsilon_k - \varepsilon_{k+q})^2$  in this formula. The spectral functions in our model (see Fig. 1) consist of a quasiparticle part with a much reduced weight  $Z \ll 1$ , and an extended background part. The indicated integrations can be performed numerically.

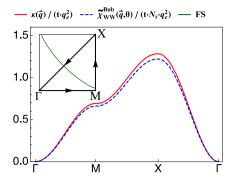
Our two starting points are susceptibilities found from these bubble estimates and Eq. (43)

$$\widetilde{\chi}_{A}(\vec{q},\omega) = \widetilde{\chi}_{aa}^{\text{Bub}}(\vec{q},\omega)$$
 (67)

$$\widetilde{\chi}_{B}(\vec{q},\omega) = \frac{N_{s}\kappa(\vec{q})}{\omega^{2}} \left( \widetilde{\chi}_{WW}^{\text{Bub}}(\vec{q},\omega) / \widetilde{\chi}_{WW}^{\text{Bub}}(\vec{q},0) - 1 \right). \tag{68}$$

The estimate  $\widetilde{\chi}_A$  provides a reasonable estimate in the static limit for the susceptibility. The magnitude of the compressibility, found by taking the  $\vec{q} \to 0$  limit, is much smaller than the band value, as seen in Fig. 3. It is comparable for most densities to that found from thermodynamical evaluation of  $\frac{dn}{d\mu}$  (see Fig. 3). At finite  $\vec{q}$  its shape is compared to that of the band susceptibility apart from some interchanges of magnitudes between different directions (see Fig. 4). The imaginary part of  $\widetilde{\chi}_A$  shows a quasiparticle contribution of the type  $\chi'' \propto \frac{\pi \omega}{|\vec{q}| v_F}$  for very small  $\omega < |\vec{q}| v_F Z$ . For larger  $\omega$ , it has a broad contribution from the background spectral functions, but does not give the first moment of frequency, and is therefore not satisfactory.

For  $\widetilde{\chi}_B$  we verify that  $\widetilde{\chi}_{WW}^{\text{Bub}}(\vec{q},0)$  agrees closely with  $N_s\kappa(\vec{q})$ , calculated independently using a single Green's function  $\mathcal G$  from Eq. (20), at all  $\vec{q}$  (see Fig. 5). The estimate  $\widetilde{\chi}_B$  is expected to be satisfactory at finite (high) frequencies since it is constructed to satisfy the first moment of frequency in the high  $\omega$  limit. However at low  $\omega$  it is does not capture the quasiparticle contribution discussed above. Further the static limit — found from the  $\mathcal O(\omega^2)$  limiting behavior of  $\widetilde{\chi}_B^{\text{Bub}}(\vec{q},\omega)$  —



**Fig. 5.** The dimensionless functions  $\frac{1}{tq_e^2}\kappa(\vec{q})$  from Eq. (20) and  $\frac{1}{tq_e^2N_s}\widetilde{\chi}_{WW}^{\rm Bub}(\vec{q},0)$  from Eq. (65) plotted over the Brillouin zone are approximately identical for a system at n=0.85 and T=297 K. The curves are coincident near  $|\vec{q}|\sim 0$ , but separate out at higher  $|\vec{q}|$ . In an ideal exact calculation (going beyond the bubble approximation), these two curves are expected to coincide identically at all  $|\vec{q}|$ . The mismatch is a measure of the error made in the bubble approximation employed (using the correlated Greens functions).

does not display the behavior expected for an incompressible system discussed above. Thus the two estimates are successful in almost non-overlapping regimes of frequency.

Before proceeding we note that the two expressions Eqs. (67), (68) lead to two different self energies

$$\Psi_{A}(\vec{q},\omega) + \frac{\omega^{2}}{\widetilde{\omega}_{A}^{(1)}(\vec{q})} = \frac{N_{s}q_{e}^{2}}{\widetilde{\chi}_{A}(\vec{q},0)} - \frac{N_{s}q_{e}^{2}}{\widetilde{\chi}_{A}(\vec{q},\omega)}$$

$$(69)$$

$$\Psi_{B}(\vec{q},\omega) + \frac{\omega^{2}}{\widetilde{\omega}_{B}^{(1)}(\vec{q})} = \frac{N_{s}q_{e}^{2}}{\widetilde{\chi}_{B}(\vec{q},0)} - \frac{N_{s}q_{e}^{2}}{\widetilde{\chi}_{B}(\vec{q},\omega)}.$$
 (70)

The first frequency moment  $\widetilde{\omega}_{B}^{(1)}(\vec{q})$  in the second equation Eq. (70) is in fact exact, i.e.  $\widetilde{\omega}_{B}^{(1)}(\vec{q}) = \widetilde{\omega}^{(1)}(\vec{q})$ , as explained above. The corresponding frequency  $\widetilde{\omega}_{A}^{(1)}(\vec{q})$  is not correct, and we show that it is possible to avoid using it altogether.

We next construct two approximations to the irreducible susceptibility

$$\widetilde{\chi}_{\varrho\varrho}^{(I)}(\vec{q},\omega)$$
 and  $\widetilde{\chi}_{\varrho\varrho}^{(I)}(\vec{q},\omega)$ . (71)

When the context is clear we drop the subscript and use the simplified notation

$$\widetilde{\chi}_{\varrho\varrho}^{(I,II)}(\vec{q},\omega) \leftrightarrow \widetilde{\chi}^{(I,II)}(\vec{q},\omega).$$
 (72)

Consider the approximate susceptibility  $\widetilde{\chi}^{(l)}$  combining the two susceptibilities  $\widetilde{\chi}_A$ ,  $\widetilde{\chi}_B$  in the form

$$\widetilde{\chi}^{(I)}(\vec{q},\omega) = \left\{ \frac{1}{\widetilde{\chi}_A(\vec{q},0)} - \frac{1}{\widetilde{\chi}_B(\vec{q},0)} + \frac{1}{\widetilde{\chi}_B(\vec{q},\omega)} \right\}^{-1}.$$
(73)

We can rewrite this using Eq. (70) in the form

$$\widetilde{\chi}^{(I)}(\vec{q},\omega) = N_s q_e^2 \left\{ \frac{N_s q_e^2}{\widetilde{\chi}_A(\vec{q},0)} - \frac{\omega^2}{\widetilde{\omega}^{(1)}(\vec{q})} - \Psi_B(\vec{q},\omega) \right\}^{-1}.$$
 (74)

Since  $\Psi_B(\vec{q},0)=0$ , we see that  $\widetilde{\chi}^{(I)}(\vec{q},\omega)$  has the correct static limit, and since  $\Psi_B(\vec{q},\omega)$  vanishes at high  $\omega$ , the approximate  $\widetilde{\chi}^{(I)}(\vec{q},\omega)$  also has the correct plasma frequency, while respecting the strong local correlations. It therefore serves as a reasonable first approximation over the entire frequency domain. A feature that is missing from  $\widetilde{\chi}^{(I)}$  in Eq. (74), is the quasi-particle contribution. This was present in Eq. (67), but was left out in Eq. (74) since we threw out all the frequency dependence of  $\widetilde{\chi}_A$ . We can incorporate this contribution, again approximately, by

making a correction to  $\Psi_B$  taken from  $\Psi_A$ . Inspection shows that for small  $\vec{q}$ ,  $\omega$  the quasiparticle feature in  $\widetilde{\chi}_A$  arises from a contribution  $\operatorname{Im}\Psi_A \propto \frac{\omega}{|\vec{q}|\nu_f}$ . It is analogous to the familiar correction that arises in the Lindhard function from quasiparticles [5,38,39]. This quasiparticle contribution leads to  $|\operatorname{Im}\Psi_A(\vec{q},\omega)| > |\operatorname{Im}\Psi_B(\vec{q},\omega)|$  for small enough  $\omega$  at a fixed  $\vec{q}$ , while for larger  $|\omega|$  we find  $|\operatorname{Im}\Psi_B(\vec{q},\omega)| \gg |\operatorname{Im}\Psi_B(\vec{q},\omega)|$ . To further refine the approximation, we keep this observation in mind and add the incremental  $\delta\Psi_{OP}(\vec{q},\omega)$  containing the quasiparticle damping to  $\Psi_B$ ,

$$\widetilde{\chi}^{(II)}(\vec{q},\omega) = N_s q_e^2 \left\{ \frac{N_s q_e^2}{\widetilde{\chi}_A(\vec{q},0)} - \frac{\omega^2}{\widetilde{\omega}^{(1)}(\vec{q})} - \Psi_B(\vec{q},\omega) - \delta \Psi_{QP}(\vec{q},\omega) \right\}^{-1}. \tag{75}$$

In order to determine the appropriate correction term  $\delta\Psi_{QP}(\vec{q},\omega)$  in the above expression, we argue as follows. Since Im  $\delta\Psi_{QP}$  should add the damping due to quasiparticles, with  $\omega>0$  we choose

$$\operatorname{Im} \delta \Psi_{QP}(\vec{q}, \omega) + \operatorname{Im} \Psi_{B}(\vec{q}, \omega) = \operatorname{Max} \{ \operatorname{Im} \Psi_{A}(\vec{q}, \omega), \operatorname{Im} \Psi_{B}(\vec{q}, \omega) \}. \tag{76}$$

This construct isolates the excess damping present in  $\Psi_B(\vec{q},\omega)$  over and above that in  $\Psi_A(\vec{q},\omega)$ , due to quasiparticles at low  $\omega$ . In slightly more technical terms  $\operatorname{Im} \delta \Psi_{QP}(\vec{q},\omega)$  vanishes outside the region  $|\operatorname{Im} \Psi_A(\vec{q},\omega)| > |\operatorname{Im} \Psi_B(\vec{q},\omega)|$ . For  $\omega < 0$  a similar argument can be used keeping in mind the odd-ness of  $\operatorname{Im} \Psi's$  in  $\omega$ , we use Min instead of Max in Eq. (76). The real part of  $\delta \Psi_{QP}$  can be calculated using the Kramers–Kronig relation, i.e. by taking the real part in Eq. (55)

$$\operatorname{Re} \delta \Psi_{QP}(\vec{q}, \omega) = -\mathcal{P} \frac{1}{\pi} \int_{-\infty}^{\infty} d\nu \, \frac{\operatorname{Im} \delta \Psi_{QP}(\vec{q}, \nu)}{\omega - \nu} - \frac{1}{\pi} \int_{-\infty}^{\infty} d\nu \, \frac{\operatorname{Im} \delta \Psi_{QP}(\vec{q}, \nu)}{\nu}, \tag{77}$$

whereby we guarantee that  $\delta \Psi_{OP}(\vec{q}, 0) = 0$ .

On further separating the complex self-energies, these two approximate susceptibilities Eqs. (74), (75) lead to expressions analogous to Eq. (56), with the same static susceptibility Eq. (59) but slightly different characteristic frequencies  $\Omega$  in Eq. (58).

different characteristic frequencies  $\Omega$  in Eq. (58). With these approximations  $\widetilde{\chi}^{(l)}(\vec{q},\omega)$ ,  $\widetilde{\chi}^{(ll)}(\vec{q},\omega)$ , the 2-d dielectric function can be written in the form

$$\varepsilon^{(I,II)}(\vec{q},\omega) = 1 + \frac{2\pi q_e^2}{|\vec{q}| a_0^2 N_s q_e^2 \varepsilon_\infty} \widetilde{\chi}^{(I,II)}(\vec{q},\omega)$$

$$= 1 + \frac{g_c}{|\vec{q}| a_0} \left( \frac{t}{q_e^2 N_s} \widetilde{\chi}^{(I,II)}(\vec{q},\omega) \right), \tag{78}$$

where the dimensionless Coulomb constant is defined by

$$g_{c} = \frac{2\pi q_{e}^{2}}{\varepsilon_{\infty} a_{0}t}.$$
 (79)

With the 2-d lattice constant  $a_0=3.81$  Å, t=0.45eV and  $\varepsilon_\infty=1.76$ , we get  $g_c\sim30.0$ . For the material BSCCO used in [9,10] the authors estimate dielectric constant  $\varepsilon_\infty\sim4.5$ , giving  $g_c\sim11.5$ , with the same t. Since the basic parameter t can vary somewhat depending on the theory, we present results for typical values  $g_c=10,50,100$  in the following.

5.3. Related variables irreducible susceptibility Im  $\widetilde{\chi}_{\rho\rho}$ , optical conductivity Re  $\bar{\sigma}$ , current susceptibility Im  $\widetilde{\chi}_{JJ}$ 

We next record a useful relation between a triad of variables defined below, that follows from conservation of charge. These variables are the dimensionless conductivity variable  $\operatorname{Re} \bar{\sigma}(\vec{q},\omega)$  is related to the physical (i.e. dimensional) conductivity through (see Eq. (E.17))

$$\operatorname{Re}\sigma(\vec{q},\omega) = \frac{h}{q_e^2 c_0} \operatorname{Re}\bar{\sigma}(\vec{q},\omega), \tag{80}$$

where  $c_0$  is the separation between two copper oxygen planes in the cuprates. Detailed results from the ECFL theory on the resistivity, optical conductivity and inelastic Raman cross sections have been

recently published by us in [15,20,21,23], over a wide set of parameters, but corresponding to the  $\vec{q}=0$  limit only. These are extended to finite  $\vec{q}$  here. Let us first note the relationships between the three sets of variables Re  $\bar{\sigma}(\vec{q},\omega)$ , Im  $\chi_{\parallel}(\vec{q},\omega)$  and Im  $\chi_{\rho\rho}(\vec{q},\omega)$ . Combining Eqs. (E.14), (40) we find

For 
$$|\vec{q}|a_0 \ll 1$$
,  $\operatorname{Im} \widetilde{\chi}_{JJ}(\vec{q}, \omega) = \frac{\omega^2}{|\vec{q}|^2} \operatorname{Im} \widetilde{\chi}_{\rho\rho}(\vec{q}, \omega)$ , (81)

which is a form of the charge conservation law. Combining further with Eq. (E.17)) we get the important relation valid in the regime  $|\vec{q}|a_0 \ll 1$ :

$$\operatorname{Re}\bar{\sigma}(\vec{q},\omega) = \frac{1}{\omega} \left( \frac{\operatorname{Im} \widetilde{\chi}_{JJ}(\vec{q},\omega)}{q_e^2 N_s} \right) = \frac{\omega}{|\vec{q}|^2} \left( \frac{\operatorname{Im} \widetilde{\chi}_{\rho\rho}(\vec{q},\omega)}{q_e^2 N_s} \right). \tag{82}$$

As mentioned above the electron diffraction experiments reported in [9,11,11] measure Im  $\widetilde{\chi}_{\rho\rho}(\vec{q},\omega)$  at essentially arbitrary  $\vec{q}$ . We point out below that the other two variables in Eq. (82) are also measurable, at least if we make suitable assumptions regarding the approximate correlation between Raman scattering intensities and the current susceptibility Im  $\widetilde{\chi}_{\parallel}(\vec{q},\omega)$ , at sufficiently low  $\vec{q}$ . After accounting for explicit  $\vec{q}$  dependent terms arising from the conservation laws, if the remaining  $\vec{q}$  dependence is assumed to be mild, then Eq. (82) acts as a constraint on Im  $\widetilde{\chi}_{\rho\rho}(\vec{q},\omega)$  for small non-zero  $\vec{q}$  as well. We discuss this relation extensively below in Section 6.7 with regard to the theoretical calculations, and comment about the  $\vec{q}$  dependent peaks in  $\omega$  of this triad of variables.

### 5.4. Characteristic frequency scale $\Omega_p(\vec{q})$ revisited

This turn-around occurs at the peak frequency  $\Omega_p(\vec{q})$  defined in Eq. (61). The magnitude of the turn-around frequency  $\Omega_p(\vec{q})$ , typically a small fraction of t can, depending upon the choice of the hopping parameter t, be very small. We can estimate this further as follows. Using Eqs. (58), (61) together with the expression for the first moment  $\widetilde{\omega}^{(1)}(\vec{q})$  in Eqs. (F.12), (F.14) and (F.15) we express  $\Omega_p(\vec{q})$  explicitly as a function of  $\vec{q}$ . At small  $\vec{q}$  this simplifies further to

$$\lim_{\vec{q}\to 0} \Omega_p(\vec{q}) = |\vec{q}| \sqrt{\frac{\mathcal{T}}{q_\rho^2}} \frac{d\mu}{dn},\tag{83}$$

where the velocity  $\sqrt{\frac{\mathcal{T}}{q_e^2}} \frac{d\mu}{dn}$  is determined by the ratio of  $\mathcal{T}$  Eq. (F.16) that shrinks as the density  $n \to 1$ , and the compressibility Fig. 3. We comment further on this turn-around in Sec. 6.7.

Given the interesting role played by this energy scale  $\Omega_p(\vec{q})$ , a natural question is whether it has a more direct origin and interpretation. For this purpose we construct a positive definite spectral-shape function  $\varphi(\vec{q},\omega)$  from the complex susceptibility  $\widetilde{\chi}_{\rho\rho}(\vec{q},\omega)$  as

$$\varphi(\vec{q},\omega) = \frac{1}{\widetilde{\chi}_{\rho\rho}(\vec{q},0)} \left[ \frac{\operatorname{Im} \widetilde{\chi}_{\rho\rho}(\vec{q},\omega)}{\pi \omega} \right]. \tag{84}$$

Using a dispersion relation for  $\widetilde{\chi}_{\rho\rho}(\vec{q},\omega)$  Eq. (F.7), we verify the normalization condition

$$\int_{-\infty}^{\infty} d\omega \, \varphi(\vec{q}, \omega) = 1,\tag{85}$$

and also the even-ness  $\varphi(\vec{q}, -\omega) = \varphi(\vec{q}, \omega)$ . The second frequency moment of this spectral-shape function is given by

$$\int_{-\infty}^{\infty} d\omega \,\omega^2 \,\varphi(\vec{q},\omega) = \Omega_p^2(\vec{q}),\tag{86}$$

where we used Eqs. (59), (F.7), (F.8) and (F.10) to relate the result of the integration to the expression in Eq. (61). Thus  $\Omega_p(\vec{q})$  provides a characterization of the dynamics of  $\widetilde{\chi}_{\rho\rho}(\vec{q},\omega)$ . As noted above, our theory identifies this energy as the peak frequency, or equivalently the turn-around scale for  $\mathrm{Im}\,\widetilde{\chi}_{\rho\rho}(\vec{q},\omega)$  (see Sec. 6.7).

In experiments a reasonable estimate of  $\Omega_p(\vec{q})$  might be obtained by an integration over a *finite* frequency window in Eq. (86), if  $\varphi(\vec{q}, \omega)$  falls off rapidly with  $\omega$  [28]. From Eq. (83), Eq. (86) and equation in [28], we see that this energy scale results from a ratio of two diminishing scales, the bandwidth reduction and the compressibility reduction, both due of the Gutzwiller-Hubbard correlations.

#### 6. Calculations, results and discussion

We first summarize the parameters used in our calculations. We calculate the Green's functions using the set of formulas summarized in Appendix A Eqs. (A.3)–(A.10), employing the set of band and model parameters

$$t = 0.45 \text{eV}, \ t' = -0.20 \, t, \ I = 0.17 \, t,$$
 (87)

The system sizes used in most of the presented calculations are

$$N_{\omega} = 2^{14}, L_{x} \times L_{y} = 64 \times 64 \text{ (correlated model)}$$
 (88)

where  $N_{\omega}$  is the number of  $\omega$  points in the frequency grid and  $L_x$ ,  $L_y$  are the dimensions of the 2-d lattice. For calculations of the reference uncorrelated model, we use bigger spatial grids  $L_x \times L_y = 128 \times 128$ . We present results at a few representative temperatures, and focus on two densities n=0.80 and n=0.85, corresponding to the well studied over-doped regime and optimally doped cases in the family of cuprate superconductors. We now present the results from this formalism, and provide some discussion of these.

### 6.1. Basic results from ECFL on spectral function, momentum distribution and compressibility

We begin by illustrating the basic results of the ECFL theory for  $A(\vec{k}, \omega)$  the single electron spectral function, and  $m_k$  the momentum distribution function, which display the strong redistribution of spectral weight from a Fermi gas due to correlations. This is followed by showing the compressibility within ECFL. The compressibility is reduced considerably from the Fermi gas due to Gutzwiller type correlations, as argued originally in [1,3].

- Fig. 1 shows the electronic spectral function  $A(k,\omega)$  obtained by solving for the ECFL Green's function by methods that are elaborated upon in Appendix (A). The quasiparticle weight  $Z_{k_F}$  (abbreviated as Z is seen to be very small Z=0.06,0.09 for T=99 K and T=297 K respectively. The area sum-rule for the lower Hubbard band spectral function reads as:  $\int d\omega A(\vec{k},\omega) = 1 \frac{n}{2}$ , it is satisfied by depleting the quasiparticle peak, and smearing it over a wide background. This redistribution of weight accounts for the broad and featureless background seen in the spectral functions, it is a reflection of the strong local correlations. The insets show the spectral function at  $k_F$  against  $\omega/t$ , over a wide energy scale. They show that the small area under the quasiparticle peak at  $\omega \sim 0$ , due to a tiny  $Z_{k_F}$ , is compensated by broad features at very high excitation energies  $\sim 10$ t. Analogous figures for the spectral function at other densities and temperatures over an wider energy window for this theory can be found in [15] (Figs. (1, 2)) The spectral width depends sensitively on T. This thermal sensitivity is a characteristic of the ECFL theory, where the effective Fermi temperature is much suppressed from the band value.
- In Fig. 2 we display the momentum distribution function  $m_k = \langle \widetilde{C}_{k\uparrow}^{\dagger} \widetilde{C}_{k\uparrow} \rangle$  found from Eq. (A.12), together with the analogous  $n_k$  for uncorrelated electrons. The reduced quasiparticle weight is also reflected in a small (Migdal) jump [2,5,38] in the momentum distribution function  $m_k$ . The ECFL theory satisfies the Luttinger–Ward theorem and hence the Fermi surface (FS) is unshifted by interactions. In this figure a drastic reduction of the quasiparticle weight  $Z_{k_F}$  is evident from the flattening of the correlated distribution  $m_k$  in this figure. Certain weighted averages of  $m_k$  are required for computing the function  $\frac{1}{tq_e^2}\kappa(\vec{q})$  (Eq. (20)), or upon using Eq. (F.12), the first moment  $\widetilde{\omega}^{(1)}(\vec{q})/t$ . These are tabulated in Table 1.

**Table 1** The averages used in Eq. (F.14) to calculate  $\kappa(\vec{q})$  in Fig. 6. The flattened distribution function  $m_k$  in Fig. 2 leads the much smaller values of these angular averages for the correlated metal.

n		Uncorrelated	Correlated
0.80	$\langle \cos k_x \rangle_{ave}$	0.188847	0.056881
	$\langle \cos k_x \cos k_y \rangle_{ave}$	0.032757	0.00661296
0.85	$\langle \cos k_x \rangle_{ave}$	0.190954	0.0400778
	$\langle \cos k_x \cos k_y \rangle_{ave}$	0.018181	-0.0079378

• In Fig. 3 we plot the compressibility using the thermodynamic result Eq. (E.5), as a function of hole doping  $\delta=1-n$ . Correlations are seen to suppress the compressibility as  $\delta$  decreases towards the insulating limit, relative to the compressibility of the free Fermi gas. We also show the static uniform limit of the susceptibility  $\frac{1}{q_e^2 N_s} \lim_{\vec{q} \to 0} \widetilde{\chi}_{\rho\rho}^{\rm Bub}(\vec{q}, 0)$  (Eq. (64)). If an exact calculation, going beyond the bubble approximation were possible, the two curves would coincide, thanks to the sumrule Eq. (E.1). We see that the discrepancy is quite small at low  $|\vec{q}|$ .

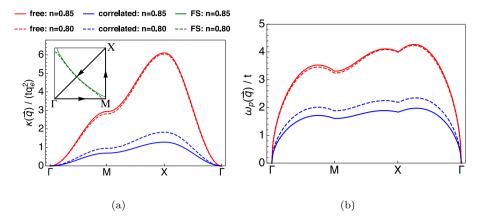
## 6.2. Static susceptibility and the first moment $\widetilde{\omega}^{(1)}(\vec{q})$ or $\kappa(\vec{q})$

- In Fig. 4 we display the wave vector dependence of the static charge susceptibility \$\tilde{\chi}\_{\rho \rho}(q, 0)\$ and compare with the bare (uncorrelated) static susceptibility using Eq. (45). Correlations are seen to suppress the magnitudes of the susceptibilities as expected. Somewhat unexpectedly, the relative locations of the three curves for the correlated system, corresponding to different direction in the k-space undergoes a reshuffle relative to the band susceptibilities. At small q, the Γ → M and M → X curves are inverted, and the Γ → X also flips.
- the  $\Gamma \to M$  and  $M \to X$  curves are inverted, and the  $\Gamma \to X$  also flips.

   In Fig. 5, we compare the dimensionless functions  $\frac{1}{tq_e^2}\kappa(\vec{q})$  from Eq. (20) and  $\frac{1}{tq_e^2N_s}\widetilde{\chi}_{WW}^{\text{Bub}}(\vec{q},0)$  from Eq. (65) plotted over the Brillouin zone. In Eq. (42) we noted that the identity of these objects is required in an exact theory. Fig. 5 verifies that the present calculation satisfies this identity exactly at small  $\vec{q}$ , and fairly well over the entire zone.
- In Fig. 6 we display  $\frac{1}{tq_e^2}\kappa(\vec{q})$  Eq. (20), which is equivalent to the first moment  $\widetilde{\omega}^{(1)}(\vec{q})/t$ , and also the 2-d plasmon spectrum(Eqs. (7), (E.7) and (E.12)). The plasmon displays the expected acoustic  $\sqrt{|\vec{q}|}$  behavior at low  $\vec{q}$  of 2-dimensional plasmons. This feature is followed by a broad continuum at an energy scale  $\omega_p \sim 1.50$ t, which is considerably lower than the energy scale without interactions.

### 6.3. Irreducible susceptibility $\operatorname{Im} \widetilde{\chi}_{\rho\rho}(\vec{q},\omega)$

- We next display in Fig. 7 results for the two successive approximations to the irreducible susceptibility  $\widetilde{\chi}^{(I)}$  in Eq. (74) and  $\widetilde{\chi}^{(II)}$  in Eq. (75). These are constructed using three building blocks (i) the static susceptibility  $\widetilde{\chi}_A(\vec{q},0)$  (ii) the plasma frequency  $\widetilde{\omega}^{(1)}$  and (iii) the self energy  $\Psi(\vec{q},\omega)$ . The first two are common, while the third, i.e. the self energy, distinguishes between the two approximations;  $\widetilde{\chi}^{(I)}$  uses the self energy  $\Psi_B(\vec{q},\omega)$  while  $\widetilde{\chi}^{(II)}$  uses self energy  $\Psi_B(\vec{q},\omega) + \delta \Psi_{QP}(\vec{q},\omega)$ . Panel (a) shows the imaginary part of these two self energies. From these objects we compute its real part using the causality condition Eq. (77). The real parts of these three susceptibilities are shown in panel (b,e,f). In comparing panels (c) and (e) we clearly see the linear in  $\omega$  regime near the origin due to the quasiparticle contribution, which in turn creates the double minimum in the real part seen in panels (b) and (f).
- In Fig. 8 panel (a) we display  $\operatorname{Im} \Psi_B$  (multiplied by a scale factor  $\widetilde{\omega}^{(1)}(\vec{q})$ ) at different  $\vec{q}$  as functions of  $\omega$ . We observe that these collapse to a single curve over the Brillouin zone, when multiplied by  $\widetilde{\omega}^{(1)}(\vec{q})$  (Eq. (F.4) and in Fig. (6.b). The other self energy,  $\operatorname{Im}\{\Psi_B + \delta\Psi_{QP}\}$  at different  $\vec{q}$  differ in the low  $\omega$  region, due to the presence of the quasi-particle contributions, but do collapse to a single curve at higher frequencies, as seen in panel (b)

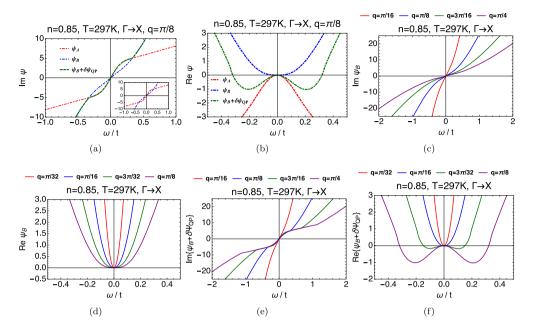


**Fig. 6.** (a) The function  $\frac{1}{tq_c^2}\kappa(\vec{q})$  (Eq. (20)), or upon using Eq. (F.12), the first moment  $\widetilde{\omega}^{(1)}(\vec{q})/t$  over the BZ (indicated in the inset) at T=297K. We used Eq. (F.14), at two densities n=0.85 (solid curves) and n=0.8 (dashed curves) for the uncorrelated (red) and correlated (blue) systems. Recall from Eqs. (F.10), (F.12), that  $\widetilde{\omega}^{(1)}(\vec{q})$  can in be inferred in principle from experiments by e.g. using Eqs. (F.7), (F.8). (b) The plasmon dispersion  $\omega_p(\vec{q})$  in 2-d from Eqs. (E.12), (E.7), (7) for the same parameters, and  $\varepsilon_\infty=4.5$  (i.e.  $g_c\sim11.5$ ), for the uncorrelated (red) and correlated (blue) systems. In the latter the characteristic  $\omega_p\propto |\vec{q}|^{\frac{1}{2}}$  behavior of 2-dimensional plasmons, is followed by a broad continuum at an energy scale  $\omega_p\sim1.5$ 0t, which is considerably lower than the energy scale without interactions. (For interpretation of the references to color in this figure legend, the reader is referred to the web version of this article.)

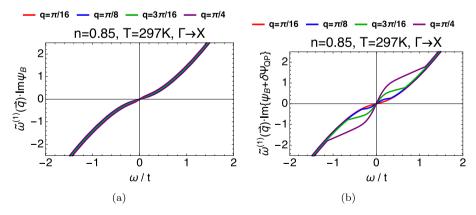
- In Fig. 9 we compare two approximations for the imaginary part of the irreducible (screened) susceptibilities  $\operatorname{Im} \widetilde{\chi}^{(l)}$  (solid red line) and  $\operatorname{Im} \widetilde{\chi}^{(l)}$  (blue dashed lines), i.e., Eqs. (74), (75). As expected the quasiparticle contribution at low frequencies is roughly linear in  $\omega$ . If we neglect that regime, the two approximations lead to similar results, as seen for  $\omega \gtrsim 0.40t$ . The inset shows that the corresponding non-interacting complex susceptibility (see Eq. (45)) for the same parameters, extends to much higher frequencies  $\omega/t$ , and have different vertical scales and shapes.
- In Fig. 10 we show the  $\vec{q}$ ,  $\omega$  variation of the imaginary part of the irreducible susceptibility  $\operatorname{Im} \widetilde{\chi}^{(II)}$  Eq. (75). We show the density and temperature evolutions of the screened susceptibility approximations  $\widetilde{\chi}^{(I)}$  (dashed) and  $\widetilde{\chi}^{(II)}$  (solid) over the ranges n=0.8, 0.85 and T=99, 198, 297 K in the direction  $\Gamma \to X$  (see Fig. 10). In all cases we observe that the high  $\omega$  fall off of  $\operatorname{Im} \widetilde{\chi}$  is  $\sim \frac{1}{\omega^2}$ , while the curves turn-around at low frequencies to vanish as  $\omega \to 0$ . The significant features from the  $\operatorname{Im} \widetilde{\chi}^{(I)}$  (in Eq. (74)) are qualitatively similar. Each curve exhibits a  $\vec{q}$  dependent peak at an energy  $\Omega_p(\vec{q})$  from Eq. (61). The peak shifts towards lower energies as q is reduced, and for a fixed q the intensity drops rapidly with a modest increase of T. The peak energy is a (measurable) characteristic energy scale, and discussed further in Figs. 15 and 16. We also note the approximately  $\sim \frac{1}{\omega^2}$  falloff of this function beyond the peak frequency. This falloff is similar to that seen in experiments [9–11], and we correlate this behavior with that seen in optical conductivity and the current–current susceptibility in Fig. 15. We discuss the connection with a related feature observed Raman scattering below in Section 6.6.

### 6.4. Dielectric function $\varepsilon(\vec{q}, \omega)$

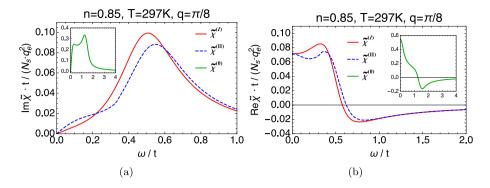
• In Fig. 11 we display the approximate dielectric functions, computed from Eqs. (78), (79), in the form of  $-\mathrm{Im}\frac{1}{\varepsilon(\bar{q},\omega)}$  at two different values of the Coulomb coupling  $g_c$ . The effective Coulomb coupling constant  $g_c$  Eq. (79) involves a combination of material parameters t,  $a_0$ ,  $\varepsilon_\infty$ . In the BSCCO material used in the experiments of [9,10], using  $t\sim 0.45$  eV,  $a_0\sim 3.81$ Å and  $\varepsilon_\infty\sim 4.5$ , we find  $g_c\sim 11.5$ , while using  $t\sim 0.16$  eV gives  $g_c\sim 32.0$ . We provide results for a few typical



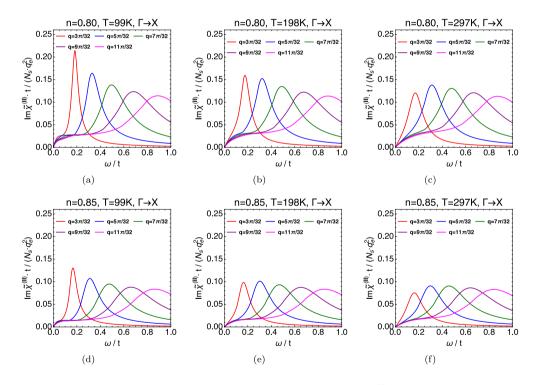
**Fig. 7.** The different panels illustrate the complex self energies  $\Psi(\vec{q},\omega)$ , relevant for the two successive approximations to  $\widetilde{\chi}^{(l,B)}$ , at a typical density n=0.85 and temperature T=297 K. The susceptibilities  $\widetilde{\chi}^{(l)}$  in Eq. (74) and  $\widetilde{\chi}^{(B)}$  in Eq. (75) are constructed using the self energies  $\Psi_B(\vec{q},\omega)$  and  $\Psi_B(\vec{q},\omega) + \delta \Psi_{QP}(\vec{q},\omega)$  respectively. In panel (a) at  $\vec{q} = \{\pi/8,\pi/8\}$  we show  $\Psi_A''$  (red-dotted) and  $\Psi_B''$  (blue-dotted), as well as the imaginary part of the third self energy  $\Psi_B + \delta \Psi_{QP}$  (green-dotted). For  $\omega > 0$  the latter is obtained by taking the larger of  $\text{Im}\Psi_A$  and  $\text{Im}\Psi_B$ , while for  $\omega < 0$  we use the oddness of  $\text{Im}\Psi$  to flip the curve. The imaginary part of  $\Psi_B(\vec{q},\omega) + \delta \Psi_{QP}(\vec{q},\omega)$  captures the quasiparticle part contained in  $\text{Im}\Psi_A(\vec{q},\omega)$  at low  $\omega$ , but otherwise is the same as  $\text{Im}\Psi_B$ . The real parts are calculated using the causality relation Eq. (77). The real parts of these three susceptibilities are shown in panel (b). Panels (c) and (d) show the real and imaginary parts of  $\Psi_B$  at a few typical values of  $\vec{q}$ . Similar plots for  $\Psi_B + \delta \Psi_{QP}$  are shown in panels (e) and (f). In comparing panels (c) and (e), we see the linear in  $\omega$  regime near the origin due to the quasiparticle contribution, which in turn creates the double minimum in the real part seen in panels (b) and (f).



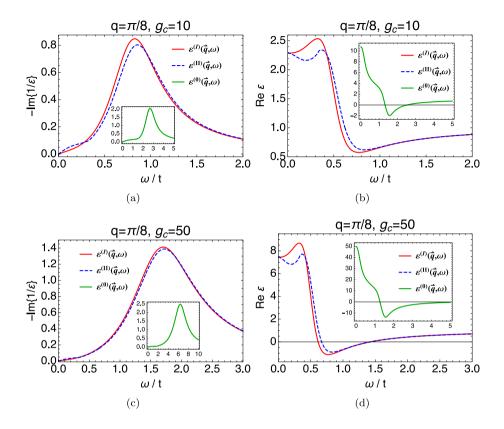
**Fig. 8.** (a) The imaginary part of the self energy  $\Psi_B(\vec{q},\omega)$  (Eq. (70) and in Fig. 7) relevant to  $\widetilde{\chi}^{(l)}$ , at different values of  $\vec{q}=(q,q)$  (in  $\Gamma\to X$  direction) are seen to collapse to a single curve, when scaled by the first moment  $\widetilde{\omega}^{(1)}(\vec{q})$  (Eq. (F.4) and in Fig. 6.(b)). (b For  $\Psi_B(\vec{q},\omega)+\delta\Psi_{\mathbb{Q}^p}(\vec{q},\omega)$  relevant to  $\widetilde{\chi}^{(l)}$ , the imaginary part of this self-energy also coincides, but only at high frequencies beyond the energy scale of the quasiparticle excitations.



**Fig. 9.** A comparison between the (**a**) imaginary and (**b**) real parts of the irreducible susceptibilities  $\widetilde{\chi}^{(I)}$  in red (using  $\Psi_B(\overline{q},\omega)$  in Eq. (74)), and  $\widetilde{\chi}^{(II)}$  in dotted-blue (using  $\Psi_B + \delta \Psi_{QP}$  in Eq. (75)). Note that a quasiparticle (linear in  $\omega$ ) contribution is visible in (**a**) at low frequencies. If we neglect that regime, the two approximations lead to similar results for  $\omega \gtrsim 0.40t$ . The inset shows that the corresponding non-interacting complex susceptibility given in Eq. (45) for the same parameters extend to much higher frequencies  $\omega/t$ , and have different vertical scales and shapes.



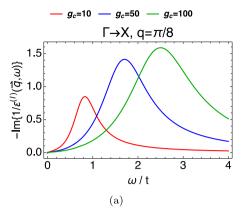
**Fig. 10.** The  $\vec{q}$ ,  $\omega$  variation of the imaginary part of the irreducible susceptibility Im  $\widetilde{\chi}^{(I)}$  Eq. (75). The significant features from the Im  $\widetilde{\chi}^{(I)}$  (in Eq. (74)) are qualitatively similar, and hence omitted. The figures are at densities n=0.8, 0.85 at temperatures T=99, 198, 297K in the  $\Gamma\to X$  direction where  $\vec{q}=(q,q)$ . Other directions in the BZ give similar results for small  $|\vec{q}|$ , as one might expect. Each curve exhibits a  $\vec{q}$  dependent peak at an energy  $\Omega_p(\vec{q})\sim\Omega(\vec{q},0)$  from Eq. (61). The peak shifts towards lower energies as q is reduced, and for a fixed q the intensity drops rapidly with a modest increase of T. The peak energy is a (measurable) characteristic energy scale, and discussed further in Fig. 16.



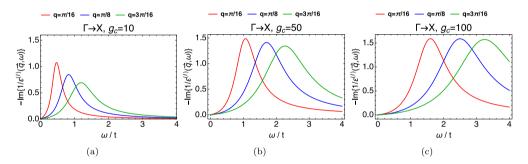
**Fig. 11.** The dielectric functions  $\varepsilon^{(I,II)}(\vec{q},\omega)$  and their inverse from Eq. (78) for a system at n=0.85 and T=297 K, with  $\vec{q}=(q,q)$  along  $\Gamma\to X$ . The insets show the corresponding curves for the RPA approximation (obtained by using Eq. (45) for  $\widetilde{\chi}$  in Eq. (78)) with the same hopping parameters. In obtaining  $\varepsilon^{(I,II)}(\vec{q},\omega)$  from  $\widetilde{\chi}$  in Eq. (78), we require the effective Coulomb coupling constant  $g_c$  Eq. (79) involving a combination of material parameters t,  $a_0$ ,  $\varepsilon_\infty$ . In the BSCCO material used in the experiments of [9,10], using  $t \sim 0.45$  eV,  $a_0 \sim 3.81$  Å and  $\varepsilon_\infty \sim 4.5$ , we find  $g_c \sim 11.5$ , while using  $t \sim 0.16$  eV gives  $g_c \sim 32.0$ . We provide results for a few typical values of this parameter, since the basic parameters vary for different materials. Here panel (a), (c) is the imaginary part while panel (b), (d) is the real part for  $g_c = 10$ , 50 respectively. The curves  $\text{Re } \varepsilon^{(I,II)}$  do not vanish in this range at  $g_c = 10$  (panel(b)), while they do so when  $g_c = 50$  (panel(d)). This is unlike plasmon in weakly interacting electron gas for both  $g_c$  as seen in the insets. In the latter, as discussed in textbooks Ref. [39], a zero crossing of  $\text{Re } \varepsilon(\vec{q},\omega)$  determines the plasmon frequency, which is also visible as a peak in  $\text{Im } \frac{1}{\varepsilon}$ .

values of this parameter, since the basic parameters vary for different materials. The variable  $-\mathrm{Im} \frac{1}{\varepsilon(\vec{q},\omega)}$  is directly measured in (inelastic) electron loss type experiments in typical metallic systems. The significance of this variable is that any peaks signify plasmons. We also show the calculated Re  $\varepsilon(\vec{q},\omega)$ , which is also used to identify plasmons through its zero crossing in certain optical experiments. From this figure we note that unlike in the RPA calculation [10,39] for uncorrelated materials, Re{ $\varepsilon$ } crosses the zero line only for large  $g_c$ .

• In Figs. 12 and 13, we show the imaginary part of inverse dielectric function (Eq. (78)) at n=0.85 and T=297 K over the ranges  $q=\pi/16$ ,  $\pi/8$ ,  $3\pi/16$  with  $\vec{q}=\{q,q\}$ . We also illustrate the dependence on  $g_c$  using  $g_c=10$ , 50, 100. We note that when  $g_c$  is large, the peaks are broadened out considerably and pushed out to higher energies, as compared to smaller  $g_c$ .



**Fig. 12.** Imaginary part of inverse dielectric function (Eq. (78)) at n=0.85 and T=297 K with  $\vec{q}=\{q,q\}$  at representative values of the Coulomb coupling  $g_c$  Eq. (79). The peaks in the  $\Gamma \to M$  direction are similar at low  $\vec{q}$ . The variation with q at given  $g_c$  is shown in Fig. 13.



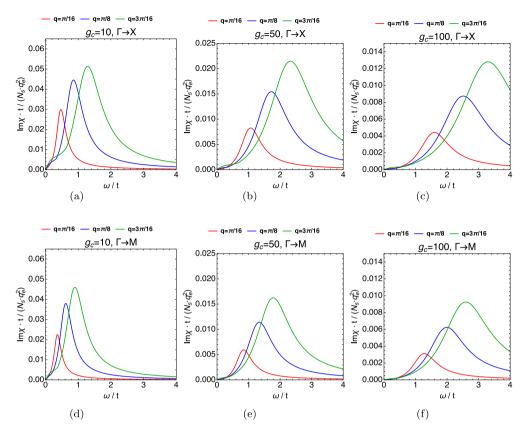
**Fig. 13.** The  $\vec{q} = \{q, q\}$  variation of imaginary part of inverse dielectric function (Eq. (78)) at n = 0.85 and T = 297 K at representative values of the Coulomb coupling  $g_c$  Eq. (79). As  $g_c$  increases, we note a shift of peaks to higher frequencies as well as a broadening.

# 6.5. Reducible susceptibility $\chi_{\rho\rho}(\vec{q},\omega)$

• In Fig. 14 we show the reducible susceptibility Im  $\chi_{\rho\rho}$ . From Eq. (B.6) we note that Im  $\chi_{\rho\rho}$  is the most directly accessible (i.e. raw) object in inelastic electron scattering experiments, and therefore of considerable interest. It is related to  $-\text{Im}\{1/\varepsilon\}$  plotted in Figs. 11–13 via the relation Im  $\chi_{\rho\rho} = -\frac{q_e^2}{V_q^2}$  Im  $\{1/\varepsilon\}$  from Eq. (30). The peaks are located at the same frequencies, since the factor connecting them is independent of  $\omega$ . We note that its connection with the irreducible susceptibility,

$$\operatorname{Im} \chi_{\rho\rho}(\vec{q},\omega) = \frac{\operatorname{Im} \widetilde{\chi}_{\rho\rho}(\vec{q},\omega)}{\{1 + \frac{V_{\vec{q}}}{q_{\rho}^{2}} \operatorname{Re} \widetilde{\chi}_{\rho\rho}(\vec{q},\omega)\}^{2} + \{\frac{V_{\vec{q}}}{q_{\rho}^{2}} \operatorname{Im} \widetilde{\chi}_{\rho\rho}(\vec{q},\omega)\}^{2}},$$
(89)

involves an  $\omega$  and (Coulomb constant)  $g_c$  (Eq. (79)) dependent denominator. This term causes the peaks of  $\operatorname{Im}\chi_{\rho\rho}$  to be shifted upwards substantially with respect to those of  $\operatorname{Im}\chi_{\rho\rho}$ . The shift is also strongly dependent on the Coulomb constant  $g_c$  Eq. (79), as seen in Fig. 13. The peaks in the reducible susceptibility Fig. 14 or of Figs. 11–13 are at  $\omega \sim t$  while those of the irreducible susceptibility in Fig. 10 are at about  $\omega \sim 0.15t$  at similar wave vectors. Here we also note a decrease in magnitude of the peak height as  $q \to 0$ . This is a direct consequence of the conservation of charge, and serves as a constraint on experiments.



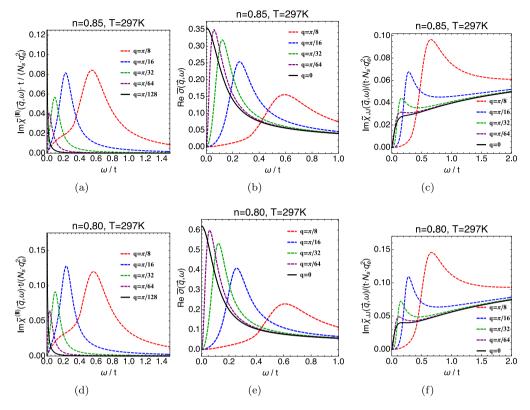
**Fig. 14.** The reducible (i.e. unscreened) susceptibility Im  $\chi_{\rho\rho}$  (Eq. (32)) at n=0.85 and T=297 K. We note from Eq. (B.6) that this is the most directly accessible object in experiments. Panels (a,b,c) show wavevectors  $\vec{q}=\{q,q\}$  and panels (d,e,f) show wavevectors  $\vec{q}=\{q,0\}$  at three values of q, using representative values of the Coulomb coupling  $g_c$  Eq. (79). Results using  $\tilde{\chi}^{(1)}$  are similar apart from the region of smallest  $\omega$ , and omitted for brevity. In all panels the peak magnitudes decrease as  $q\to 0$ , as a consequence of the conservation of charge. We observe that as  $g_c$  increases, the peaks in Im  $\chi_{\rho\rho}$  are broadened and pushed to higher energies, as also seen in Fig. 13.

The theoretical calculation of either approximation to the screened susceptibility  $\widetilde{\chi}_{\rho\rho}$  does not depend on  $g_c$ , while the unscreened  $\chi_{\rho\rho}$  (inferred from Eq. (32) or Eq. (89)) does so. This implies that uncertainties in the theory or in  $g_c$  are magnified in  $\chi_{\rho\rho}$ . In this sense we might say that  $\widetilde{\chi}_{\rho\rho}$  is the raw theoretical variable.

It is amusing to note that experiments face a converse of the theoretical problem. The measured scattering intensity yields the reducible susceptibility  $\chi_{\rho\rho}(\vec{q},\omega)$ , and the extraction of the screened susceptibility  $\widetilde{\chi}_{\rho\rho}(\vec{q},\omega)$  requires amongst other assumptions, an estimate of the material dependent Coulomb coupling  $g_c$  (from Eqs. (78), (79)). This observation motivates our exploration of a varying the values of  $g_c$ . In Fig. 14 we observe that when  $g_c$  is large, the peaks in Im  $\chi_{\rho\rho}$  are broadened out considerably and pushed out to higher energies.

# 6.6. The variables Im $\widetilde{\chi}_{\rho\rho}$ , Re $\bar{\sigma}$ and Im $\widetilde{\chi}_{||}$

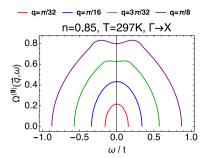
• In Fig. 15 we display these closely related triad of variables,  $\operatorname{Im} \widetilde{\chi}_{\rho\rho}(\vec{q},\omega)$ ,  $\operatorname{Re} \bar{\sigma}(\vec{q},\omega)$  and  $\operatorname{Im} \widetilde{\chi}_{IJ}(\vec{q},\omega)$ , which are related through Eq. (82). Panels (**a,d**) display the density susceptibility  $\operatorname{Im} \widetilde{\chi}_{\rho\rho}^{(II)}(\vec{q},\omega)$  (Eqs. (75), (72)), panels (**b,e**) display the dimensionless conductivity  $\operatorname{Re} \bar{\sigma}$  (Eqs. (80), (E.13) and (E.17)), and panels (**c,f**) display the current susceptibility  $\operatorname{Im} \widetilde{\chi}_{IJ}$ 



**Fig. 15.** Three variables  $\text{Im}_{\chi,\rho}^{(II)}(\vec{q},\omega)$ , Re  $\bar{\sigma}(\vec{q},\omega)$  and  $\text{Im}_{\chi,l}^{\infty}(\vec{q},\omega)$ , closely interrelated through Eq. (82), each exhibiting peaks as functions of  $\omega$ , are compared at T=297K, and n=0.85 and n=0.80. The wavevector  $\vec{q}=(q,q)$  lies along  $\Gamma\to X$ . This computation used  $L_x\times L_y=128\times 128$ . Panels (**a,d**) display the density susceptibility Im  $\chi_{l,l}^{(II)}(\vec{q},\omega)$  (Eqs. (75), (72)), panels (**b,e**) display the dimensionless conductivity Re  $\bar{\sigma}$  (Eqs. (80), (E.13), (E.17)), and panels (**c,f**) display the current susceptibility Im  $\chi_{l,l}^{(II)}$  (Eqs. (E.14), (81)) with the displayed prefactors. Temporarily ignoring constants t,  $N_s$ ,  $q_e$ , the variable in panel (b) is obtained from the variable in panel (a) by multiplying with  $\omega$  Similar considerations hold for panels (d,e,f). The flattening of the curves for Im  $\chi_{l,l}^{(II)}$  for all  $\bar{q}$  beyond the peak imply that Im  $\chi_{\rho,\rho}^{(II)}$  falls off as  $1/\omega^2$  in that region. Such a feature was already noted in current experiments [9–11]. The solid black lines for  $\bar{q}=0$  in panels (**b,e**) and (**c,f**) are separately computed using the current vertex as defined by Eq. (2) of Ref. [23].

(Eqs. (E.14), (81)) with the displayed prefactors. Temporarily ignoring constants t,  $N_s$ ,  $q_e$ , the variable in panel (b) is obtained from the variable in panel (a) by multiplying with  $\omega/q^2$ , and the variable in panel (c) is obtained from that in panel (b) by multiplying with  $\omega$ . Similar considerations hold for panels (d,e,f). The multiplicative factor changes the low  $\omega$  behavior of the three variables, and it also affects the location of the peak frequencies are slightly shifted from the theoretical  $\Omega_p(\vec{q})$  Eq. (61). We explore this shift more closely in the following section. The evolution of the theoretically calculated  $\text{Im}_{\widetilde{\chi}}$  is quite complex at low  $\vec{q}$ ,  $\omega$ . On the other hand the theoretical conductivity  $\text{Re}\,\bar{\sigma}$  and the current–current susceptibility  $\text{Im}_{\widetilde{\chi}JJ}$  evolve relatively more smoothly with  $\vec{q}$ . From this observation we expect that these curves might serve as guides for interpolation in  $\vec{q}$ .

The above observation suggests that Raman scattering experiments and optical conductivity experiments, which probe small  $\vec{q}$ , could be useful. Assuming smoothness in  $\vec{q}$ , these experiments can be perhaps useful in constraining the inelastic electron scattering data. Firstly we note that non-resonant inelastic Raman scattering data in the  $B_{2g}$  geometry (e.g. see Fig. 6 of [25]) shows a close correspondence with optical experiments [24,25]. Assuming this relation



**Fig. 16.** The characteristic energy scale  $\Omega(\vec{q},\omega)$  Eq. (58) in units of t. Here  $\Omega^{(II)}$  is found from the peak frequency using Eq. (75). Here n=0.85 and T=297 K and  $\vec{q}=(q,q)$ . The peaks in Im  $\widetilde{\chi}_{\rho\rho}(\vec{q},\omega)$  are found from Eq. (60), or approximately at the energy  $\Omega_p(\vec{q})\sim\Omega(\vec{q},0)$ , i.e. the  $\omega=0$  intercept in the above curves. The intercepts therefore represent the peak energy scale observed in Fig. 10.

one can obtain a rough estimate of  $\widetilde{\chi}_{JJ}$  from Raman measurements [24,25,40]. The flattening of the theoretical curves for  $\operatorname{Im} \widetilde{\chi}_{JJ}$  for all  $\vec{q}$  beyond the peak, also seen in Raman data of [25] at low  $\vec{q}$ , imply that  $\operatorname{Im} \widetilde{\chi}_{\rho\rho}$  falls off as  $1/\omega^2$  beyond any features. This is consistent with the observations in current experiments [9–11], at essentially any  $\vec{q}$ .

Another interesting variable is the (independently measurable) optical conductivity at  $\vec{q}=0$ , which in turns evolves continuously from transport measurements at  $\omega=0$ . The present theoretical calculations show a smooth evolution with  $\vec{q}$  above the peak at  $\Omega_p(\vec{q})$  [41]. Therefore a systematic comparison at a set of  $\vec{q}$  of the Re  $\bar{\sigma}(\vec{q},\omega)$  deduced from Im $\tilde{\chi}(\vec{q},\omega)$  (by multiplying with  $\omega/|\vec{q}|^2$ ), with the optical conductivity Re  $\bar{\sigma}(0,\omega)$  could be most helpful. One advantage is that the deduced Re  $\bar{\sigma}(\vec{q},\omega)$  is expected to be more stable than Im $\tilde{\chi}_{\rho\rho}$  against low  $\omega$  excitations or noise, and hence more stable.

# 6.7. The energy scale $\Omega_p(\vec{q})$ and peak frequencies in $\operatorname{Im} \widetilde{\chi}_{\rho\rho}$ , $\operatorname{Re} \bar{\sigma}$ and $\operatorname{Im} \widetilde{\chi}_{JJ}$

- In Fig. 16 we display the energy scale  $\Omega(\vec{q},\omega)$  Eq. (58) in units of t using Eq. (75). The peaks in Im  $\widetilde{\chi}_{\rho\rho}(\vec{q},\omega)$ , denoted by  $\Omega_p(\vec{q})$  (Eq. (61)), are roughly given by  $\Omega_p(\vec{q}) \sim \Omega(\vec{q},0)$  i.e. the  $\omega=0$  intercept in the above curves. The intercepts therefore represent the peak energy scale observed in Fig. 10. Experimentally  $\Omega_p(\vec{q})$  can be inferred from a turn-around feature observed in the plots of Im  $\widetilde{\chi}_{\rho\rho}(\vec{q},\omega)$ , and potentially also in experiments. An explicit expression for the important energy scale  $\Omega_p(\vec{q})$  in the limit of small  $\vec{q}$  is given in Section 5.4 and Eq. (83). In those sections we also provide an alternate and direct argument that leads to this scale, starting from the normalized spectral function of density fluctuations  $\varphi(\vec{q},\omega)$  Eq. (84).
- In Fig. 17 we show the approximate theoretical peak energy scale  $\Omega_p(\vec{q})$  (Eqs. (61), (86)) and the width of the peaks  $\Gamma_p(\vec{q})$  (Eq. (62)). These two scales are enough to reconstruct the peak in the irreducible susceptibility Im  $\widetilde{\chi}_{\rho\rho}$  using Eq. (63), at least roughly. This plot indicates a peak structure for small  $\vec{q}$ . For higher q the breadth exceeds the peak frequency, as seen explicitly in Figs. 10 and 15.
- In Fig. 18, we show the approximate theoretical peak frequency  $\Omega_p(\vec{q})$  (red) Eqs. (61), (86) and the exact peak frequencies extracted numerically from Fig. 15 for Im  $\widetilde{\chi}_{\rho\rho}$  (blue), Re  $\bar{\sigma}$  (green) and Im  $\widetilde{\chi}_{JJ}$  (purple), with  $\vec{q}=\pi\{q,q\}$ . At the lowest  $\vec{q}=\{\pi/64,\pi/64\}$ , for n=0.85 and T=297 K the exact peak energy (blue) is  $\sim 0.027$ t, i.e. about a half of the approximate result (red). With t=0.45 eV this gives a peak energy  $\sim 12$  meV, which seems to be at the threshold of currently available resolution.

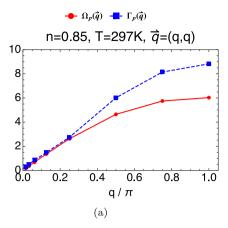


Fig. 17. The approximate theoretical peak energy scale  $\Omega_p(\vec{q})$  (Eqs. (61), (86)) (obtained by setting  $\Omega(\vec{q},\omega\to 0)$ ) and the width of the peaks  $\Gamma_p(\vec{q})$  (Eq. (62)). These two scales are enough to reconstruct the peak in the irreducible susceptibility Im  $\widetilde{\chi}_{\rho\rho}$  using Eq. (63). This plot indicates a peak structure for small  $\vec{q}$ . For higher q the breadth exceeds the peak frequency, as seen explicitly in Figs. 10, 15.  $\Omega_p$  are  $\Gamma_p$  are calculated using  $\widetilde{\omega}^{(1)} = \widetilde{\omega}_g^{(1)}$ , the thermodynamic variable  $\frac{dn}{d\mu}$  (Fig. 3). Additionally  $\Gamma_p$  uses  $\Psi = \Psi_B + \delta \Psi_{QP}$ , where the self energy is defined from the susceptibility  $\widetilde{\chi}_{\rho\rho}$  in Eqs. (56), (58), (59). These computations use  $L_x \times L_y = 128 \times 128$ , n = 0.85, T = 297 K and  $\vec{q} = (q,q)$  along  $\Gamma \to X$ .

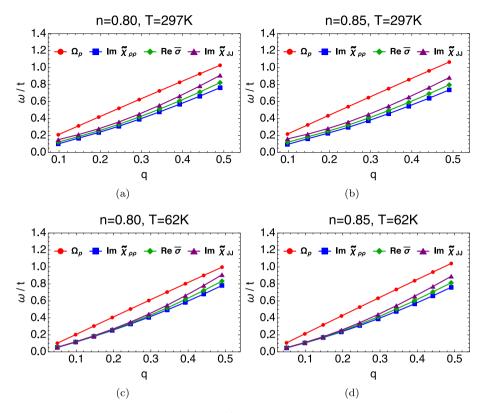
#### 7. Conclusions and discussion

The plasmon energy  $\omega_p(\vec{q})$  can be extracted in several distinct ways. We have discussed two methods already, from the peaks in  $-\text{Im}(\frac{1}{\varepsilon(\vec{q},\omega)})$ , or from the zeros of Re  $\varepsilon(\vec{q},\omega)$  as seen in Figs. 11 and 12. There is yet another possibility, namely from a measurement of the first frequency moment of the structure function  $S(\vec{q},\omega)$  as in Eqs. (F.10), (F.12). Here the frequency integration must be large enough to contain all the weight from the primary band containing the Fermi level, but small enough to exclude interband effects. This balance is familiar from studies of optical conductivity in cuprates [42], where satisfying the various versions of the f-sumrule involves parallel issues.

The results for Im  $\widetilde{\chi}_{\rho\rho}(\vec{q},\omega)$  presented in Fig. 10 display a slow fall off for  $\omega > \Omega_p$  over a substantial range. This behavior is similar to the fall off seen experimentally [10,11]. From Eq. (82) this implies that the current susceptibility Im  $\widetilde{\chi}_{IJ}(\vec{q},\omega)$  should flatten out in the same  $\omega$  range. This is indeed seen in Fig. 15 in panels (a,c). We should note that in the panels (b,d) of this figure, the conductivity shows a related sluggish fall off with  $\omega$ , consistent with Eq. (82).

In the region  $|\omega| \leq \Omega_p(\vec{q})$ , our calculations show that the quasiparticle contribution to  $\operatorname{Im} \widetilde{\chi}_{\rho\rho}(\vec{q},\omega)$  leads to a linear in  $\omega$  behavior, as seen in the contrast between the two plots in Fig. 9, and in all the low  $\vec{q}$  plots of in Fig. 10. A low magnitude of  $Z_{K_F}$ , as in the ECFL theory makes the linear regime small, but remain non-zero, and hence worth looking for in data.

Finally we believe that extracting systematically the energy scale  $\Omega_p(\vec{q})$  for a range of small  $\vec{q}$  values is an important task for future experimental studies. In addition to tracking the peaks of the imaginary parts of the various susceptibilities noted in Eq. (82), as well as Fig. 15 and related figures, approximately evaluating the formula for the first frequency moment Eq. (86) and equation in [28] using data could provide a useful alternative. It is possibly a difficult task if the  $\Omega_p(\vec{q})$  is not sufficiently larger than the experimental resolution, and if other sources such as phonons contribute strongly to the scattering intensity. Such a study would provide insight into the nature of the metallic state in the cuprates.



**Fig. 18.** The approximate theoretical peak frequency  $\Omega_p(\vec{q})$  (red) Eqs. (61), (86) and the exact peak frequencies extracted from Fig. 15 for Im  $\widetilde{\chi}_{\rho\rho}$  (blue), Re  $\bar{\sigma}$  (green) and Im  $\widetilde{\chi}_{ll}$  (purple), with  $\vec{q}=\pi\{q,q\}$ . This computation used  $L_x \times L_y = 128 \times 128$ . The lowest frequency is at  $q=\pi/64$  and found to be 0.031t, 0.027t, 0.052t, 0.046t for panels (a,b,c,d) respectively. If we choose t=0.45 eV, the lowest values of the peak energies lie between 12 meV and 21 meV. (For interpretation of the references to color in this figure legend, the reader is referred to the web version of this article.)

#### **CRediT authorship contribution statement**

**B. Sriram Shastry:** Conceptualized this calculation, Did most of the analytical work, Writing and finalizing the manuscript. **Michael Arciniaga:** Performed all the computations in the paper, Contributed to the initial versions of the manuscript.

### **Declaration of competing interest**

The authors declare that they have no known competing financial interests or personal relationships that could have appeared to influence the work reported in this paper.

### Acknowledgments

We thank P. Abbamonte for a helpful communication. The work at UCSC was supported by the US Department of Energy (DOE), Office of Science, Basic Energy Sciences (BES), under Award No. DE-FG02-06ER46319. The computation was done on the comet in XSEDE [43] (TG-DMR170044) supported by National Science Foundation, United States of America Grant Number ACI-1053575.

# Appendix A. Summary of ECFL Green's function $\mathcal G$

The  $\mathcal{O}(\lambda^2)$  approximation of the ECFL equations determining the Green's function for the t-J model has been discussed earlier in our papers Refs. [14,15,20,21], so we provide a very short summary of the equations used. In the ECFL theory, the one-electron Green's function  $\mathcal{G}$  is found using the Schwinger method [14], and expressed as a product of an auxiliary Green's function  $\mathbf{g}$  and a "caparison" function  $\widetilde{\mu}$ :

$$G(k) = \mathbf{g}(k) \times \widetilde{\mu}(k) \tag{A.1}$$

where  $k \equiv (\vec{k}, i\omega_k)$ , and  $\omega_k = (2k+1)\pi k_B T$  is the Fermionic Matsubara frequency and subscript k is an integer. The auxiliary  $\mathbf{g}(k)$  is a Fermi-liquid type Green's function. The Schwinger equation of motion for the physical Green's function can be symbolically written as [14,15,20,21]

$$\left(\mathbf{g}_0^{-1} - \lambda \hat{X} - \lambda Y_1\right)$$
.  $\mathcal{G} = \delta \left(\mathbf{1} - \lambda \gamma\right)$ . (A.2)

where  $\hat{X}$  represents a functional derivative and  $Y_1$  describes a Hartree-type energy. Here  $\lambda$  is an expansion parameter and set equal to unity after retaining all second order terms. The non-canonical nature of the Gutzwiller projected operators leads to the term  $(1 - \lambda \gamma)$  on the right hand side, this would be just 1 for canonical electrons. The decomposition in Eq. (A.1) circumvents this problem since **g** is constructed so as to satisfy a canonical equation [14].

To second order (in  $\lambda$ ) the ECFL equations [15,20,21] are found to be

$$\widetilde{\mu}(k) = 1 - \lambda \frac{n}{2} + \lambda \psi(k) \tag{A.3}$$

$$\mathbf{g}^{-1}(k) = i\omega_k + \mu - \epsilon_{\vec{k}} + \lambda \frac{n}{2} \epsilon_{\vec{k}} - \lambda \phi(k)$$
(A.4)

where  $\mu$  is the chemical potential and  $\epsilon_{\vec{k}}$  is the bare band energy Eq. (F.13) and  $\psi(k)$  is the second self-energy. The self-energy  $\phi(k)$  factors out as  $\phi(k) = \chi(k) + \epsilon_{\vec{k}}' \psi(k)$  where  $\chi(k)$  is another function defined below,  $\epsilon_{\vec{k}}' = \epsilon_{\vec{k}} - u_0/2$ , where  $u_0$  is a Lagrange multiplier. Both  $\mu$  and  $u_0$  are determined by constraining the number of electrons defined respectively using  $\mathcal G$  and  $\mathbf g$  on Eq. (A.11). The two self-energies functions  $\psi$  and  $\chi$  expanded formally in  $\lambda$  to second order approximation  $\mathcal O(\lambda^2)$  are  $\psi = \psi_{[0]} + \lambda \psi_{[1]} + \cdots$  and  $\chi = \chi_{[0]} + \lambda \chi_{[1]} + \cdots$ . The expression for these self-energies in the expansion are

$$\psi_{[0]}(k) = 0, \quad \chi_{[0]}(k) = -\frac{1}{N_s} \sum_{p} \left( \epsilon_{\vec{p}}' + \frac{1}{2} J_{\vec{k} - \vec{p}} \right) \mathbf{g}(p) e^{i\omega_p 0^+}$$
(A.5)

where we used the abbreviation

$$\sum_{k} = \frac{1}{\beta} \sum_{\vec{k} \in \mathcal{V}},\tag{A.6}$$

with  $N_s$  the number of lattice sites, and

$$\psi_{[1]}(k) = -\frac{1}{N_s^2} \sum_{pq} \left( \epsilon_{\vec{p}}' + \epsilon_{\vec{q}}' + J_{\vec{k}-\vec{p}} \right) \mathbf{g}(p) \mathbf{g}(q) \mathbf{g}(p+q-k)$$
(A.7)

$$\chi_{[1]}(k) = -\frac{1}{N_s^2} \sum_{pq} \left( \epsilon_{\vec{p}}' + \epsilon_{\vec{q}}' + J_{\vec{k} - \vec{q}} \right) \left( \epsilon_{\vec{p} + \vec{q} - \vec{k}}' + J_{\vec{k} - \vec{p}} \right)$$

$$\times \mathbf{g}(p) \mathbf{g}(q) \mathbf{g}(p + q - k)$$
(A.8)

where  $J_{\vec{q}}$  is the Fourier transform of  $J_{ij}$ . With  $\lambda \to 1$ , the expressions for the  $\mathcal{O}(\lambda^2)$  ECFL equations

$$\widetilde{\mu}(k) = 1 - \frac{n}{2} + \psi(k) \tag{A.9}$$

$$\mathbf{g}^{-1}(k) = i\omega_k + \mu - \epsilon_{\vec{k}} + \frac{n}{2} \epsilon_{\vec{k}} - \chi_{[0]}(k) - \chi_{[1]}(k) - \epsilon_{\vec{p}}^* \psi_{[1]}(k) . \tag{A.10}$$

We can determine the two chemical potentials  $\mu$  and  $u_0$  by satisfying the following number sum rules

$$\frac{1}{N_s} \sum_{k} \mathbf{g}(k) e^{i\omega_k 0^+} = \frac{n}{2} = \frac{1}{N_s} \sum_{k} \mathcal{G}(k) e^{i\omega_k 0^+} , \qquad (A.11)$$

where n is the particle density. The momentum distribution function  $m_{\vec{k}}$  is found from  $\mathcal{G}$  using

$$m_{\vec{k}} = \langle \widetilde{C}_{\vec{k}}^{\dagger} \widetilde{C}_{\vec{k}} \rangle = \frac{1}{\beta} \sum_{i\omega_k} \mathcal{G}(\vec{k}, i\omega_k) e^{i\omega_k 0^+}$$
(A.12)

We find the spectral function  $A(\vec{k}, \omega) = -1/\pi \text{Im } \mathcal{G}(k)$  by analytically continuing (i.e.,  $i\omega_k \to \omega + i\eta$ ) and by solving Eq. (A.1) and Eqs. (A.5)–(A.11) iteratively. We also note the useful spectral representation expressing  $\mathcal{G}$  in terms of A:

$$\mathcal{G}(\vec{k}, i\omega_n) = \int_{-\infty}^{\infty} d\nu \, \frac{A(k, \nu)}{i\omega_n - \nu}. \tag{A.13}$$

### Appendix B. Susceptibilities and the structure function

Our focus is on the charge susceptibility and the related structure function, and hence we first summarize some standard results [5,38,39,44]. Let us define the susceptibility of any pair of operators A, B as

$$\chi_{AB}(\omega + i\eta) = i \int_0^\infty dt \ e^{i\omega t - \eta t} \langle [A(t), B(0)] \rangle \tag{B.1}$$

where  $\eta=0^+$  is a positive infinitesimal,  $A(t)=e^{iHt}Ae^{-iHt}$ , and the brackets denote the usual thermal average. Its causal nature allows us to write a spectral representation

$$\chi_{AB}(\omega + i\eta) = -\frac{1}{\pi} \int_{-\infty}^{\infty} d\nu \frac{\chi_{AB}''(\nu)}{\omega - \nu + i\eta}.$$
 (B.2)

By integration over t we find the usual expression for the structure function

$$S_{AB}(\omega) = \int_{-\infty}^{\infty} \frac{dt}{2\pi} e^{i\omega t} \langle A(t)B(0) \rangle, \tag{B.3}$$

and

$$S_{AB}(\omega) = \frac{1}{\pi} \frac{\chi_{AB}^{\prime\prime}(\omega)}{1 - e^{-\beta\omega}}.$$
(B.4)

In order to obtain the charge density structure function  $S_{\rho\rho}(\vec{q},\omega)$ , we must calculate the charge susceptibility  $\chi_{\rho\rho}$  defined from Eq. (B.1) as

$$A = \rho_{\vec{q}} = q_e \sum_{\vec{k}\sigma} \widetilde{C}_{\vec{k}\sigma}^{\dagger} \widetilde{C}_{\vec{k}+\vec{q}\sigma}, \text{ and } B = \rho_{-\vec{q}} = A^{\dagger},$$
(B.5)

where  $q_e = -|e|$  is the electron charge.  $S_{\rho\rho}(\vec{q},\omega)$  is a very important object since it is obtained directly from experimentally determined electron scattering intensity, with energy transfer  $\hbar\omega$  and momentum transfer  $\hbar\vec{q}$ . From this object, the reducible susceptibility  $\chi''_{\rho\rho}(\vec{q},\omega)$  can be obtained using the fact that it is an odd function of  $\omega$ . Hence

$$\chi_{\rho\rho}^{"}(\vec{q},\omega) = \pi \left( S_{\rho\rho}(\vec{q},\omega) - S_{\rho\rho}(\vec{q},-\omega) \right). \tag{B.6}$$

In real space we write the local charge density  $\rho_m$  at site m as

$$\rho_m \equiv q_e n_m, \text{ and } \rho_m = \frac{1}{N_s} \sum_q e^{i\vec{q}.\vec{r}_m} \rho_{\vec{q}}, \tag{B.7}$$

where  $N_s$  is the number of lattice sites. For our calculations it is more convenient to evaluate the imaginary time object and its Fourier transform

$$\chi_{AB}(\tau) = \langle T_{\tau}A(\tau)B(0)\rangle, \text{ and } \chi_{AB}(i\Omega_{\nu}) = \frac{1}{2} \int_{-\beta}^{\beta} d\tau e^{i\Omega_{\nu}\tau} \chi_{AB}(\tau),$$
(B.8)

where  $\Omega_{\nu}=\frac{2\pi}{\beta}\nu$  and  $\nu=0,\pm 1,\pm 2,\ldots$  We can use analytic continuation  $i\Omega_{\nu}\to\omega+i0^+$  to obtain the physical susceptibility  $\chi_{AB}(\omega+i\eta)$  Eq. (B.1) from Eq. (B.8).

### Appendix C. Reducible susceptibility $\chi$ from $\mathcal{G}$

We next turn to calculation of the susceptibilities from the electronic Green's functions. For this purpose we need to calculate the Green's functions in the presence of external potentials, and taking the derivatives we can find the susceptibilities. Although this procedure might be familiar to most readers, we summarize the steps below for completeness. In order to calculate the Green's functions for this model, we add an imaginary time  $\tau$  dependent external potential (or source term)  $\mathcal A$  to the definition of thermal averages. The expectation of an arbitrary observable  $Q(\tau_1,\ldots)$ , composed e.g. of a product of several (imaginary) time ordered Heisenberg picture operators, is written in the notation

$$\langle \langle Q(\tau_1, \ldots) \rangle \rangle = Tr \ P_{\beta} \ T_{\tau} \{ e^{-A} Q(\tau_1, \ldots) \}. \tag{C.1}$$

Here  $T_{\tau}$  is the time-ordering operator, an external potential term  $\mathcal{A} = \int_0^{\beta} d\tau \mathcal{A}(\tau)$ , and  $P_{\beta} = e^{-\beta H}/Tr\left(e^{-\beta H}T_{\tau}e^{-\mathcal{A}}\right)$  is the Boltzmann weight factor including  $\mathcal{A}$ . Here  $\mathcal{A}(\tau)$  is a sum of two terms,  $\mathcal{A}_{\mathcal{V}}(\tau)$  involving a density-spin dependent external potential  $\mathcal{V}$ , and  $\mathcal{A}_{uv}(\tau)$  involving external potentials  $u_m(\tau)$ ,  $v_m(\tau)$  coupling to the charge and the W variables of Eqs. (10), (11). These are given by

$$\mathcal{A}_{\mathcal{V}}(\tau) = \sum_{i} \mathcal{V}_{i}^{\sigma_{i}\sigma_{j}}(\tau)\widetilde{C}_{i\sigma_{i}}^{\dagger}(\tau)\widetilde{C}_{i\sigma_{j}}(\tau)$$

$$\mathcal{A}_{uv}(\tau) = \sum_{m} (u_{m}(\tau)\rho_{m}(\tau) + v_{m}(\tau)W_{m}(\tau)). \tag{C.2}$$

At the end of the calculations, the external potentials V, u, v are switched off, so that the average in Eq. (C.1) reduces to the standard thermal average. We can find the equation of motion for the electron Green's function

$$\mathcal{G}_{i\sigma_i j\sigma_j}(\tau, \tau') = -\langle \langle \widetilde{C}_{i\sigma_i}(\tau) \widetilde{C}_{i\sigma_i}^{\dagger}(\tau') \rangle \rangle \tag{C.3}$$

by standard methods described in literature. In particular by using the identity valid for any operator Q and external potential taken to be  $v_i$  for illustration:

$$TrP_{\beta}T_{\tau}\{e^{-A}Q_{i}(\tau')W_{j}(\tau)\} = \langle\langle Q_{i}(\tau')\rangle\rangle \ \langle\langle W_{j}(\tau)\rangle\rangle - \frac{\delta}{\delta v_{i}(\tau)}\langle\langle Q_{i}(\tau')\rangle\rangle$$
 (C.4)

we can reduce higher order Green's functions to functional derivatives of the lower order ones. A straightforward calculation using the method described in [14] gives the exact functional differential equation satisfied by  $\mathcal{G}$ . Let us define

$$\gamma_{\sigma_{i}\sigma_{j}}(i,\tau) = \sigma_{i}\sigma_{j}\langle\langle\widetilde{C}_{i\bar{\sigma}_{i}}^{\dagger}(\tau)\widetilde{C}_{i\bar{\sigma}_{j}}(\tau)\rangle\rangle 
\mathcal{D}_{\sigma_{i}\sigma_{j}}(i,\tau) = \sigma_{i}\sigma_{j}\frac{\delta}{\delta \mathcal{V}_{i}^{\bar{\sigma}_{i}\bar{\sigma}_{j}}(\tau)},$$
(C.5)

the non-interacting Green's function  $G_0$  including all the external potentials:

$$G_{0i\sigma_{i}j\sigma_{j}}^{-1} = \delta_{ij}\delta_{\sigma_{i}\sigma_{j}}\left(\mu - \partial_{\tau_{i}}\right) + t_{ij}\delta_{\sigma_{i}\sigma_{j}} - \delta_{ij}\mathcal{V}_{i}^{\sigma_{i}\sigma_{j}}$$
$$- q_{e}u_{i}\delta_{ij} - iq_{e}(v_{i} - v_{i})t_{ij}, \tag{C.6}$$

the standard Hartree type Y variables from [14]

$$Y_{i\sigma_{i}j\sigma_{j}} = t_{ij}\gamma_{\sigma_{i}\sigma_{j}}(i, \tau_{i}) - \delta_{ij}\frac{1}{2}\sum_{k}J_{ik}\gamma_{\sigma_{i}\sigma_{j}}(k, \tau_{i}) + \delta_{ij}\sum_{l}V_{il}\langle\langle n_{l}(\tau_{i})\rangle\rangle$$
(C.7)

and the X type functional derivative terms

$$X_{i\sigma_{i}j\sigma_{j}} = -t_{ij}\mathcal{D}_{\sigma_{i}\sigma_{j}}(i) + \delta_{ij}\frac{1}{2}\sum_{k}J_{ik}\mathcal{D}_{\sigma_{i}\sigma_{j}}(k,\tau_{i})$$
$$-q_{e}\delta_{ij}\sum_{k}V_{il}\frac{\delta}{\delta u_{l}(\tau_{i})}.$$
(C.8)

In the equations Eqs. (C.6)–(C.8) a factor of  $\delta(\tau_i - \tau_j)$  right-multiplying all the terms has been suppressed for brevity. We find the exact equation for  $\mathcal{G}$  in a compact form by using a repeated spin index summation notation as:

$$(G_{0i\sigma_{i}j\sigma_{j}}^{-1} - Y_{i\sigma_{i}j\sigma_{j}} - X_{i\sigma_{i}j\sigma_{j}})\mathcal{G}_{j\sigma_{j}f\sigma_{f}}(\tau_{i}, \tau_{f})$$

$$= \delta(\tau_{i} - \tau_{f})\delta_{if}(\delta_{\sigma_{i}\sigma_{f}} - \gamma_{\sigma_{i}\sigma_{f}}(i, \tau_{i})). \tag{C.9}$$

The expressions for Y in Eq. (C.7) and X in Eq. (C.8) reduce to the corresponding equations for the pure t-J model in [15,20,21], if we drop the Coulomb terms in the last lines, i.e.  $V_{il} \rightarrow 0$ , and also drop the source terms with u and v in the last line of Eq. (C.6). Following standard practice for Coulomb interactions [5], an implicit neutralizing background term cancels the divergence of the q = 0 component of the last Hartree-type term in Y in Eq. (C.7).

In terms of the Green's function, the expectation value of the density and the W-variables are found as

$$\langle\langle \rho_{m}(\tau)\rangle\rangle = \sum_{if\sigma} \gamma_{\rho}(i, f; m) \mathcal{G}_{\sigma\sigma}(i\tau, f\tau^{+})$$
(C.10)

$$\langle\langle W_m(\tau)\rangle\rangle = \sum_{if\sigma} \gamma_W(i,f;m) \mathcal{G}_{\sigma\sigma}(i\tau,f\tau^+)$$
(C.11)

where we introduced the bare vertices for the charge  $\rho$  and the divergence of current W:

$$\gamma_{\rho}(i,f;m) \equiv q_{e}\delta_{i,m}\delta_{f,m} = -\frac{\delta}{\delta u_{m}(\tau)}G_{0i\sigma_{i}f\sigma_{f}}^{-1} 
\gamma_{W}(i,f;m) \equiv iq_{e}t_{if}(\delta_{i,m} - \delta_{f,m}) = -\frac{\delta}{\delta v_{m}(\tau)}G_{0i\sigma_{i}f\sigma_{f}}^{-1}.$$
(C.12)

Using Eq. (C.4) we write down the four relevant susceptibilities in real space:

$$\chi_{\rho\rho}(i\tau_{i}j\tau_{j}) = -\frac{\delta}{\delta u_{j}(\tau_{j})} \sum_{lm\sigma} \gamma_{\rho}(l, m; i) \mathcal{G}_{\sigma\sigma}(l\tau_{i}, m\tau_{i}^{+})$$

$$\chi_{WW}(i\tau_{i}j\tau_{j}) = -\frac{\delta}{\delta v_{j}(\tau_{j})} \sum_{lm\sigma} \gamma_{W}(l, m; i) \mathcal{G}_{\sigma\sigma}(l\tau_{i}, m\tau_{i}^{+})$$

$$\chi_{\rho W}(i\tau_{i}j\tau_{j}) = -\frac{\delta}{\delta v_{j}(\tau_{j})} \sum_{lm\sigma} \gamma_{\rho}(l, m; i) \mathcal{G}_{\sigma\sigma}(l\tau_{i}, m\tau_{i}^{+})$$

$$\chi_{W\rho}(i\tau_i j\tau_j) = -\frac{\delta}{\delta u_j(\tau_j)} \sum_{lm\sigma} \gamma_W(l, m; i) \mathcal{G}_{\sigma\sigma}(l\tau_i, m\tau_i^+)$$
(C.13)

To compress the notation we introduce Greek symbols  $\mu$ ,  $\nu$  taking two values, with  $\mu = \{\rho, W\}$ , with  $\rho$  denoting charge and W denoting the W-variable (divergence of current). The two bare vertices  $\gamma_{\rho}$  and  $\gamma_{W}$  in Eq. (C.12) can now be represented by  $\gamma_{\mu}$ , and the external potentials by  $w_{\mu}$  with  $w_{\rho}(i\tau_{i}) = u_{i}(\tau_{i})$  and  $w_{W}(i\tau_{i}) = v_{i}(\tau_{i})$ . The four relations in Eq. (C.13) can then be compactly written as

$$\chi_{\mu\nu}(i\tau_{i}j\tau_{j}) = -\frac{\delta}{\delta w_{\nu}(j\tau_{j})} \sum_{lm\sigma} \gamma_{\mu}(l,m;i) \mathcal{G}_{\sigma\sigma}(l\tau_{i},m\tau_{i}^{+}). \tag{C.14}$$

# Appendix D. Irreducible susceptibility $\tilde{\chi}$ from $\mathcal{G}$

In order to treat the most important effect of long-ranged Coulomb interactions, we must first account for screening. In the case of the electron gas this is achieved by introducing screened vertices and their Feynman diagram definitions in the enlightening discussion in Nozières book [5] and useful summaries in [27,33]. The projected electrons lack Feynman diagrams and require an alternate treatment. More fundamentally the non-canonical nature of the projected electrons creates an obstacle for defining reasonable vertex operators [14], which tend to free vertices at high frequencies. This situation prevents us from borrowing Nozières treatment of screening, and an adaptation is necessary. For this purpose a more general discussion is provided here, working directly with the susceptibilities instead of the vertices.

The main qualitative idea behind our treatment of screening, is to eliminate the long-ranged Hartree-type Coulomb term in the self energy Y appearing on the last line of Eq. (C.7). This term is absorbed into the redefined external potential term  $q_e\tilde{u}_i$  in the non-interacting Green's function Eq. (C.6). We define a screened external potential

$$q_e \tilde{u}_i(\tau) = q_e u_i(\tau) + \sum_l V_{il} \langle \langle n_l(\tau) \rangle \rangle. \tag{D.1}$$

The Green's function is unchanged since we merely shifted the location of the Hartree-type term in Eq. (C.9). We may now regard the Green's function as a functional of  $\tilde{u}_i$  rather than  $u_i$ . With this modification, we can use a chain rule for taking derivatives

$$\frac{\delta}{\delta u_{i}(\tau_{i})} = \frac{\delta}{\delta \tilde{u}_{i}(\tau_{i})} + \sum_{j} \int_{0}^{\beta} d\tau_{j} \frac{\delta \tilde{u}_{j}(\tau_{j})}{\delta u_{i}(\tau_{i})} \frac{\delta}{\delta \tilde{u}_{j}(\tau_{j})}$$

$$= \frac{\delta}{\delta \tilde{u}_{i}(\tau_{i})} - \frac{1}{q_{e}^{2}} \sum_{i} \int_{0}^{\beta} d\tau_{j} V_{ij} \chi_{\rho\rho}(j\tau_{j}, i\tau_{i}) \frac{\delta}{\delta \tilde{u}_{j}(\tau_{j})}.$$
(D.2)

Here the partial derivative  $\frac{\delta}{\delta \tilde{u}_i(\tau_i)}$  is taken at fixed values of  $\tilde{u}_i$ , where  $i \neq j$ .

In order to take the derivatives  $\frac{\delta}{\delta v_i}$  in Eq. (C.13), we should note that a variation of  $v_i$  also induces a variation in  $\tilde{u}_i$ , which depend on it through the second term in Eq. (D.1). We can account for this dependence by defining a screened set of potentials  $\{\tilde{v}_i\}$ , which are independent of  $\tilde{u}_i$ .

The derivatives with respect to  $v_i$  are relatable to the derivatives with respect to  $\tilde{v}_i$  and  $\tilde{u}_i$  through the chain rule:

$$\frac{\delta}{\delta v_{i}(\tau_{i})} = \frac{\delta}{\delta \tilde{v}_{i}(\tau_{i})} + \sum_{j} \int_{0}^{\beta} d\tau_{j} \frac{\delta \tilde{u}_{j}(\tau_{j})}{\delta v_{i}(\tau_{i})} \frac{\delta}{\delta \tilde{u}_{j}(\tau_{j})}$$

$$= \frac{\delta}{\delta \tilde{v}_{i}(\tau_{i})} - \frac{1}{q_{e}^{2}} \sum_{j} \int_{0}^{\beta} d\tau_{j} V_{ij} \chi_{\rho W}(j\tau_{j}, i\tau_{i}) \frac{\delta}{\delta \tilde{u}_{j}(\tau_{j})}.$$
(D.3)

The second term captures the non-local variation of the  $\tilde{u}_j$  by changing  $v_i$  that is evident in Eq. (D.1). Therefore for computing the susceptibilities in Eq. (C.13) and Eq. (C.14), we can replace

the derivatives with respect to the independent sets of external potentials  $\{u_j, v_j\}$  by another independent set of potentials  $\{\tilde{u}_i, \tilde{v}_i\}$  related by Eq. (D.3).

Combining Eq. (D.2) and Eq. (D.3) we write

$$\frac{\delta}{\delta w_{\nu}(i\tau_{i})} = \frac{\delta}{\delta \tilde{w}_{\nu}(i\tau_{i})} - \frac{1}{q_{e}^{2}} \sum_{i} \int_{0}^{\beta} d\tau_{j} V_{ij} \chi_{\rho\nu}(j\tau_{j}, i\tau_{i}) \frac{\delta}{\delta \tilde{u}_{j}(\tau_{j})}. \tag{D.4}$$

To summarize the above discussion, the Green's functions of the theory, while Eq. (C.9) is unchanged, Eqs. (C.6)–(C.8) are now functionals of the variables  $\tilde{u}_i$ ,  $\tilde{v}_i$ ,

$$G_{0i\sigma_{i}j\sigma_{j}}^{-1} = \delta_{ij}\delta_{\sigma_{i}\sigma_{j}}\left(\mu - \delta_{\tau_{i}}\right) + t_{ij}\delta_{\sigma_{i}\sigma_{j}} - \delta_{ij}\mathcal{V}_{i}^{\sigma_{i}\sigma_{j}}$$

$$- q_{e}\tilde{u}_{i} - iq_{e}(\tilde{v}_{i} - \tilde{v}_{j})t_{ij},$$

$$Y_{i\sigma_{i}j\sigma_{j}} = t_{ij}\gamma_{\sigma_{i}\sigma_{j}}(i\tau_{i}) - \delta_{ij}\frac{1}{2}\sum_{k}J_{ik}\gamma_{\sigma_{i}\sigma_{j}}(k\tau_{i})$$
(D.5)

$$X_{i\sigma_{i}j\sigma_{j}} = -t_{ij}\mathcal{D}_{\sigma_{i}\sigma_{j}}(i) + \delta_{ij}\frac{1}{2}\sum_{k}J_{ik}\mathcal{D}_{\sigma_{i}\sigma_{j}}(k\tau_{i})$$
$$-q_{e}\delta_{ij}\sum_{l}V_{il}\frac{\delta}{\delta u_{l}(\tau_{i})},$$
 (D.6)

where the derivative  $\frac{\delta}{\delta u_l(\tau_i)}$  in the last term, can be eliminated using Eq. (D.2). The Hartree type approximations made below throws out this last term completely, and hence we skip the details. We now denote the set of four screened susceptibilities  $\widetilde{\chi}_{\mu\nu}$  in the form of Eq. (C.14)

$$\widetilde{\chi}_{\mu\nu}(i\tau_i, j\tau_j) = -\frac{\delta}{\delta \widetilde{w}_{\nu}(j\tau_j)} \sum_{lm\sigma} \gamma_{\mu}(l, m; i) \mathcal{G}_{\sigma\sigma}(l\tau_i, m\tau_i^+)$$
(D.7)

where  $\tilde{w}_{\mu}$  is either  $\tilde{u}$  or  $\tilde{v}$ . Using the chain rules Eq. (D.4) we find the important result connecting the unscreened and screened susceptibilities

$$\chi_{\mu\nu}(i\tau_{i},j\tau_{j}) = \widetilde{\chi}_{\mu\nu}(i\tau_{i},j\tau_{j}) -\frac{1}{q_{e}^{2}} \sum_{m} \int_{0}^{\beta} d\tau_{m} V_{im} \widetilde{\chi}_{\mu\rho}(i\tau_{i},m\tau_{m}) \chi_{\rho\nu}(m\tau_{m},j\tau_{j})$$
(D.8)

Upon switching off the external potentials we recover translation invariance, and on taking the Fourier transform of this equation, we find an algebraic equation at each  $q \equiv \{\vec{q}, i\Omega\}$ 

$$\chi_{\mu\nu}(q) = \widetilde{\chi}_{\mu\nu}(q) - \frac{1}{q_e^2} V(\vec{q}) \widetilde{\chi}_{\mu\rho}(q) \chi_{\rho\nu}(q). \tag{D.9}$$

This can be solved for all the components and displays the screened nature of the resulting susceptibilities. The density-density response  $\chi_{\rho\rho}$  is simplest since all terms on the right have the same subscripts. Gathering terms  $\chi_{\mu\nu}(q)$  on the left, we find

$$\chi_{\rho\rho}(q) = \frac{\widetilde{\chi}_{\rho\rho}(q)}{\varepsilon(q)},\tag{D.10}$$

where dielectric function is given (exactly) by

$$\varepsilon(q) \equiv \varepsilon(\vec{q}, \omega) = 1 + \frac{1}{q_z^2} V(\vec{q}) \widetilde{\chi}_{\rho\rho}(\vec{q}, \omega), \tag{D.11}$$

with the Coulomb potential given by Eqs. (6), (7). Proceeding similarly we find the other three susceptibilities in terms of their screened counterparts as

$$\chi_{\rho W}(q) = \frac{\widetilde{\chi}_{\rho W}(q)}{\varepsilon(q)},\tag{D.12}$$

$$\chi_{W\rho}(q) = \frac{\widetilde{\chi}_{W\rho}(q)}{\varepsilon(q)},\tag{D.13}$$

$$\chi_{WW}(q) = \widetilde{\chi}_{WW}(q) - \frac{V(\vec{q})}{q_e^2 \varepsilon(q)} \widetilde{\chi}_{W\rho}(q) \widetilde{\chi}_{\rho W}(q). \tag{D.14}$$

## Appendix E. Low and high $\omega$ limits of $\varepsilon(\vec{q}, \omega)$

### E.1. Low $\omega$ : Static screening and compressibility

At low frequencies  $\omega \to 0$  and in the long-wavelength limit  $|\vec{q}| \ll 1$ , the screened susceptibility  $\widetilde{\chi}_{\rho\rho}$  defined in Eq. (C.14) equals the thermodynamic derivative

$$\lim_{q \to 0} \lim_{\omega \to 0} \widetilde{\chi}_{\rho q \rho - q}(\vec{q}, \omega) = q_e^2 \frac{dn}{d\mu} N_s. \tag{E.1}$$

In view of the connection with the compressibility Eq. (E.5), this is often called the *compressibility sum-rule*. To see this we note that a space independent  $-q_e\tilde{u}$  is *additive* to the chemical potential  $\mu$  in Eq. (D.6), and since the nominally divergent Hartree term is removed in defining  $\tilde{u}$  the uniform limit is safely taken. This gives the compressibility sum-rule, i.e., the screening limit of the dielectric constant [1,3,5]

$$\lim_{q \to 0} \lim_{\omega \to 0} \varepsilon(\vec{q}, \omega) = 1 + V(\vec{q}) N_{s} \frac{dn}{d\mu}$$
(E.2)

Thus in 3-d and 2-d we get the exact result:

$$\varepsilon \to 1 + \frac{q_s^2}{|\vec{q}|^2}, \quad (3-d) \text{ with } q_s^2 = \frac{4\pi q_e^2}{\varepsilon_\infty} \frac{dn}{d\mu}$$
 (E.3)

$$\varepsilon \to 1 + \frac{q_s}{|\vec{q}|}, \quad \text{(2-d) with } q_s = \frac{2\pi q_e^2}{\varepsilon_\infty} \frac{dn}{d\mu}$$
 (E.4)

Using the thermodynamic relation for compressibility  $\chi_{comp}$ 

$$\chi_{comp} = \frac{1}{n^2} \frac{dn}{d\mu},\tag{E.5}$$

the screening length  $\lambda_s = 2\pi/q_s$  can thus be related to the compressibility  $\chi_{comp}$ .

Strongly correlated systems near half filling display a reduced compressibility, and are therefore expected to show very poor screening, i.e.,  $\lambda_s \gg 1$  (we set the lattice constant  $a_0 = 1$ ).

### E.2. High $\omega$ : Plasmon dispersion in $\varepsilon(q)$

In the limit  $\omega\gg t$  the behavior of the dielectric function is easily read off from Eq. (44). Neglecting  $\frac{\widetilde{\chi}_{WW}(\overline{q},\omega)}{\widetilde{\chi}_{WW}(\overline{q},0)}$  compared to unity, we get

$$\lim_{\omega \gg t} \varepsilon(\vec{q}, \omega) = 1 - \frac{\omega_p^2(\vec{q})}{\omega^2}.$$
 (E.6)

In both 3-d and 2-d, the plasma frequency is given in terms of  $\kappa$  by

$$\omega_p^2(\vec{q}) = \frac{N_s}{q_a^2} V(\vec{q}) \kappa(\vec{q}). \tag{E.7}$$

In 3-d the plasma frequency can be written using Eq. (20) and Eq. (6) as

$$\omega_p^2(\vec{q}) = \frac{8\pi q_e^2}{\varepsilon_\infty |\vec{q}|^2} \frac{1}{N_s} \sum_{k\sigma} (\varepsilon_{\vec{k}+\vec{q}} - \varepsilon_{\vec{k}}) (\widetilde{C}_{\vec{k}\sigma}^\dagger \widetilde{C}_{\vec{k}+\vec{q}\sigma}). \tag{E.8}$$

In the long wavelength limit we find

$$\lim_{q \to 0} \omega_p^2(\vec{q}) = \frac{4\pi q_e^2}{\varepsilon_\infty} \frac{1}{N_s} \sum_{k\sigma} (\frac{d^2 \varepsilon_{\vec{k}}}{dk_\chi^2}) \langle \widetilde{C}_{\vec{k}\sigma}^{\dagger} \widetilde{C}_{\vec{k}\sigma} \rangle = \frac{4\pi}{\varepsilon_\infty} \mathcal{T}, \tag{E.9}$$

where we used Eq. (22) in the last line. For quadratic dispersion  $\varepsilon_k = |\vec{k}|^2/(2\ m)$ , we get the familiar expression  $\omega_p^2 = \frac{4\pi\,nq_e^2}{m\varepsilon_\infty}$ . The f-sumrule Eq. (23) is expressible in terms of the plasma frequency as

$$\int_{-\infty}^{\infty} \frac{d\omega}{\pi} \operatorname{Re} \sigma(\omega) = \frac{\varepsilon_{\infty}}{4\pi} \omega_p^2(0). \tag{E.10}$$

In 2-d using Eq. (20) and Eq. (7) we obtain the acoustic plasmon energy

$$\omega_p^2(\vec{q}) = \frac{4\pi q_e^2}{\varepsilon_\infty |\vec{q}|} \frac{1}{N_s} \sum_{k\sigma} (\varepsilon_{\vec{k}+\vec{q}} - \varepsilon_{\vec{k}}) \langle \widetilde{C}_{\vec{k}\sigma}^{\dagger} \widetilde{C}_{\vec{k}+\vec{q}\sigma} \rangle$$
 (E.11)

$$\lim_{q \to 0} \omega_p^2(\vec{q}) = |\vec{q}| \times \frac{2\pi q_e^2}{\varepsilon_\infty} \frac{1}{N_s} \sum_{k_\sigma} (\frac{d^2 \varepsilon_{\vec{k}}}{dk_\chi^2}) \langle \widetilde{C}_{\vec{k}\sigma}^\dagger \widetilde{C}_{\vec{k}\sigma} \rangle = |\vec{q}| \times \frac{2\pi}{\varepsilon_\infty} \mathcal{T}. \tag{E.12}$$

For quadratic dispersion this reduces to  $\omega_p^2 = |\vec{q}| \times \frac{2\pi n q_e^2}{m\varepsilon_\infty}$ . This implies that the plasmon mode, found as the zero of the dielectric function is gapless in 2-d with a dispersion  $\omega_q \propto \sqrt{q}$ , as opposed to the usual gapless mode in 3-d.

Let us note that the effect of Gutzwiller type short range correlations is seen most directly in expressions for  $\mathcal{T}$  in Eq. (F.16) and in Fig. 6. We discuss in Appendix F.2 the connection of this result with the first frequency sum rule for the electron structure function.

### E.3. The resistivity formula

We note that the formula in Eq. (44) also gives the correct resistivity formula used in studies of the t-J model. Let us first examine the 3-dimensional case with a cubic unit cell, and assume that the electric field polarization is longitudinal, i.e. the current is along  $\vec{q}$ . From the usual relation between the induced current and the polarization  $\vec{J}_{ind} = \vec{P}$ , and  $\vec{P} = \frac{1}{4\pi}(\vec{D} - \vec{E})$  combined with the constitutive relations  $\vec{J}_{ind} = \sigma \vec{E}$  and  $\vec{D} = \varepsilon \vec{E}$  we obtain  $\sigma(q) = \frac{\omega}{4\pi i}(\varepsilon(q) - 1)$  and on using Eq. (44)

$$\sigma(\vec{q},\omega) = \frac{i}{|\vec{q}|^2 \omega} \left( \kappa(q) - \frac{1}{N_s} \widetilde{\chi}_{WW}(q) \right). \tag{E.13}$$

In the uniform limit  $q \to 0$  we note from Eq. (13) that  $W_q \to -i\vec{q}.\vec{J}_q$  and  $W_{-q} \to i\vec{q}.\vec{J}_{-q}$ ; therefore

For 
$$|\vec{q}|a_0 \ll 1$$
,  $\widetilde{\chi}_{JJ}(\vec{q},\omega) = \frac{1}{|\vec{q}|^2} \widetilde{\chi}_{WW}(\vec{q},\omega)$ . (E.14)

This is the screened analog of Eq. (17). In the limit  $\vec{q} = 0$ , there is no distinction between longitudinal and transverse response, and hence using Eq. (22) we get the conductivity accessible in optical experiments

$$\sigma(\omega) = \frac{i}{\omega} \frac{1}{N_{s}} \left( q_{e}^{2} \sum_{k\sigma} \left( \frac{d^{2} \varepsilon_{k}}{dk_{x}^{2}} \right) \langle \widetilde{C}_{k\sigma}^{\dagger} \widetilde{C}_{k\sigma} \rangle - \widetilde{\chi}_{JJ}(\omega) \right),$$

$$= \frac{i}{\omega} \left( \mathcal{T} - \frac{1}{N_{s}} \widetilde{\chi}_{JJ}(\omega) \right)$$
(E.15)

with  $\omega \equiv \omega + i0^+$ . Let us note an important consequence of Eq. (E.13):

$$\operatorname{Re} \sigma(\vec{q}, \omega) = \frac{1}{\omega N_{s}} \operatorname{Im} \widetilde{\chi}_{JJ}(\vec{q}, \omega), \tag{E.16}$$

thus relating the dissipative part of conductivity with  $\operatorname{Im} \widetilde{\chi}_{IJ}(\vec{q},\omega)/\omega$ . In Eq. (E.16) we have suppressed an implicit prefactor  $\frac{1}{a_0}$ , which needs modification for quasi 2-dimensional system such as the cuprate materials analyzed in [15,21,22]. Here the theory proceeds by assuming that the unit cell is body centered tetragonal instead of cubic. Here  $a_0$  is replaced by  $c_0$ , the separation between two copper oxide layers in the simple case of single layer cuprates, so that  $c_0 \gg a_0$ . The different layers are assumed to be decoupled as far as electron hopping is concerned, while their polarizations add up. We then obtain an appropriate generalization of Eq. (E.16)

$$\operatorname{Re} \sigma(\vec{q}, \omega) = \frac{q_e^2}{c_0 h} \left( \frac{h}{q_e^2 \omega N_s} \operatorname{Im} \widetilde{\chi}_{JJ}(\vec{q}, \omega) \right), \tag{E.17}$$

where the object in parentheses is  $\mathcal{O}(1)$  and dimensionless. We note that Eq. (E.15) is almost identical to the standard formula for the optical conductivity  $\sigma(\omega)$  obtained from the Kubo formula for Hubbard model or t-J model type systems without the long ranged Coulomb interaction, e.g. see Eq. (A1-A5) in [45]. The only change is that the screened current susceptibility  $\widetilde{\chi}_{JJ}$  replaces the unscreened  $\chi_{JJ}$ . This object can be obtained from Eq. (37) in the limit of small  $\vec{q}$ . Physically the tilde means that the calculation of the current-current correlators must discard direct contributions from the Coulomb potential. The f-sumrule for the conductivity  $\int_{-\infty}^{\infty} \frac{d\omega}{\pi} \operatorname{Re} \sigma(\omega) = \mathcal{T}$  given in Eq. (23), follows by first writing the Kramers–Kronig relation

$$\operatorname{Im} \sigma(\omega) = \frac{1}{\pi} \int_{-\infty}^{\infty} d\nu \frac{\operatorname{Re} \sigma(\nu)}{\omega - \nu},$$
(E.18)

taking the limit  $\omega \gg 0$ , and finally comparing the expression with the coefficient of  $1/\omega$  in Eq. (E.15).

### Appendix F. Structure function frequency moments

The recent momentum dependent electron energy loss experiments (M-EELS) [9–11] probe charge response inferred from the inelastic momentum resolved scattering of electrons from the surface of the high  $T_c$  superconductor Bi2212  $Bi_2Sr_2CaCu_2O_{8+x}$ . Making various simplifying assumptions that are argued for in the important work of Mills [8], the experiment gives a readout of the structure function

$$S_{\rho\rho}(\vec{q},\omega) = \int_{-\infty}^{\infty} \frac{dt}{2\pi} e^{i\omega t} \langle \rho_{\vec{q}}(t) \rho_{-\vec{q}}(0) \rangle = \frac{1}{\pi} \frac{\chi_{\rho\rho}^{"}(\vec{q},\omega)}{1 - e^{-\beta\omega}}, \tag{F.1}$$

over a substantial portion of the  $\vec{q}$ ,  $\omega$  region with remarkably high precision. The energy resolution  $\Delta\omega\sim 2$ meV. Here  $\vec{q}$  is taken to be 2-dimensional. These works present direct information about  $\chi_{\rho\rho}$ , in fact using the odd-ness of  $\chi''_{\rho\rho}$  we can extract this object by combining energy loss and energy gain data:

$$\chi_{\rho\rho}^{"}(\vec{q},\omega) = \pi \left( S_{\rho\rho}(\vec{q},\omega) - S_{\rho\rho}(\vec{q},-\omega) \right) \tag{F.2}$$

The work of [9–11] presents data for the  $\chi''_{\rho\rho}(\omega)$  as well as the inferred screened susceptibility  $\widetilde{\chi}_{\rho\rho}$ .

### F.1. High frequency moments: reducible susceptibility

Using the familiar analyticity of  $\chi_{\rho\rho}(\vec{q},\omega)$  in the upper half of the complex  $\omega$  plane, we can write a spectral representation

$$\chi_{\rho\rho}(\vec{q},\omega) = -\frac{1}{\pi} \int_{-\infty}^{\infty} d\nu \, \frac{\chi_{\rho\rho}''(\vec{q},\nu)}{\omega - \nu + i0^{+}}.\tag{F.3}$$

We note that  $\chi''_{\rho\rho}(\vec{q}, \nu)$  is odd in  $\omega$  and hence as  $\omega \gg 0$  we get a moment expansion with even terms [46]

$$\lim_{\omega \gg 0} \chi_{\rho\rho}(\vec{q}, \omega) = -q_e^2 N_s \left( \frac{\omega^{(1)}(\vec{q})}{\omega^2} + \frac{\omega^{(3)}(\vec{q})}{\omega^4} + \cdots \right), \tag{F.4}$$

where the frequency moments  $\omega^{(2j+1)}(\vec{q})$  are given by

$$\omega^{(2j+1)}(\vec{q}) = \frac{1}{q_e^2 N_s} \int_{-\infty}^{\infty} \frac{d\omega}{\pi} \omega^{2j+1} \chi_{\rho\rho}^{"}(\vec{q},\omega), \tag{F.5}$$

or upon using Eq. (F.2)

$$\omega^{(2j+1)}(\vec{q}) = \frac{2}{q_e^2 N_s} \int_{-\infty}^{\infty} d\omega \omega^{2j+1} S(\vec{q}, \omega). \tag{F.6}$$

### F.2. High frequency moments: irreducible susceptibility

In the presence of long-ranged Coulomb interactions it is necessary [5] to distinguish between reducible susceptibility (or polarization)  $\chi_{\rho\rho}$  and the irreducible susceptibility (or polarization)  $\widetilde{\chi}_{\rho\rho}$ . The irreducible susceptibility  $\widetilde{\chi}_{\rho\rho}$  can be shown to satisfy a spectral representation

$$\widetilde{\chi}_{\rho\rho}(\vec{q},\omega) = -\frac{1}{\pi} \int_{-\infty}^{\infty} d\nu \, \frac{\widetilde{\chi}_{\rho\rho}''(\vec{q},\nu)}{\omega - \nu + i0^{+}}.$$
(F.7)

This is completely analogous to Eq. (F.3), and using a moment expansion analogous to Eq. (F.4) we get

$$\lim_{\omega \gg 0} \widetilde{\chi}_{\rho\rho}(\vec{q},\omega) = -q_e^2 N_s \left( \frac{\widetilde{\omega}^{(1)}(\vec{q})}{\omega^2} + \frac{\widetilde{\omega}^{(3)}(\vec{q})}{\omega^4} + \cdots \right), \tag{F.8}$$

In order to determine the moments  $\widetilde{\omega}^{(2l+1)}(\vec{q})$ , we recast Eq. (32) in the form

$$\widetilde{\chi}_{\rho\rho}(\vec{q},\omega) = \frac{\chi_{\rho\rho}(\vec{q},\omega)}{1 - \frac{V(\vec{q})}{N_c}\chi_{\rho\rho}(\vec{q},\omega)}.$$
(F.9)

We next plug into this expression the high frequency expansion Eq. (F.4) giving an infinite series in  $\frac{1}{\omega^2}$ . Comparing with Eq. (F.8), the moments  $\widetilde{\omega}^{(2j+1)}(\vec{q})$  can be determined in terms of  $\omega^{(2j+1)}(\vec{q})$ . For our purpose we only need the first moment:

$$\widetilde{\omega}^{(1)}(\vec{q}) = \omega^{(1)}(\vec{q}). \tag{F.10}$$

We make extensive use of the first moment  $\omega^{(1)}(\vec{q})$  below, let us note that it is in frequency units and provides a very important scale in the problem. We now relate this frequency to  $\kappa(\vec{q})$ . From Eq. (33) we note that

$$\lim_{\omega \gg 0} \varepsilon(\vec{q}, \omega) \to 1 - V(\vec{q}) N_{s} \left( \frac{\widetilde{\omega}^{(1)}(\vec{q})}{\omega^{2}} + \frac{\widetilde{\omega}^{(3)}(\vec{q})}{\omega^{4}} + \cdots \right). \tag{F.11}$$

Comparing the leading term with the expression in Eqs. (E.6), (E.7), we get

$$\widetilde{\omega}^{(1)}(\vec{q}) = \frac{a_0 \hbar}{q_a^2} \kappa(\vec{q}),\tag{F.12}$$

where we temporarily reintroduced the lattice constant  $a_0$  and  $\hbar$  to emphasize that  $\widetilde{\omega}^{(1)}$  is in frequency units, while  $\kappa$  is the square of a frequency [31].

Using Eq. (E.7), the first moment also determines the plasmon energy as  $\omega_p(\vec{q}) = \sqrt{\frac{N_s}{q_e^2}}V(\vec{q})\kappa(\vec{q})$ . Proceeding further we can express  $\kappa(\vec{q})$  in 2-d explicitly in terms of  $\vec{q}$ , the band hopping parameters and the averages over the momentum distribution function  $\langle \widetilde{C}_k^{\dagger} \widetilde{C}_k \rangle$  of the type  $\langle \cos k_x \rangle_{ave} \equiv \frac{1}{N_s} \sum_k \cos k_x \langle \widetilde{C}_k^{\dagger} \widetilde{C}_k \rangle$ . Using Eq. (20) and the band dispersion parameters t, t' representing the nearest and next nearest neighbor hops on the square lattice:

$$\varepsilon_k = -2t(\cos k_x + \cos k_y) - 4t'\cos k_x \cos k_y. \tag{F.13}$$

We find

$$\widetilde{\omega}^{(1)}(\vec{q}) = 8t \langle \cos k_x \rangle_{ave} (2 - \cos q_x - \cos q_y) + 16t' \langle \cos k_x \cos k_y \rangle_{ave} (1 - \cos q_x \cos q_y). \tag{F.14}$$

For small  $\vec{q}$  we find

$$\lim_{\vec{q}\to 0} \widetilde{\omega}^{(1)}(\vec{q}) \to |\vec{q}|^2 \frac{\mathcal{T}}{q_e^2},\tag{F.15}$$

where we utilized Eq. (21), and

$$\mathcal{T} = q_e^2 \left( 4t \langle \cos k_{\rm x} \rangle_{ave} + 8t' \langle \cos k_{\rm x} \cos k_{\rm y} \rangle_{ave} \right) \tag{F.16}$$

We see from Eq. (23) that  $\mathcal{T}$  determines the total weight of the optical conductivity. The relevant averages of the cosines are tabulated in Table 1, where we see the enormous reduction from uncorrelated values brought about by the strong correlations.

For completeness we note that our notation for the reducible  $\chi_{\rho\rho}$  and irreducible  $\widetilde{\chi}_{\rho\rho}$  polarizations can be mapped into that used in [9–11] by setting

$$\chi_{\rho\rho} \to -\chi$$
 $\widetilde{\chi}_{\rho\rho} \to -\Pi$ 
 $\varepsilon \to \varepsilon/\varepsilon_{\infty}$ . (F.17)

#### References

- [1] T.M. Rice, W.F. Brinkman, in: R.E. Mills, E. Ascher, R.H. Jaffee (Eds.), Critical Phenomena in Alloys, Magnets and Superconductors, McGraw-Hill, New York, 1971, p. 593.
- [2] W.F. Brinkman, T.M. Rice, Phys. Rev. B 2 (1970) 4302.
- [3] D. Vollhardt, Rev. Modern Phys. 56 (1984) 99 (esp. Sec. IV).
- [4] We denote by U and t the standard interaction and hopping parameters of the Hubbard model with  $N_s$  sites. Here the lattice constant is  $a_0$ , and we denote by  $q_e$  the electron charge, i.e.  $q_e = -|e|$ .
- [5] P. Nozières, Theory of Interacting Fermi Systems, W. A. Benjamin, New York, 1964.
- [6] F. Aryasetiawan, M. Imada, A. Georges, G. Kotliar, S. Biermann, A.I. Lichtenstein, Phys. Rev. B 70 (2004) 195104.
- [7] M. Casula, Ph. Werner, L. Vaugier, F. Aryasetiawan, T. Miyake, A.J. Millis, S. Biermann, Phys. Rev. Lett. 109 (2012) 126408.
- [8] D.L. Mills, Surf. Sci. 48 (1975) 59.
- [9] S. Vig, A. Kogar, M. Mitrano, A.A. Husain, L. Venema, M.S. Rak, V. Mishra, P.D. Johnson, G.D. Gu, E. Fradkin, M.R. Norman, P. Abbamonte, SciPost Phys. 3 (2017) 026.
- [10] M. Mitranoa, A.A. Husaina, S. Viga, A. Kogara, M.S. Rak, S.I. Rubeck, J. Schmalian, B. Uchoa, J. Schneeloch, R. Zhong, G.D. Gu, P. Abbamonte, Proc. Natl. Acad. Sci. USA 115 (2018) 5392.
- [11] A.A. Husain, M. Mitrano, M.S. Rak, S. Rubeck. B. Uchoa, K. March, C. Dwyer, J. Scheenloch, R. Zhang, G.D. Gu, P. Abbamonte, Phys. Rev. X 9 (2019) 041062.
- [12] C.M. Varma, Phys. Rev. B 96 (2017) 075122.
- [13] C.M. Varma, P.B. Littlewood, S. Schmitt-Rink, E. Abrahams, A.E. Ruckenstein, Phys. Rev. Lett. 63 (1989) 1999.
- [14] B.S. Shastry, Phys. Rev. Lett. 107 (2011) 056403; Ann. Physics 343 (2014) 164–199, http://physics.ucsc.edu/~sriram/papers/ECFL-Reprint-Collection.pdf.
- [15] P. Mai, B.S. Shastry, Phys. Rev. B 98 (2018) 205106.
- [16] F. Stern, Phys. Rev. Lett. 18 (1967) 546.
- [17] S. Das Sarma, S. Adam, E.H. Hwang, Enrico Rossi, Rev. Modern Phys. 83 (2011) 407.
- [18] E.H. Hwang, S. Das Sarma, Phys. Rev. B 75 (2007) 205418.
- [19] H.L. Störmer, R. Dingle, A.C. Gossard, W. Wiegmann, M.D. Sturge, Solid State Commun. 29 (1979) 705.
- [20] M. Arciniaga, P. Mai, B.S. Shastry, Phys. Rev. B 101 (2020) 245149.
- [21] B.S. Shastry, P. Mai, New J. Phys. 20 (2018) 013027.
- [22] B.S. Shastry, P. Mai, Phys. Rev. B 101 (2020) 115121.
- [23] Peizhi. Mai, B. Sriram Shastry, Phys. Rev. B. 98 (2018) 115101.
- [24] M.M. Qazilbash, A. Koitzsch, B.S. Dennis, A. Gozar, H. Balci, C.A. Kendziora, R.L. Greene, G. Blumberg, Phys. Rev. B 72 (2005) 214510; A. Koitzsch, G. Blumberg, A. Gozar, B.S. Dennis, P. Fournier, R.L. Greene, Phys. Rev. B 67 (2003) 184522.
- [25] S. Sugai, J. Nohara, R. Shiozaki, T. Muroi, Y. Takayanagi, N. Hayamizu, K. Takenaka, K. Okazaki, J. Phys.: Condens. Matter 25 (2013) 415701.
- [26] J.M. Luttinger, Phys. Rev. 121 (1960) 942.
- [27] A.K. Rajagopal, Nuclear Phys. 57 (1964) 435;A.K. Rajagopal, H. Brooks, N. Ranganathan, Nuovo Cimento Suppl. 5 (1967) 807.

Annals of Physics 442 (2022) 168924

[28] For this purpose it may be more useful to rewrite Eq. (86) in the form

$$\varOmega_p^2(\vec{q}) = \frac{\int_{-\infty}^{\infty} d\omega \, \omega \, \mathrm{Im} \, \widetilde{\chi}_{\rho\rho}(\vec{q}, \, \omega)}{\int_{-\infty}^{\infty} d\omega \, \frac{1}{\omega} \, \mathrm{Im} \, \widetilde{\chi}_{\rho\rho}(\vec{q}, \, \omega)}.$$

For the purpose of estimation, one may perform both integrations over the finite range of available frequencies. The estimate can be quite reasonable if the range is not too small...

- [29] A.B. Harris, R.V. Lange, Phys. Rev. 157 (1967) 295;
  - K.A. Chao, J. Spalek, A.M. Oles, J. Phys. C 10 (1977) L271.
- [30] B.S. Shastry, Rep. Progr. Phys. 72 (2009) 016501 Eq. (6) and Eq. (64).
- [31] A comment on the dimensions of these variables may be useful. The variables  $\kappa(\vec{q})$  and  $\tau$  have dimensions of frequency squared. This feature is submerged in the notation since we have set the lattice constant  $a_0 \to 1$  and also set  $\hbar \to 1$ . To restore the dimensions we should read Eq. (20) as

$$\kappa(\vec{q}) = \frac{2q_e^2}{a_0\hbar^2 N_s} \sum_{k\sigma} \left( \varepsilon_{\vec{k}+\vec{q}} - \varepsilon_{\vec{k}} \right) \langle \widetilde{C}_{\vec{k}\sigma}^{\dagger} \widetilde{C}_{\vec{k}\sigma} \rangle.$$

and Eq. (22) as

$$\mathcal{T} = \frac{q_e^2}{a_0 N_5 \hbar^2} \sum_{k\sigma} \left( \frac{d^2 \varepsilon_{\tilde{k}}}{d (k_x a_0)^2} \right) \langle \widetilde{C}_{k\sigma}^{\dagger} \widetilde{C}_{k\sigma} \rangle.$$
 [32] B.S. Shastry, Phys. Rev. B 81 (2010) 045121.

- [33] Y. Nambu, Phys. Rev. 117 (1960) 648.
- [34] J. Hubbard, Proc. Phys. Soc. Lond. Ser. A 68 (1955) 976; K.S. Singwi, M.P. Tosi, R.H. Land, A. Sjolander, Phys. Rev. 176 (1968) 589; A. Holas, S. Rahman, Phys. Rev. B 35 (1987) 2720.
- [35] B.S. Shastry, Phys. Rev. B 84 (2011) 165112, arXiv:1104.2633; Phys. Rev. B 86 (2012) 079911(E).
- [36] H. Mori, Progr. Theoret. Phys. 33 (1965) 423, 34 (1965) 399.
- [37] M. Dupuis, Progr. Theoret. Phys. 37 (1967) 502.
- [38] A.A. Abrikosov, L. Gor'kov, I. Dzyaloshinski, Methods of Quantum Field Theory in Statistical Physics, Prentice-Hall, Englewood Cliffs, NJ, 1963.
- [39] A.L. Fetter, J.D. Walecka, Quantum Theory of Many-Particle Systems, McGraw-Hill, New York, 1971.
- [40] S. Sugai, Y. Takayanagi, N. Hayamizu, T. Muroi, J. Nohara, R. Shiozaki, K. Okazaki, K. Takenaka, Physica C 470 (2010) S97.
- [41] This is also true theoretically, as seen in Fig. 15. (We checked the continuity in  $\vec{q}$  by independent calculations of the two sets of variables using the current vertex defined by Eq. (2) of [23].
- [42] D.N. Basov, T. Timusk, Rev. Modern Phys. 77 (2005) 721; J. Orenstein, G.A. Thomas, A.J. Millis, S.L. Cooper, D.H. Rapkine, T. Timusk, L.F. Schneemeyer, J.V. Waszczak, Phys. Rev. B 42 (1990) 6342; D. van der Marel, F. Carbone, A.B. Kuzmenka, F. Giannini, Ann. Physics 321 (2006) 1716.
- [43] J. Town, et al., Comput. Sci. Eng. 16 (5) (2014) 62-74, http://dx.doi.org/10.1109/MCSE.2014.80.
- [44] L.P. Kadanoff, G. Baym, Quantum Statistical Mechanics: Green's Function Methods in Equilibrium and Nonequilibrium Problems, Benjamin, NY, 1962.
- [45] B.S. Shastry, Phys. Rev. B 73 (2006) 085117.
- [46] K.N. Pathak, P. Vashishta, Phys. Rev. B 7 (1973) 3649.